

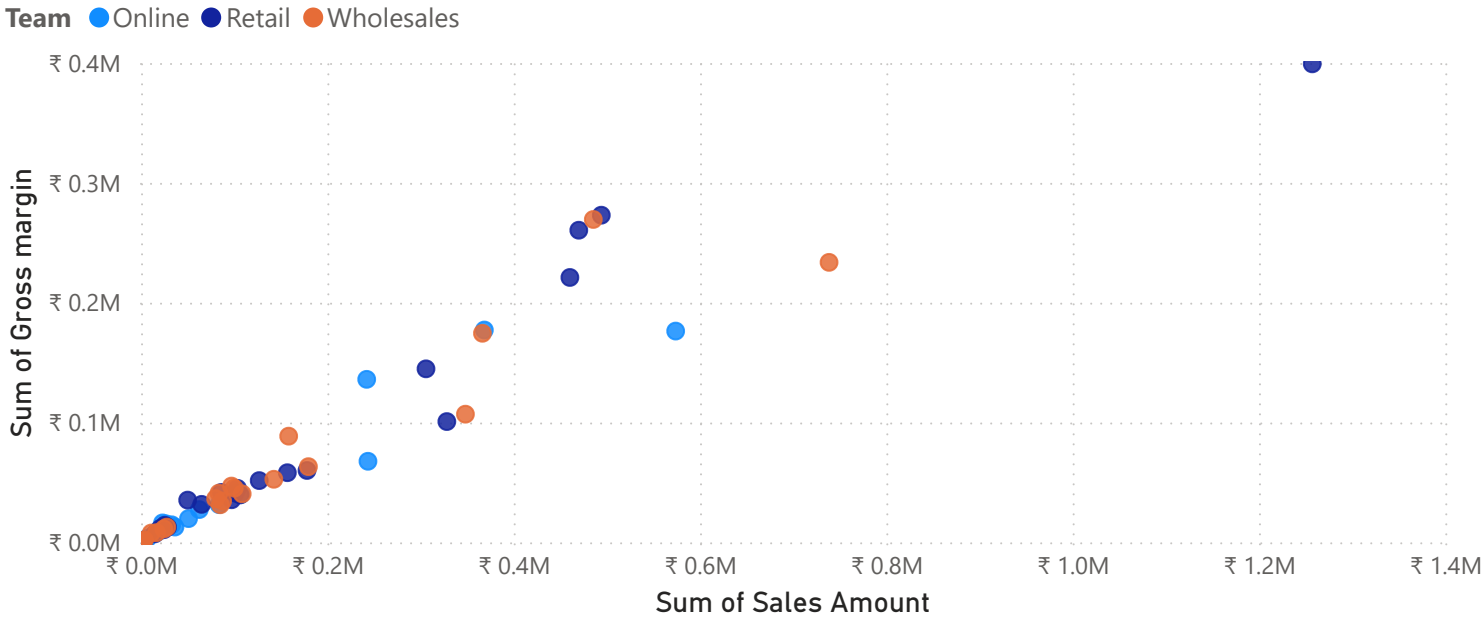
# Winfex Store Limited – Sales Data Analysis



All

All

Sales Amount and Gross margin

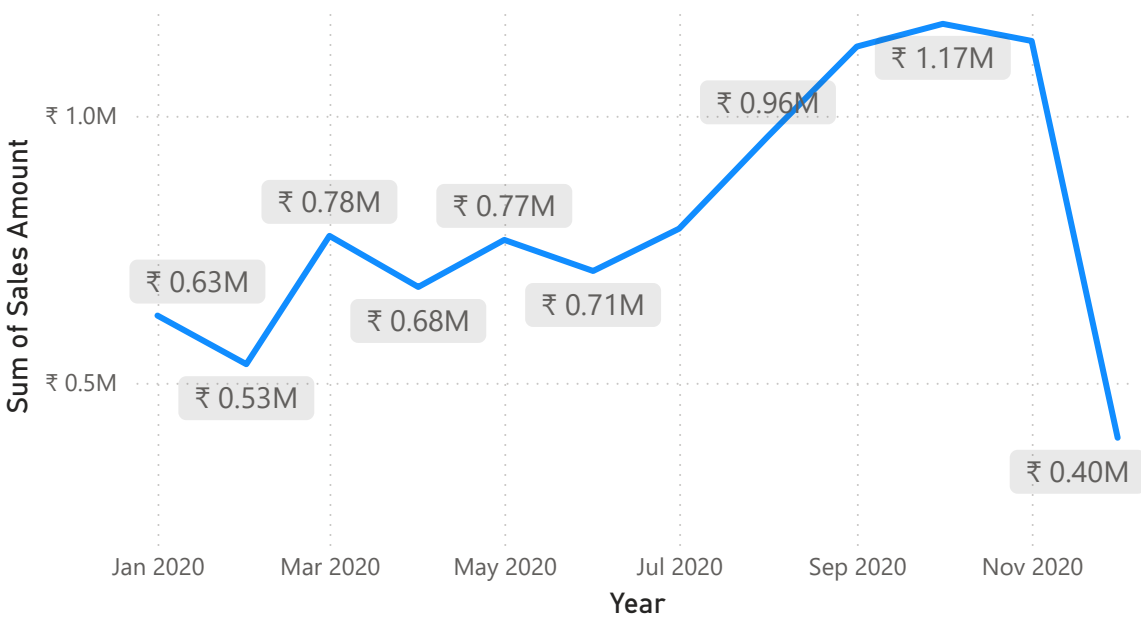


**TOTAL SALES**  
₹ 9.68M



**TOTAL COST**  
₹ 5,662.68K

Sales throught year



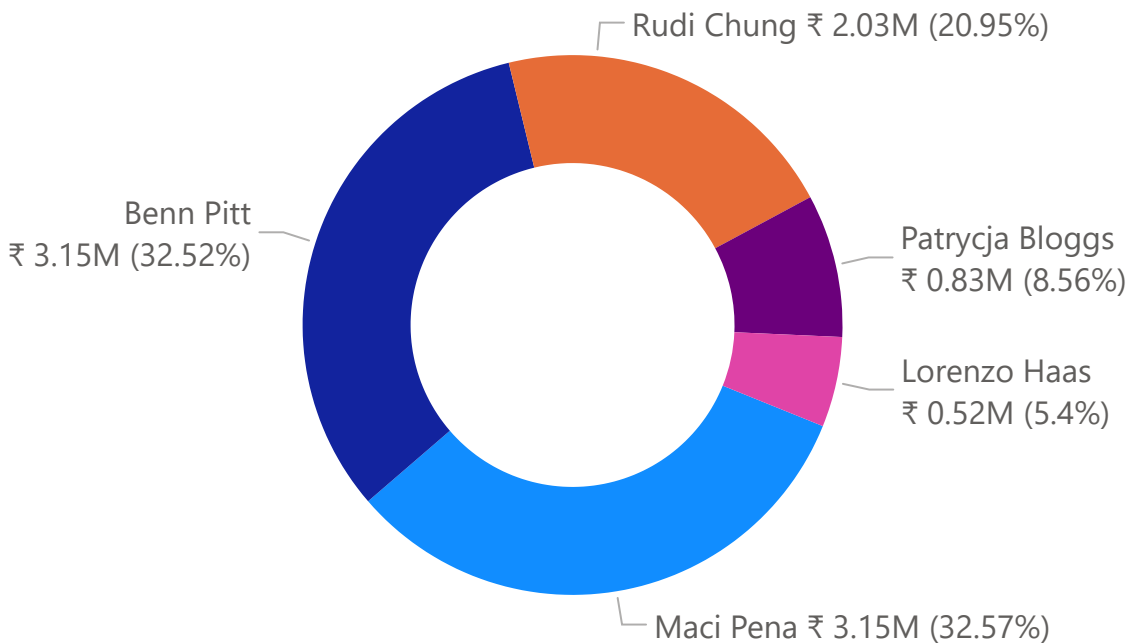
Suuplier	Sales Amount	Gross Margin %	Net profit
<div>+ Two Brothers Mill</div>	₹ 51,24,315.74	42.51	16,63,558.28
<div>+ King Coffee</div>	₹ 8,57,315.68	43.06	3,18,364.69
<div>+ Saint Rose Food</div>	₹ 23,44,964.15	45.04	8,92,586.42
<div>+ Sweets Wholesale</div>	₹ 4,76,383.56	48.37	1,97,991.99
<div>+ Kappa Drinks</div>	₹ 8,78,547.8	54.39	4,31,933.15



**NET PROFIT**  
3.50M

**AVERAGE DELIVERY TIME**  
18

Sales Amount by Supervisor



Canned Sw...

Coffee Pods

Crumbs

Energy Dri...

Flours

Ground Cof...

Horticulture

Imported ...

Oils

Olive Oils

Popcorn

