

淳熙教育：

# 美国面签预约指导



# 面签预约流程

---



注：大家在网上填表时，可以根据此指导，一步一步完成预约。指导里包括了填表过程中常见问题的解答，供大家参考。根据个人情况，更具体的问题请随时咨询我们。

## 预约准备

---

- **去照相馆拍摄的2英寸x2英寸（51厘米x51厘米）照片。** 并保存电子档。

有关照片格式的说明，参见网页：

[http://www.ustraveldocs.com/cn\\_zh/cn-niv-photoinfo.asp](http://www.ustraveldocs.com/cn_zh/cn-niv-photoinfo.asp)

- **填表必备材料：** 护照， i-20
- **缴费必备：**
  - ✓ 可支付美金的信用卡一张 — 用来支付SEVIS费
  - ✓ 可以网上消费的银联人民币借记卡一张 -- 用来支付签证费
- **电脑+打印机**（推荐，也可以选择让表格发送到邮件，稍后再打印）



# 第一步：在线填写DS160表格

推荐大家手持手机，随时拍下关键的相关**对应号码**。最好能在可以随时打印的电脑里填写表格，因为会表格填写完毕之后，会有**3份关键表单需要打印**，作为面签必备材料。



# 在线填写DS160表格

- 进入网址: <https://ceac.state.gov/genniv/default.aspx>
- 选择你的面签地点并测试你的照片是否可用。(面签地点在最后确认提交DS160时还可以修改)
- 如果是新开始的申请, 选择: "Start an Application"
- 如果需要重新回到你之前的申请, 选择: "Retrieve An Application".

注: 请记住左上角你的Application ID, 以及你的Security Question Answer ,用来回到你之前的申请表。(推荐大家拍照记录)

Online Nonimmigrant Visa Application (DS-160)

Apply For a Nonimmigrant Visa [FAQs](#)

Tooltip Language: 中文(简体) [\[View Tool Tip Help\]](#)  
本申请表的内容大多都已经翻译成中文。如欲阅读译文, 请把鼠标放在您需要翻译的任何句子上。

Welcome! [Get Started](#)

On this website, you can apply for a U.S. nonimmigrant visa. Filling out the application on our site is the first step in the process. After you submit your application, you can move on to the next steps, such as signing up for an interview.

**Important: Before You Start**

1. [Learn about Types of Visas](#)
2. [List of Documents and Information you will need](#)
3. [Browser Requirements](#)
4. [How to complete the application](#)

Other people can assist you with your visa application. Note that under U.S. law (22 C.F.R. 41.103) you must electronically sign and submit your own application unless you qualify for an exemption. Even if someone else helped you complete the application, you (the applicant) must click the "Sign Application" button, or your application may not be accepted.

Select a location where you will be applying for this visa  
 CHINA, GUANGZHOU

 This visa application will ask you to upload a digital photo of yourself.  
[Test Photo](#) | [Photo Standard Guide](#)

Select a location and make sure you have the documents and information you will need.  
**START AN APPLICATION**

Select a location then select an application that you previously saved on your computer.  
**UPLOAD AN APPLICATION**

You will be asked for your application ID and answer a security question.  
**RETRIEVE AN APPLICATION**

## Application Information

Please record your Application ID in a safe and secure place.

If there are technical issues with the system, or you want to complete your application some other time, you can save your work and later, start where you left off. In order to access your application later, however, you will need: (1) your Application ID, and (2) the answer to the security question that you will choose on this page.


 Your Application ID is: **AA004W0EO0**  
Date: **01-APR-2015**  
[Print Application ID](#)

To choose a security question, pick the one you like the best from the dropdown list, type your answer to that question in the box below, and click "Continue." Remember: In order to access your application later, you will need to know the answer **exactly as you wrote it on this page**.

You can also use your Application ID and security question to retrieve your Confirmation Page after you have submitted your application, or to use your previously provided application information to complete a new application at a later date.

If you do not plan to complete your application within the next 30 days, download your application to your computer by clicking the "Save" button at the bottom of the last completed page. Follow the instructions. When you are ready to complete your application, select "Upload an Application". NOTE: Only download your application to a computer that cannot be accessed by anyone who does not have your permission to see or record your personal data. If you download your application a shared or public computer, such as a computer in a cyber café or library, your personal information may be able to be accessed by other users.

Note: Electronically submitting your DS-160 online application is the FIRST STEP in the visa application process. The next step is to review the internet page of the [embassy or consulate](#) where you plan to apply for your visa. Most visa applicants will need to schedule a visa interview, though some applicants may qualify for visa renewal. The [embassy or consulate](#) information may include specific local instructions about scheduling interviews, submitting your visa application, and other frequently asked questions.

Security Question   
WHAT IS THE GIVEN NAME OF YOUR MOTHER'S MOTHER?  
Answer

# 在线填写DS160表格

U.S. DEPARTMENT of STATE  
CONSULAR ELECTRONIC APPLICATION CENTER

Contact Us | Help | Exit

Select Tooltip Language  
中文(简体) (CHINESE-SIMPL)

COMPLETE PHOTO REVIEW SIGN

Online Nonimmigrant Visa Application (DS-160) Application ID AA004W0EO0

Personal Information 2

Country/Region of Origin (Nationality)  
CHINA

Q: Do you hold or have you held any nationality other than the one indicated above on nationality?  
A: ☐ Yes ☒ No

National Identification Number  
43040719890918XXXX ☐ Does Not Apply

U.S. Social Security Number  
 -  -  ☒ Does Not Apply

U.S. Taxpayer ID Number  
 ☒ Does Not Apply

Help: Identification Numbers  
Your National ID Number is a unique number that your government provides. The U.S. Government provides unique numbers to those who seek employment (Social Security Number) or pay taxes (Taxpayer ID).

Back: Personal 1 Save Next: Address and Phone

- DS160表格填写的内容如图左侧内容栏所示
- 右上角可以选择语言，如果选择“简体中文”那么在填表时，将鼠标放在相关英文上，会出现对应的中文翻译
- 表格的右边有“**Help**”选项，是官方出具的一些可能会让人产生疑惑的信息的解释和要求，大家在填表时遇到问题，可以首先看右边的“**Help**”栏里是否给出了指导。
- 填写时，点击“**Next**”后，系统会自动保存填写内容；但如果填表中途退出，请点击“**Save**”保存后再退出。

# 在线填写DS160表格

✓ Address and Phone

✓ Passport

✓ Travel

✓ Travel Companions

✓ Previous U.S. Travel

✓ U.S. Contact

✓ Family

✓ Work / Education / Training

✓ Security and Background

✓ Student/Exchange Visa

Help: Navigation Buttons

Click on the buttons above to access previously entered data.

Surnames

LIU

(e.g., FERNANDEZ GARCIA)

Given Names

XIAOJING

(e.g., JUAN MIGUEL)

Full Name in Native Alphabet

刘晶晶

☐ Does Not Apply/Technology Not Available

Q: Have you ever used other names (i.e., maiden, religious, professional, alias, etc.)?

A: ☐ Yes ☒ No

Q: Do you have a telecode that represents your name?

A: ☒ Yes ☐ No

Provide the following information:

Telecode Surnames

0491

Telecode Given Names

2556 2533

Help: Surnames

Enter all surnames as listed in your passport. If only one name is listed in your passport, enter that Surname.

Help: Given Names

If your passport does not include a given name, please enter 'FNU' in Given Names.

Help: Other Names

Other names used include your maiden name, religious name, professional name, or any other names which you are known by or have been known by in the past.

Help: Telecode

Telecodes are 4 digit code numbers that represent characters in some non-Roman alphabet names.

Telecode 是每一个汉字对应4位数字，查找地址如下：

<http://apps.chasedream.com/chinese-commercial-code/>



# 在线填写DS160表格

✓ Getting Started

✓ Personal

✓ Address and Phone

✓ Passport

✓ Travel

✓ Travel Companions

✓ Previous U.S. Travel

✓ U.S. Contact

✓ Family

✓ Work / Education / Training

✓ Security and Background

✓ Student/Exchange Visa

## Passport Information

Passport/Travel Document Type ⓘ  
REGULAR

Passport/Travel Document Number

Passport Book Number  
 ☐ Does Not Apply

Country/Authority that Issued Passport/Travel Document  
CHINA

Where was the Passport/Travel Document Issued?

City

State/Province \*If shown on passport

Country/Region

**Help:** Passport/Travel Document Number

Enter the information on the travel document you will be using when traveling to the U.S. Your travel document should be a valid, unexpired passport or other valid, unexpired documentation that is sufficient to establish your identity and nationality.

**Help:** Passport Book Number

The Passport Book Number is commonly called the inventory control number. You may or may not have a Passport Book Number on your passport. The location of the Passport Book Number on your passport may vary depending on the country that issued your passport. Please contact your passport issuing authority if you are unable to determine whether or not your passport contains a Passport Book Number.

**Help:** Navigation Buttons

Click on the buttons above to access previously entered data.

如上图，填写护照信息的所有信息都可以在你的护照照片页上找到。



# 在线填写DS160表格

Online Nonimmigrant Visa Application (DS-160)

Application ID **AA004WNX9U**

Travel Companions Information

NOTE: Provide the following travel companion information.

Persons traveling with you


Q: Are there other persons traveling with you?

A: ☐ Yes ☒ No

Help: Traveling with Others

You should answer Yes to this question if you are traveling with family, as part of an organized tour, or as part of a performing group or athletic team. You do not need to list individuals who are traveling with you for the purposes of employment with the same employer.

◀ Back: Travel

 Save

Next: Previous U.S. Travel ▶

Help: Navigation Buttons

这里的*Companions* 信息是想知道你们是否和家人或者一个团体一起赴美。因此，这里一般选择“**No**”。

# 在线填写DS160表格

Online Nonimmigrant Visa Application (DS-160)Application ID **AA004WNX9U**

✓ Getting Started

✓ Personal

✓ Address and Phone

✓ Passport

✓ Travel

✓ Travel Companions

✓ Previous U.S. Travel

✓ U.S. Contact

✓ Family

✓ Work / Education / Training

✓ Security and Background

✓ Student/Exchange Visa

■ Additional Contact

SEVIS

Additional Point of Contact Information

NOTE: You have indicated that you will be studying in some capacity while in the United States. List at least two contacts in your country of residence who can verify the information that you have provided on this application. Do not list immediate family members or other relatives. Postal office box numbers are unacceptable.

Surnames

LIU

Given Names

YU

Street Address (Line 1)

14TH SHUNGENG

Street Address (Line 2) *\*Optional*

City

SHANGHAI

State/Province

SHANDONG

☐ Does Not Apply

这里需要填写除了直系亲属以外的联系人，如朋友，同学等都可以。

# 在线填写DS160表格

✓ Getting Started

✓ Personal

✓ Address and Phone

✓ Passport

✓ Travel

✓ Travel Companions

✓ Previous U.S. Travel

✓ U.S. Contact

✓ Family

✓ Work / Education / Training

✓ Security and Background

✓ Student/Exchange Visa

Additional Contact

SEVIS

## SEVIS Information

NOTE: You have indicated that the purpose of your trip to the U.S. is to be a student or exchange visitor. Provide the following information regarding the institution at which you intend to study.

SEVIS ID

N001

(e.g., N0123456789)

Provide additional information below:

Name of School

UNIVERSITY OF SOUTHERN CALIFORNIA

Course of Study

FINANCIAL MATHEMATICS

Street Address (Line 1)

OFFICE OF INTERNATIONAL SERVICES

Street Address (Line 2) \*Optional

300 STUDENT UNION

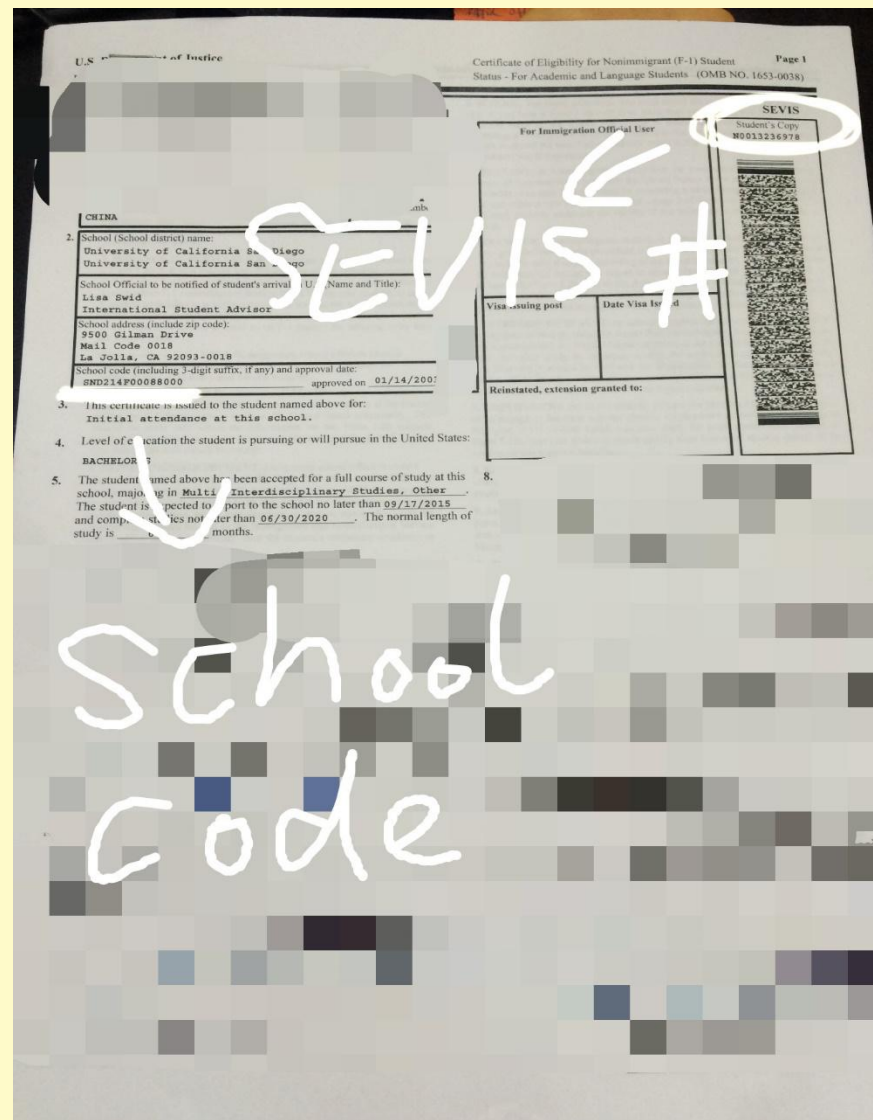
City

LOS ANGELES

Help: Course Study


For high school course of study please indicate "Academic" or "Vocational." For all other educational levels please indicate your major or concentration.

如图，SEVIS #，School Code（SEVIS缴费时需要填写），学校地址等 都可以在I-20首页找到。



# 在线填写DS160表格


201506 Nonimmigrant Visa - Confirmation Page

 U.S. DEPARTMENT of STATE  
CONSULAR ELECTRONIC APPLICATION CENTER

Online Nonimmigrant Visa Application (DS-160)

Confirmation

This confirms the submission of the Nonimmigrant visa application for:

  
THIS IS NOT A VISA

Location Selected:  
BEJ  
U.S. Embassy Beijing  
No 55 An Jia Lou Road  
Chaoyang, Beijing 100600

Version 01.02.01

Note: Electronically submitting your DS-160 online application is the FIRST STEP in the visa application process. The next step is to review the internet page of the embassy or consulate where you plan to apply for your visa. Most visa applicants will need to schedule a visa interview, though some applicants may qualify for visa renewal. The embassy or consulate information may include specific local instructions about scheduling interviews, submitting your visa application, and other frequently asked questions.

YOU MUST BRING the confirmation page and the following document(s) with you at all steps during the application process:  
Passport; I-20A or B/or I-20MN; Proof of SEVIS registration and fee payment

You may also provide any additional documents you feel will support your case.

  
A A 0 0 4 Y H 0 Z A

[http://ceac.state.gov/Genniv/General/ESignComplete\\_Done.aspx?mode=Done](http://ceac.state.gov/Genniv/General/ESignComplete_Done.aspx?mode=Done)

1/2

- DS160填写完毕提交后，需要打印DS160Confirmation。是面签时的必备文件。
- 如果不能立刻打印，请选择“**Email Confirmation**”，系统会自动给你发邮件，稍后去邮件里找到并打印即可。
- 请注意右上角**AA**开头的**10**位对应号，预约签证时需要用上。（建议手机拍照记录）





## 第二步：预约面谈时间

# 预约面谈时间

- 预约面谈需要去到以下网址：

<https://cgifederal.secure.force.com/?language=Chinese%20%28Simplified%29&country=China>

## 申请美国签证

### 使用条款及细则 (Terms & Conditions)

- 在本网站所支付的所有费用均不予退还。请确保您已付款，并获得了收据号码。
- 签证不能保证进入美国。
- 签证允许外国公民进入美国口岸并提出入境申请。
- 只有美国国土安全部和美国海关与边境保护局(CBP)官员可以决定签证持有人能否入境。
- 您不能使用过期签证进入美国。当您进入美国时签证必须是有效的。

### Registered Users

① 申请人必须在线注册并创建个人档案，才能预约签证面谈或选择护照送达地址。如果您已经注册或者创建了档案，请不要重复创建。您可以登陆原有帐户更新您的档案。如果您忘记了密码，可点击以下链接找回密码 **忘记了密码?** 如果您是新用户，请点击 **新用户?** 创建个人资料。

电子邮件

密码

请输入下框中显示的单词。如果并无方框出现，请直接点击“提交”。



输入文字:



**登录**

[忘记了密码?](#) | [新用户?](#)

进去之后，如果第一次办理个人签证（之前旅游等办理过团体签证的不算），需要注册一个账号。该账号在你以后的签证时也有效，可以一直使用。

# 预约面谈时间

申请美国签证

in China

语言: Chinese (Simplified)

返回主页

登录身份 oliver.zhu@outlook.com (59626445)

新的签证申请 / 安排面谈时间

申请团组面谈

提供反馈

更新个人资料

退出/登出

我的控制面板

通过“我的控制面板”，申请人可以全程跟踪签证申请进度。

请选择一项。

签证信息

缴费

家庭详细信息

成员: 0

目前尚未安排预约。

文件送达信息:

- 注册成功之后，进入此界面。
- 选择“新的签证申请/安排面谈时间”。再按照步骤填写相关信息。
- DS160 Confirmation # 为 填写完DS160后可打印的确认页右上角AA开头的10位编码。

# 预约面谈时间

| 签证类型  | 使馆/领事馆       | 签证申请归类         | 签证类别 |
|-------|--------------|----------------|------|
| 非移民签证 | BEIJING (北京) | BEIJINGStud... | F-1  |

## 指定护照/文件送达地址

**i** 所有返还的护照/文件将会被送至以下您所选择的地址或填写的地址。

如果使用付费服务——运送到家，您必须提供中国大陆的家庭/办公室地址（必须使用中文，不得包含英文）和一个中国大陆的个人联系电话。

请注意邮寄地址的填写（必须使用中文，不得包含英文）顺序为：省-市-街道-幢-室。

**此服务不包括中国大陆以外的地区（例如港澳地区），如果申请人的邮寄地址是中国大陆以外，将导致护照无法送达。** 如果您决定选择运送到家（付费运送服务），请务必提供一个有效的地址以便快递员能够将文件和护照送到。

当快递员将护照送到您家或办公室时，必须有人收取。24元/本或34元/本的邮寄费用需在收取护照时支付。

请注意，无论您是在EMS办公室领取护照或是从快递员处收取护照，您必须出示由政府颁发的带有照片的有效身份证件原件。如果您的护照是由他人代领（即使是家庭成员），代领人必须提供额外的文件。查看所需文件，请访问

<http://www.ustraveldocs.com/cn/cn-niv-passporttrack.asp>

快递员只说中文。

- ☒ 中信取件
- ☐ 寄递到家

选择文件送达方式时，推荐使用中信取件，因为免费，并且确保快件不会因为无人在家等情况无法接收。



# 预约面谈时间

- 选定签证寄送方式后，在预约面谈时间前，需要**缴费**。记住右上**12位的“CGI reference #”**，缴费时需要填写。（**建议大家拍照保存**）
- 选择“**点击此处使用借记卡在网上支付**”后，将会跳到中信银行的官网（建议选择在新的标签页打开此页面）。
- 请根据接下来的缴费指导完成缴费。
- 缴费完成后回到此页面**，可以刷新后再点击继续，系统可以**自动收到缴费成功的信息**，带你进入下一步 — 选择面谈时间（如右上图）。

新的签证申请 / 安排面谈时间

申请团组面谈

提供反馈

更新个人资料

退出/登出

第一个可选的预约为 Thursday May 7, 2015.

MRV Fee Payment

Print

CGI REFERENCE NUMBER : 730159626445

VISA TIER: 1

US DOLLAR AMOUNT: 160

CURRENT RMB AMOUNT: 1008.00

点击此处使用借记卡在网上支付

您只能使用由中国本地的银行发行的借记卡在网上支付签证费(我们不支持信用卡或在中国境外发行的借记卡)。如果您没有一个中国本地的借记卡，请选择其他的付款方式。

中信银行\_柜台\_收据\_申请人\_标签

此通知单必须使用在中信银行柜台或自动柜员机支付签证费。  
在中信银行柜台付款时，请携带您的护照。  
签证费金额应以人民币支付。正确的汇率可以从银行柜员得知。  
您的签证费是由您申请的签证种类而决定的。请验证“签证层”是否包含了正确的美元金额（付款应以人民币支付）。  
付款完成之后，您返回此网页http://portal.ustraveldocs.com/，并输入在您银行收据提供的银行参考号码（不是此通知单号）。  
支付签证费将不予退还，并必须使用人民币支付。  
签证费收据不可转让。

点击此处使用借记卡在网上支付

申请美国签证 in China

语言: Chinese (Simplified)

返回主页

登录身份 oliver.zhu@outlook.com (59626445)

新的签证申请 / 安排面谈时间

申请团组面谈

提供反馈

更新个人资料

退出/登出

第一个可选的预约为 Thursday May 7, 2015.

Schedule Consular Appointment

This page is for scheduling consular appointments.

请选择面谈地点: BEIJING (北京)

| May 2015 |    |    |    |    |    |    | June 2015 |    |    |    |    |    |    | July 2015 |    |    |    |    |    |    |   |
|----------|----|----|----|----|----|----|-----------|----|----|----|----|----|----|-----------|----|----|----|----|----|----|---|
| Su       | Mo | Tu | We | Th | Fr | Sa | Su        | Mo | Tu | We | Th | Fr | Sa | Su        | Mo | Tu | We | Th | Fr | Sa |   |
|          |    |    |    |    |    | 1  | 2         | 1  | 2  | 3  | 4  | 5  | 6  |           |    |    |    | 1  | 2  | 3  | 4 |
| 3        | 4  | 5  | 6  | 7  | 8  | 9  | 7         | 8  | 9  | 10 | 11 | 12 | 13 | 5         | 6  | 7  | 8  | 9  | 10 | 11 |   |
| 10       | 11 | 12 | 13 | 14 | 15 | 16 | 14        | 15 | 16 | 17 | 18 | 19 | 20 | 12        | 13 | 14 | 15 | 16 | 17 | 18 |   |
| 17       | 18 | 19 | 20 | 21 | 22 | 23 | 21        | 22 | 23 | 24 | 25 | 26 | 27 | 19        | 20 | 21 | 22 | 23 | 24 | 25 |   |
| 24       | 25 | 26 | 27 | 28 | 29 | 30 | 28        | 29 | 30 |    |    |    |    | 26        | 27 | 28 | 29 | 30 | 31 |    |   |
| 31       |    |    |    |    |    |    |           |    |    |    |    |    |    |           |    |    |    |    |    |    |   |

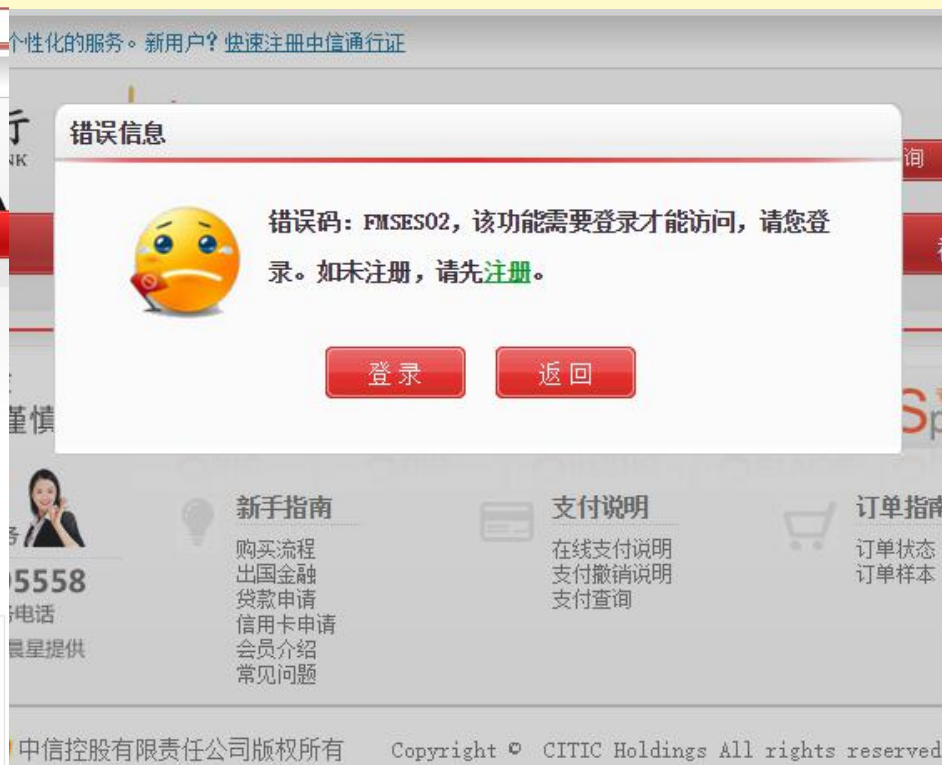
| 选择                       | 时间    | 日期                   | 可用的 |
|--------------------------|-------|----------------------|-----|
| <input type="checkbox"/> | 08:45 | Thursday May 7, 2015 | 6   |
| <input type="checkbox"/> | 09:15 | Thursday May 7, 2015 | 10  |
| <input type="checkbox"/> | 10:45 | Thursday May 7, 2015 | 8   |
| <input type="checkbox"/> | 11:00 | Thursday May 7, 2015 | 4   |



## 第三步：支付签证申请费

# 支付签证申请费

- 进入中信银行官网后，缴费地点可在“产品分类” - “出国金融” - “赴美签证费” 下找到。
- 第一次使用，需要先注册。



## 支付签证费用

| 以下是您的缴费信息 |                      |                      |                     |
|-----------|----------------------|----------------------|---------------------|
| 订单编号      | VI150506105619192584 | 缴费时间                 | 2015-05-06 10:56:19 |
| 参考号码      | 730159626445         | 签证种类                 | Tier1               |
| 份数        | 01                   | 交易卡号                 | 622368*****0        |
| 签证费金额     | 1008.00元             | 手续费金额                | 3.02元               |
| 缴费金额      |                      | 1011.02元             |                     |
| 咨询电话      |                      | <a href="#">点击查看</a> |                     |





## 第四步：缴纳SEVIS费

**SEVIS=Student and Exchange Visitor Information System**

# 缴纳SEVIS费

进入网页: <https://www.fmjfee.com/i901fee/index.jsp>

选择: “Submit Form i-901 and Fee Payment”, 然后选择 “Form 1-20”



The screenshot shows the official website for the SEVIS I-901 Fee. At the top, there is a header with the U.S. Department of Homeland Security logo and the text "U.S. Immigration and Customs Enforcement". Below this, a banner reads "Student and Exchange Visitor Program: SEVIS I-901 Fee" and "OMB 1653-0034 (Expires 05/31/2015)". The main content area is titled "Welcome" and provides information about the SEVIS I-901 Fee processing website. It states that the site provides automated capabilities for paying the fee for M-1, M-3, and J-1 Non-immigrants. A "Notice of OMB 1653-0034 Expiration" is also present, stating that the expiration date of January 31, 2015, does not affect the I-901 payment receipt. At the bottom, there are two buttons: "Submit Form I-901 and Fee Payment" and "Check I-901 Status / Print Payment Confirmation".

U.S. Department of Homeland Security  
U.S. Immigration and Customs Enforcement

Student and Exchange Visitor Program: SEVIS I-901 Fee OMB 1653-0034 (Expires 05/31/2015)

**Welcome**

Welcome to the Student and Exchange Visitor Program (SEVP) SEVIS I-901 Fee processing website.

This site provides automated capabilities that support the payment of the fee for M-1, M-3, and J-1 Non-immigrants required and authorized by Public Law 104-208, Subtitle D, Section 641. Please continue to read below.

Please visit the [Recent News and Updates](#) page for up to date information on to the I-901 payment process.

**Notice of OMB 1653-0034 Expiration**

The OMB number on your receipt shows an expiration date of January 31, 2015. This date does NOT affect your I-901 payment receipt nor does it mean your fee will expire on January 31, 2015. It is for government, internal use only.

To complete and submit a new SEVIS Form I-901 and pay the I-901 Fee, click the [Submit Form I-901 and Fee Payment](#) button.

To check the status of your Form I-901 or I-901 Fee payment, click the [Check I-901 Status / Print Payment Confirmation](#) button.

Call DHS:  
(US)1-703-603-3400

[Check I-901 Status /  
Print Payment  
Confirmation](#)

[Recent News and  
Updates](#)

[Contact Us](#)

Call DHS:  
(US)1-703-603-3400

You can always return to the [Check I-901 Status / Print Payment Confirmation](#) page and print the online I-901 Payment Confirmation at a later time.

## Caution:

**Do not** pay for a dependent child or spouse who is on an F-2, M-2, or J-2 visa. There is no I-901 SEVIS Fee due for a dependent child or spouse for these visa types.

**Do not** pay again if you know that you have made a mistake after you submitted your information. Instead, send an email to [fmjfee.sevis@ice.dhs.gov](mailto:fmjfee.sevis@ice.dhs.gov) and explain what information may need to be changed.

**Do not** click the back button on your browser during your online session. Instead, use the navigation buttons provided on each page.

**Do not** access other websites in the same browser window or open another browser window during your online session. Your session will end.

**Do not** save or bookmark pages during your online session and try to access them later. The saved webpage will not work.

**Do not** call or email the SEVIS Program Office to ask if your I-901 online payment was received. Instead, click the "Check I-901 Status / Print Payment Confirmation" button and you can check your status online.

[Check I-901 Status / Print Payment Confirmation](#)

When you are ready to complete the Form I-901 online, you must select one of the two Form options below and click the "OK" button.

☒ Form I-20

☐ Form DS-2019

[OK](#)

# 缴纳SEVIS费

- 输入相关信息，都可以在*i-20*首页找到，如右图。
- 你在同一个学校的SEVIS号是同一个。即使你跟学校要了新的*I-20*，SEVIS号也不变。但是你转学和换学校了，就会有新的SEVIS号，相应，也要重新缴纳新的SEVIS费，并重新办理签证。

Call DHS:  
(US)1-703-603-3400

If any

**City:\***  
For a foreign address, include the province or provincial abbreviation.  
Examples: Bombay, Maharastra; Toronto, ON.

CHANGSHA, HUNAN

**State:**  
For a US Address only

-

**Country:\***

CHINA

**Zip or Postal Code:**

410001

**Date of Birth (MM/DD/YYYY):**

01/06/1998

**Gender:\***  
Select one.

☒ Male ☐ Female

**City of Birth:\***  
Enter the city (province) of your birth.

CHANGSHA

**Country of Birth:\***  
Enter your country of birth.

CHINA

**Country of Citizenship:\***  
Enter your country of citizenship.

CHINA

**School Code:\***  
Enter the school code found in Section 2 of your Form I-20. This should contain 3 letters, the value 214F, and 5 numerals followed by 3 numerals.

SND 214F 00088 000

U.S. Department of Justice  
Certificate of Eligibility for Nonimmigrant (F-1) Student  
Status - For Academic and Language Students (OMB NO. 1653-0038) Page 1

SEVIS  
Student's Copy  
#0013236978

For Immigration Official User

CHINA

2. School (School district) name:  
University of California San Diego  
University of California San Diego  
School Official to be notified of student's arrival (Full Name and Title):  
Lisa Swid  
International Student Advisor  
School address (include zip code):  
9500 Gilman Drive  
Mail Code 0018  
La Jolla, CA 92093-0018  
School code (including 3-digit suffix, if any) and approval date:  
SND:14F00088000 approved on: 01/14/2020

3. This certificate is issued to the student named above for:  
Initial attendance at this school.

4. Level of education the student is pursuing or will pursue in the United States:  
BACHELOR

5. The student named above has been accepted for a full course of study at this school, majoring in Multi-Interdisciplinary Studies, Other. The student is expected to report to the school no later than 09/17/2015, and complete studies no later than 06/30/2020. The normal length of study is 36 months.

8.

Reinstated, extension granted to:

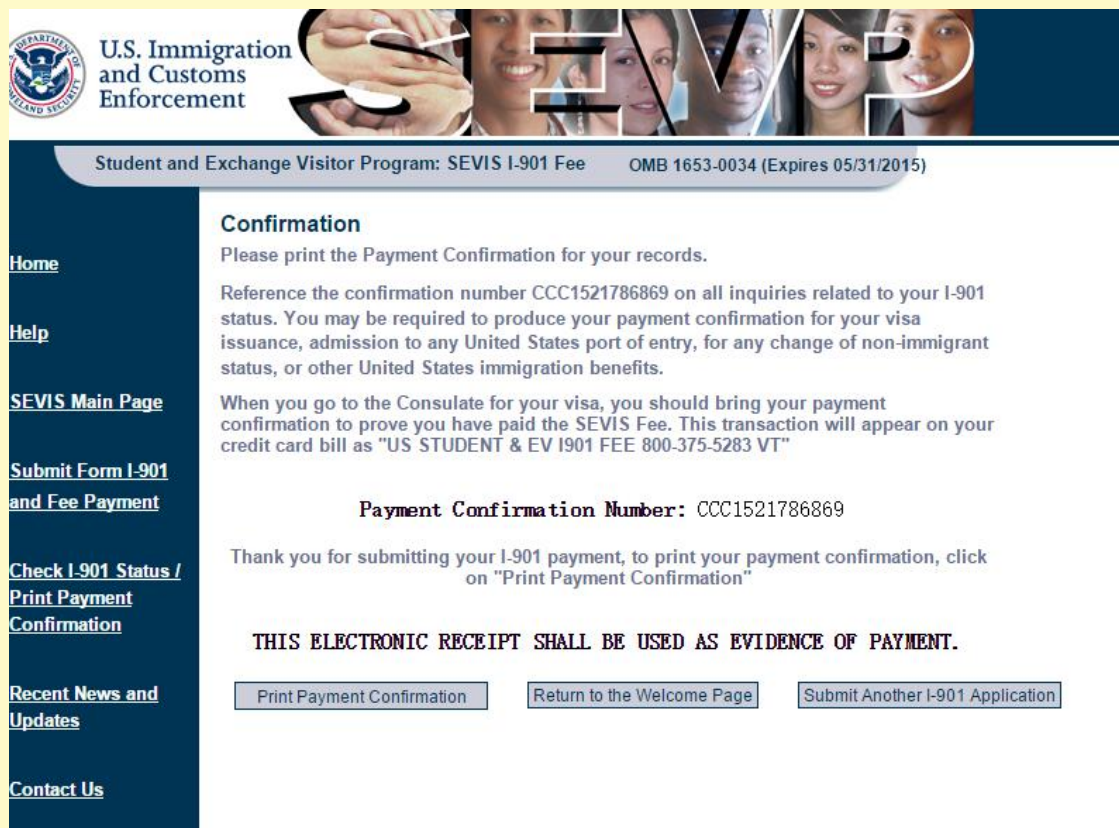
SEVIS #

School code



# 缴纳SEVIS费

- 缴费完成后打印缴费证明（如右图）。是面签必备材料



The screenshot shows the official SEVIS website for the U.S. Department of Homeland Security. The header includes the agency logo and the text "U.S. Immigration and Customs Enforcement". Below this, a banner reads "Student and Exchange Visitor Program: SEVIS I-901 Fee" and "OMB 1653-0034 (Expires 05/31/2015)". The main content area is titled "Confirmation" and contains instructions to print the payment confirmation. It references the confirmation number CCC1521786869 and provides a link to "Print Payment Confirmation". A sidebar on the left contains navigation links such as "Home", "Help", "SEVIS Main Page", "Submit Form I-901 and Fee Payment", "Check I-901 Status / Print Payment Confirmation", "Recent News and Updates", and "Contact Us".

U.S. Immigration and Customs Enforcement

Student and Exchange Visitor Program: SEVIS I-901 Fee OMB 1653-0034 (Expires 05/31/2015)

**Confirmation**

Please print the Payment Confirmation for your records.

Reference the confirmation number CCC1521786869 on all inquiries related to your I-901 status. You may be required to produce your payment confirmation for your visa issuance, admission to any United States port of entry, for any change of non-immigrant status, or other United States immigration benefits.

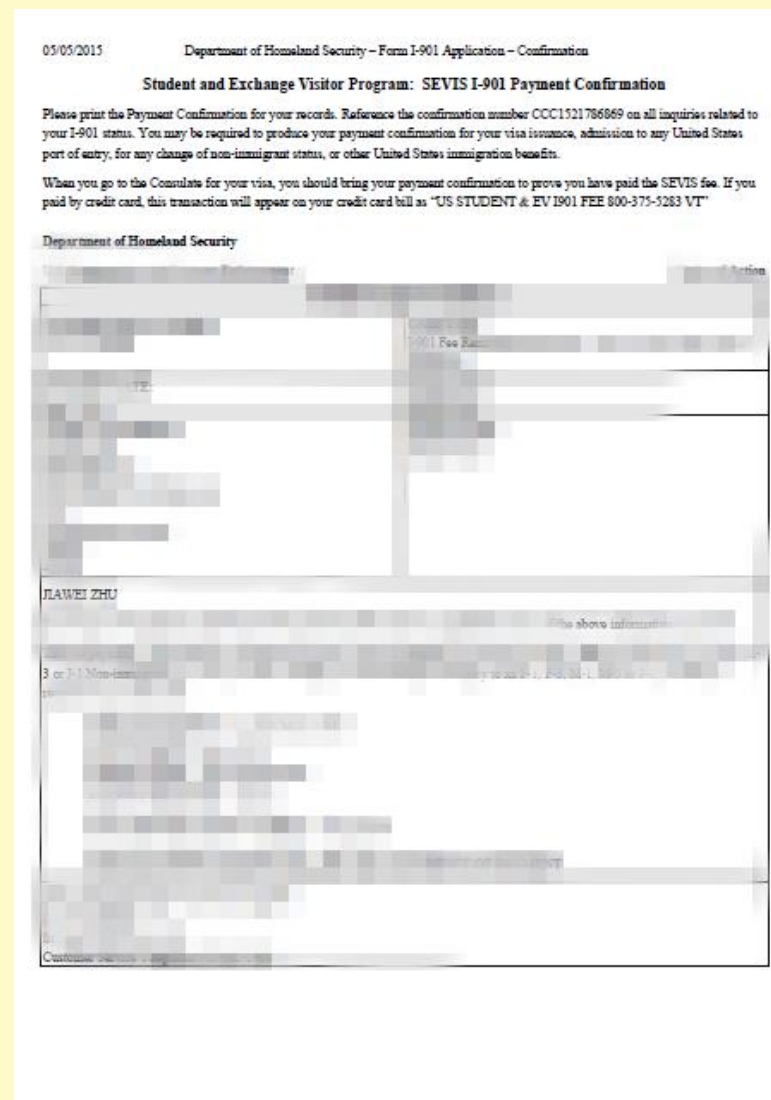
When you go to the Consulate for your visa, you should bring your payment confirmation to prove you have paid the SEVIS Fee. This transaction will appear on your credit card bill as "US STUDENT & EV I901 FEE 800-375-5283 VT"

**Payment Confirmation Number:** CCC1521786869

Thank you for submitting your I-901 payment, to print your payment confirmation, click on "Print Payment Confirmation"

**THIS ELECTRONIC RECEIPT SHALL BE USED AS EVIDENCE OF PAYMENT.**

[Print Payment Confirmation](#) [Return to the Welcome Page](#) [Submit Another I-901 Application](#)



The screenshot shows a printed version of the SEVIS I-901 Payment Confirmation form. At the top, it says "05/05/2015" and "Department of Homeland Security - Form I-901 Application - Confirmation". The title is "Student and Exchange Visitor Program: SEVIS I-901 Payment Confirmation". The form includes instructions to print the confirmation and reference the number CCC1521786869. It also contains a section for the applicant's name, which is "JIAWEI ZHU". The form is mostly blank, with some fields for the applicant's information and a section for the payment confirmation number.

05/05/2015 Department of Homeland Security - Form I-901 Application - Confirmation

**Student and Exchange Visitor Program: SEVIS I-901 Payment Confirmation**

Please print the Payment Confirmation for your records. Reference the confirmation number CCC1521786869 on all inquiries related to your I-901 status. You may be required to produce your payment confirmation for your visa issuance, admission to any United States port of entry, for any change of non-immigrant status, or other United States immigration benefits.

When you go to the Consulate for your visa, you should bring your payment confirmation to prove you have paid the SEVIS fee. If you paid by credit card, this transaction will appear on your credit card bill as "US STUDENT & EV I901 FEE 800-375-5283 VT"

Department of Homeland Security

JIAWEI ZHU

3 or 7-1 Non-immigrant



# 面签材料CHECK LIST

- 护照（原件及复印件）（所有新旧护照）
- I-20 （原件）
- 签证照片
- DS160确认页打印页
- 面谈预约单
- SEVIS-901 缴费收据
- 银行存款证明（原件）
- 父母收入证明（原件）
- 户口本（原件）
- 和家人的照片
- 房产证(原件)
- 父母担保函（18岁以下）
- 成绩单（原件）
- 录取信（原件或复印件）
- 在读证明/毕业证（原件）
- 标准化考试成绩单（Toefl、SAT、ACT、SAT2、AP、IELTS ...）（原件或复印件）
- 学习计划（仅研究生）
- 个人学术及专业经验简历（仅研究生）
- 导师简介（仅研究生）