

# Credit card Transaction Report

Revenue

57M

Trans\_Amt

46M

Interest

8.0M

Trans\_Count

667K

Card_Category	Total_Revenue	Total_trans_amt	Total_Interest_earned
Blue	47188630	37840749	6614191
Gold	2533683	2091362	384756
Platinum	1135608	953314	161629
Silver	5659110	4647596	821924
Total	56517031	45533021	7982500

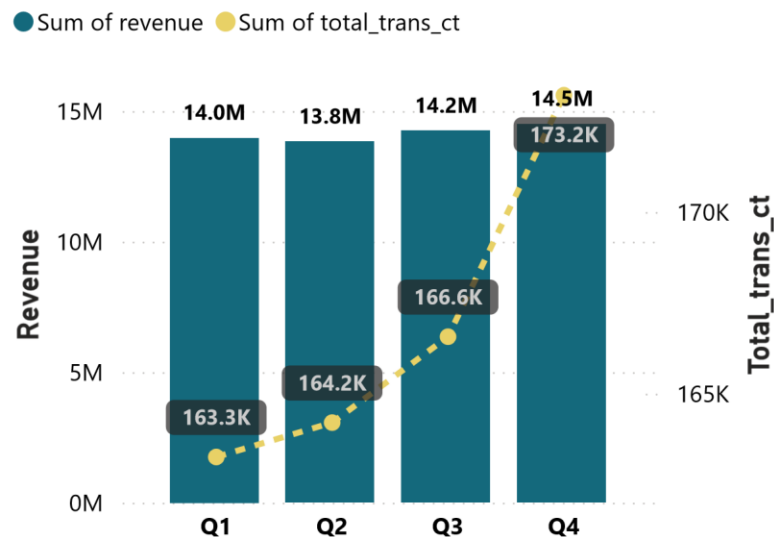
Q4

Q3

Q2

Q1

Qtr wise revenue and Total trans Count



All

F

M

Gold

Silver

Blue

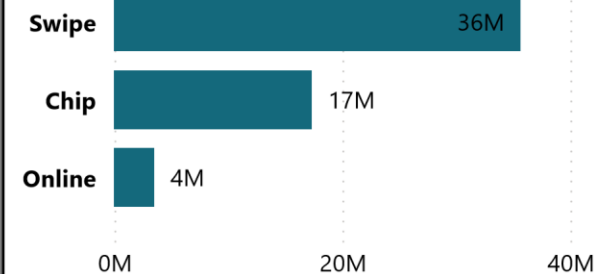
Platinum

low income

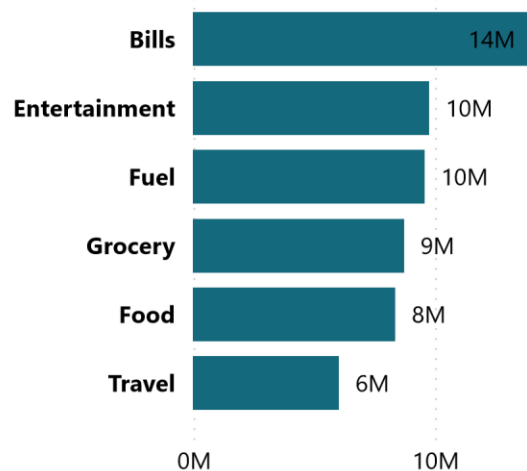
Med income

High Income

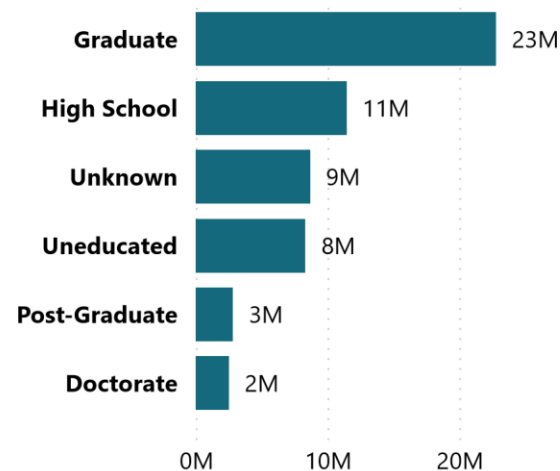
revenue by Use chip



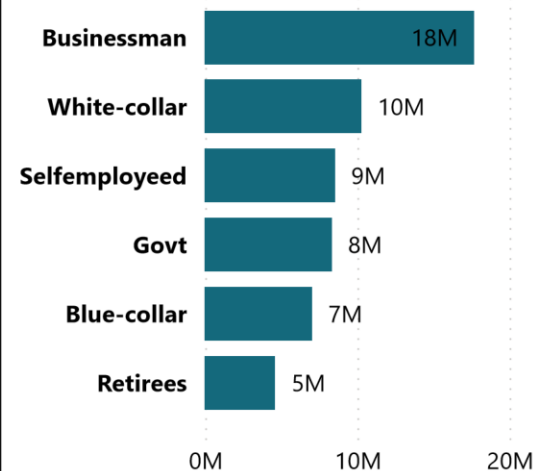
revenue by exp\_type



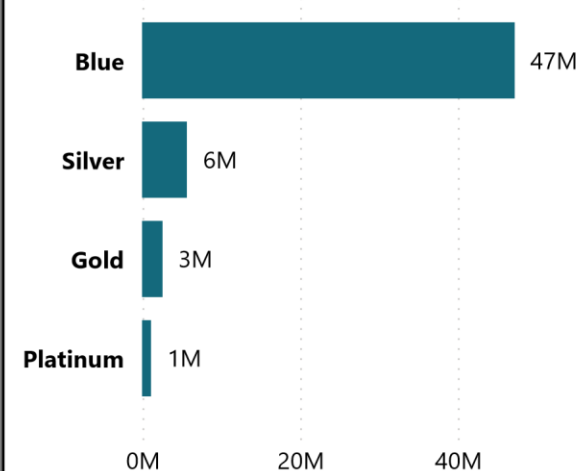
revenue by Education level



revenue by Cust Job



revenue by Card category



# Credit card Customer Report

Q4

Q3

Q2

Q1

week\_start\_date

All

Revenue

57M

Interest

8.0M

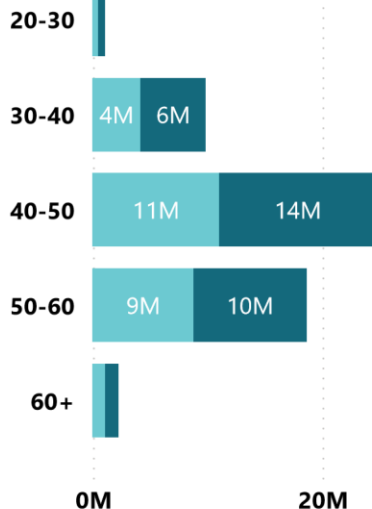
Income

588M

Satisfaction s

3.19

Revenue by Age\_Group



M

31M

F

26M

Gold

Silver

Blue

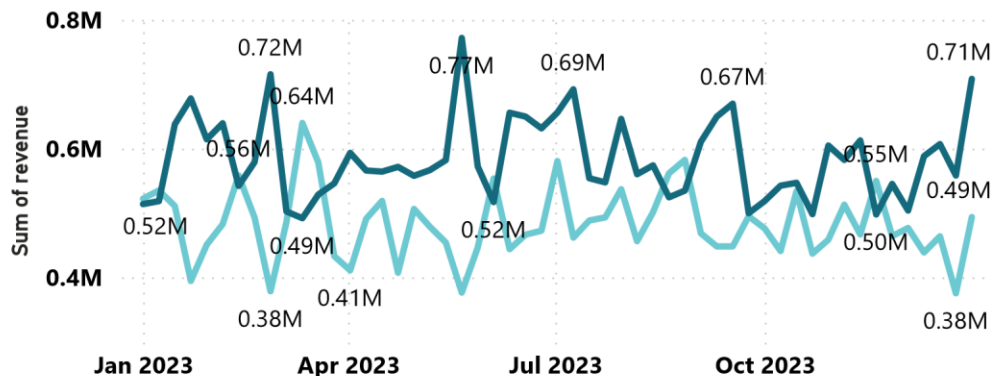
Platinum

Swipe

Online

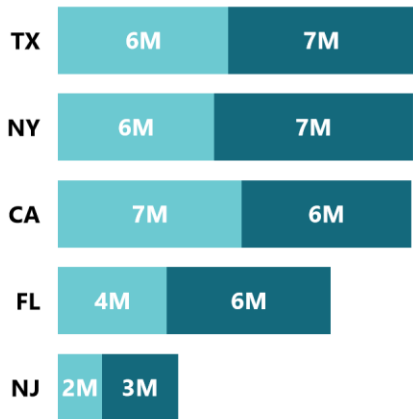
Chip

Revenue by Week

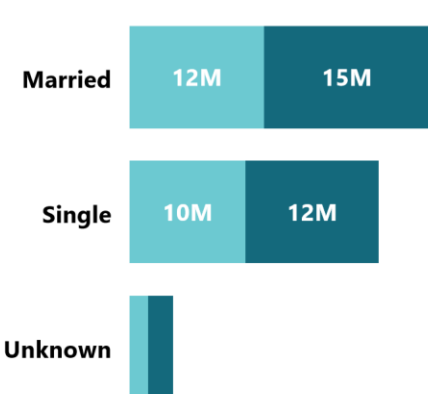


customer_job	Revenue	Interest_earned	Income
Blue-collar	7040611	967756	73516911
Businessman	17697472	2584604	190350431
Govt	8335546	1182243	90834727
Retirees	4617446	641690	49619308
Selfemployed	8542818	1141502	77659931
Total	56517031	7982500	587599783

Revenue by Top 5 State



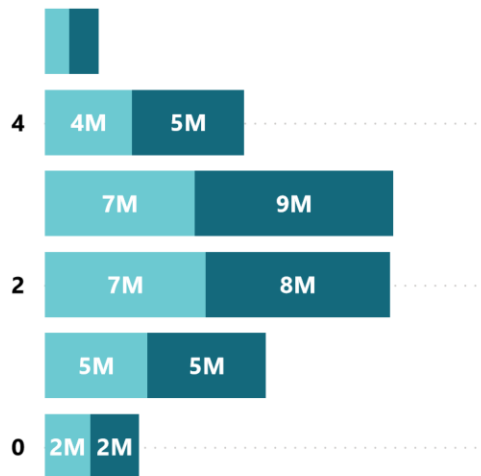
Revenue by Marital\_status



Revenue by Income\_Group



Revenue by Dependent



Revenue by Education

