

Filter by City

All

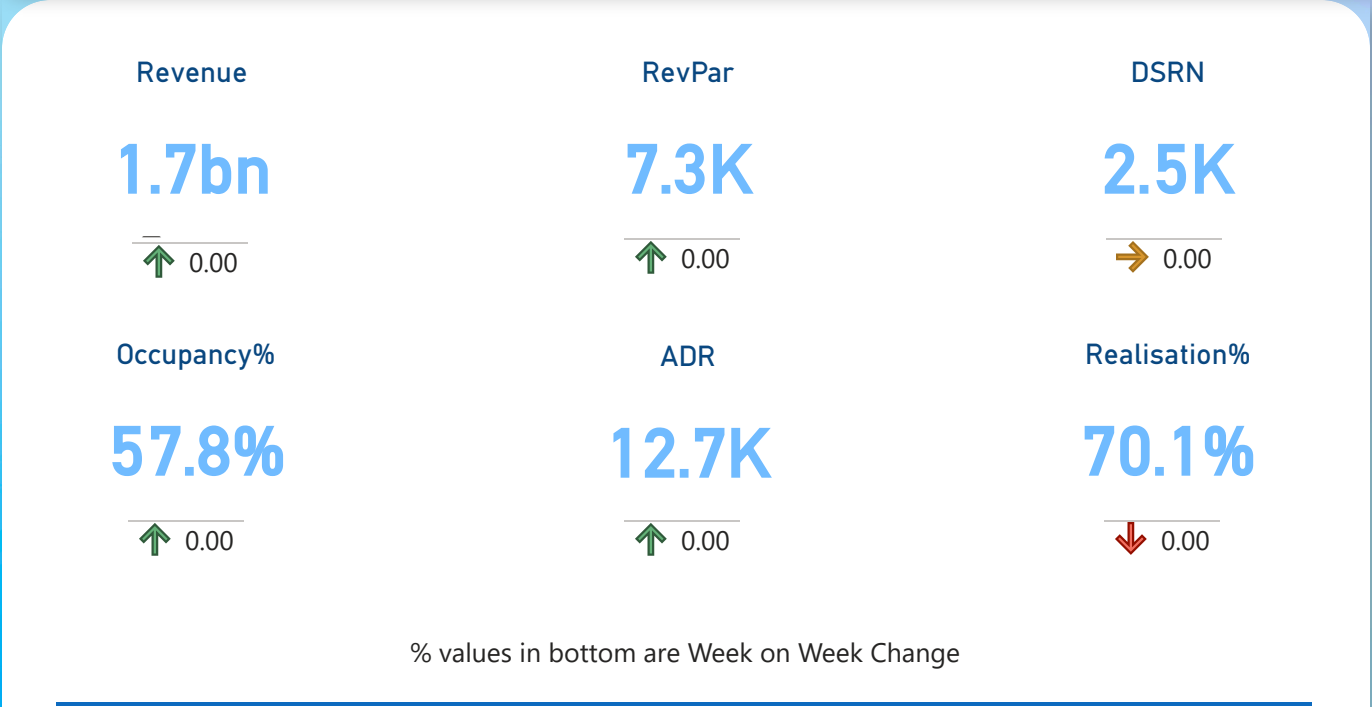
Filter by Room type

All

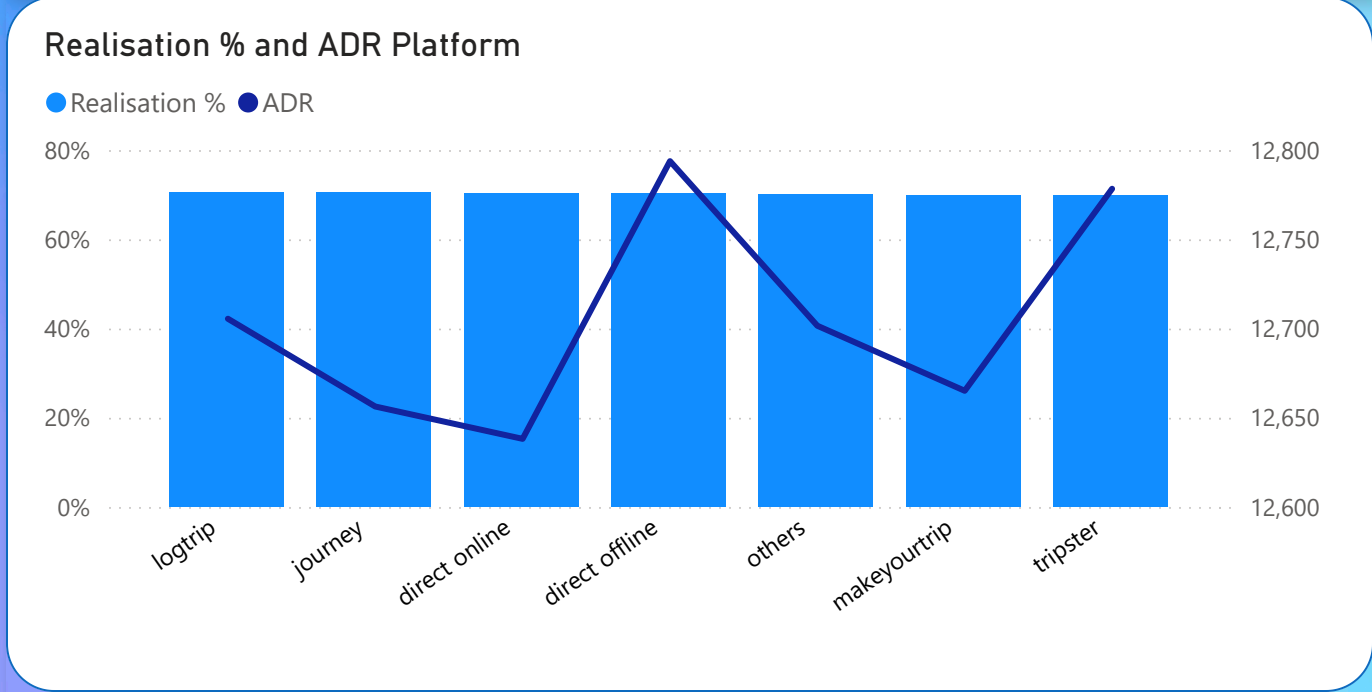
May 22

Jun 22

Jul 22



Day_type	RevPAR	Occupancy %	ADR	Realisation %
Weekend	7,971.63	62.64%	12,725.49	70.59%
Weekday	7,082.53	55.85%	12,682.41	69.94%
Total	7,336.56	57.79%	12,695.75	70.14%



W 19

W 20

W 21

W 22

W 23

W 24

W 25

W 26

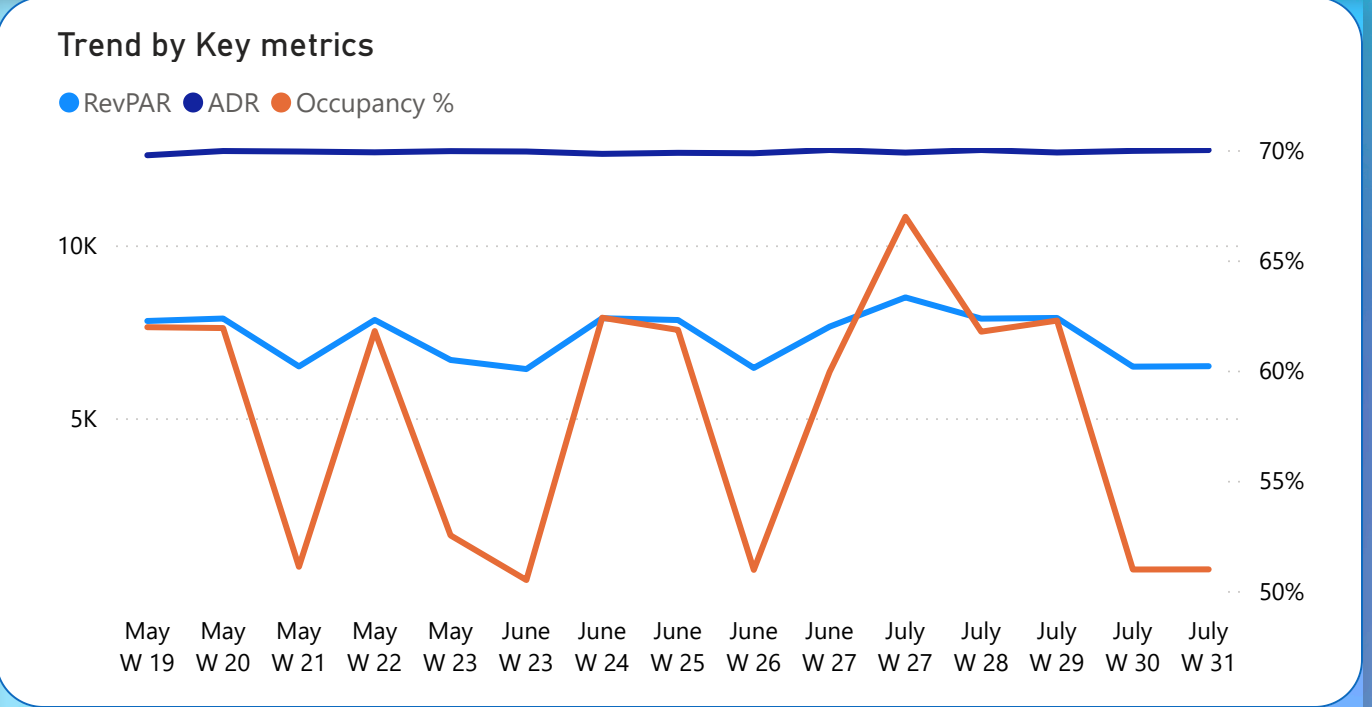
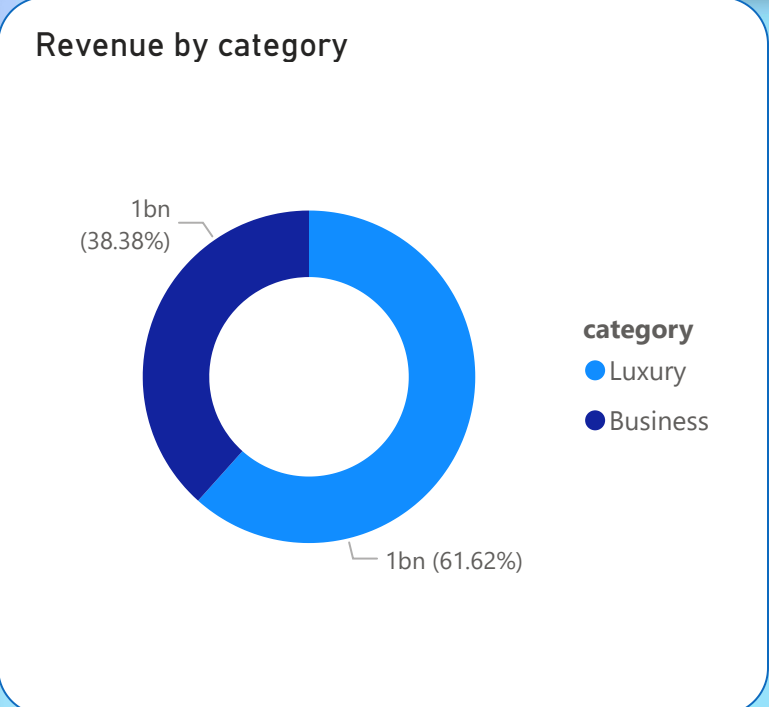
W 27

W 28

W 29

W 30

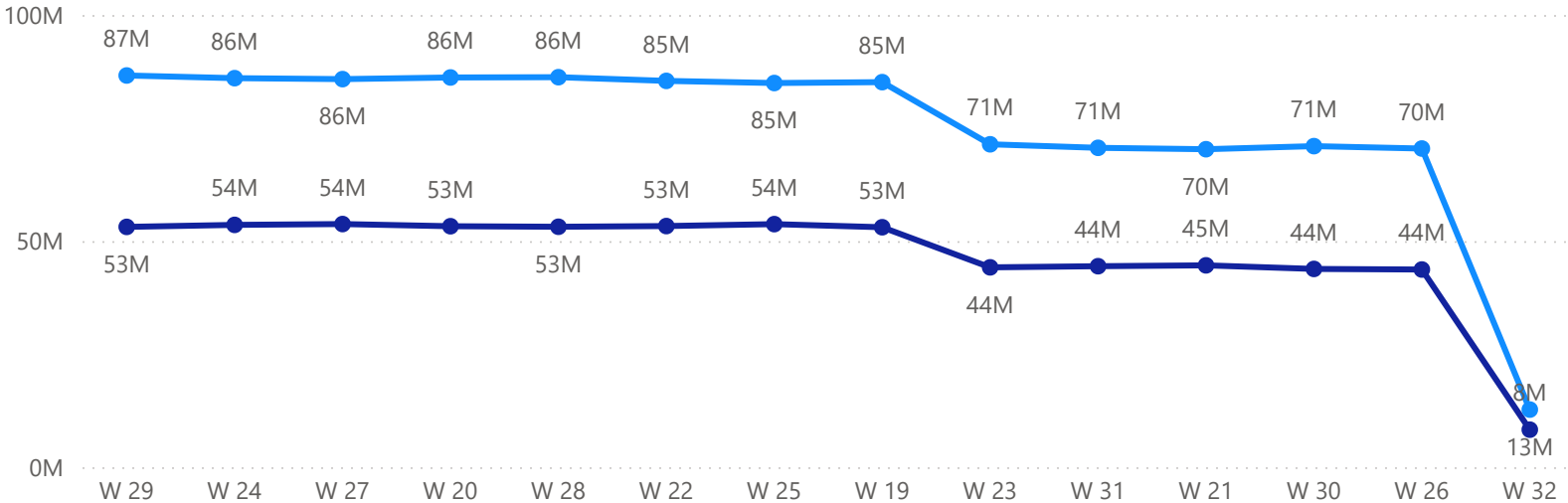
W 31



property_id	property_name	city	Revenue	RevPAR	Occupancy %	ADR	DSRN	DBRN	DURN	Realisation %	Cancellation %	Average Rating
16559	Atliq Exotica	Mumbai	117M	10,629	65.85%	16,141	121	80	56	70.39%	24.63%	4.32
17563	Atliq Palace	Mumbai	100M	10,592	66.13%	16,016	104	69	49	70.67%	24.38%	4.29
17559	Atliq Exotica	Mumbai	93M	10,107	66.09%	15,293	101	67	47	70.81%	24.04%	4.32
16563	Atliq Palace	Delhi	88M	8,269	66.25%	12,480	117	78	54	70.02%	25.19%	4.27
17560	Atliq City	Mumbai	87M	7,763	53.07%	14,629	123	65	45	69.51%	25.12%	3.04
19562	Atliq Bay	Bangalore	81M	9,312	65.66%	14,183	96	63	44	70.47%	24.29%	4.28
19560	Atliq City	Bangalore	81M	8,965	65.53%	13,680	99	65	45	69.00%	26.46%	4.28
17558	Atliq Grands	Mumbai	74M	7,953	53.60%	14,839	102	55	38	69.91%	25.67%	3.05
17561	Atliq Blu	Mumbai	73M	9,447	66.19%	14,271	85	56	39	70.14%	24.41%	4.30
19561	Atliq Blu	Bangalore	72M	6,774	53.25%	12,722	117	62	43	69.80%	24.64%	3.08
18562	Atliq Bay	Hyderabad	68M	6,216	65.81%	9,446	121	80	56	70.20%	24.68%	4.31
19563	Atliq Palace	Bangalore	68M	6,768	53.42%	12,670	110	59	41	69.50%	25.36%	3.02
17564	Atliq Seasons	Mumbai	65M	7,397	44.57%	16,597	97	43	31	70.59%	24.81%	2.30
18560	Atliq City	Hyderabad	60M	6,068	66.07%	9,185	109	72	51	70.91%	24.13%	4.26
19559	Atliq Exotica	Bangalore	59M	6,851	53.73%	12,751	95	51	36	70.76%	24.54%	3.04
16561	Atliq Blu	Delhi	57M	8,612	65.66%	13,115	73	48	33	69.85%	25.56%	4.28
16562	Atliq Bay	Delhi	56M	6,254	53.40%	11,712	98	52	36	69.34%	25.24%	3.07
18561	Atliq Blu	Hyderabad	55M	5,679	65.46%	8,676	107	70	49	70.36%	24.27%	4.25
16560	Atliq City	Delhi	54M	6,281	53.61%	11,714	95	51	36	71.20%	24.03%	3.01
Total			1688M	7,337	57.79%	12,696	2,528	1,461	1,025	70.14%	24.84%	3.62

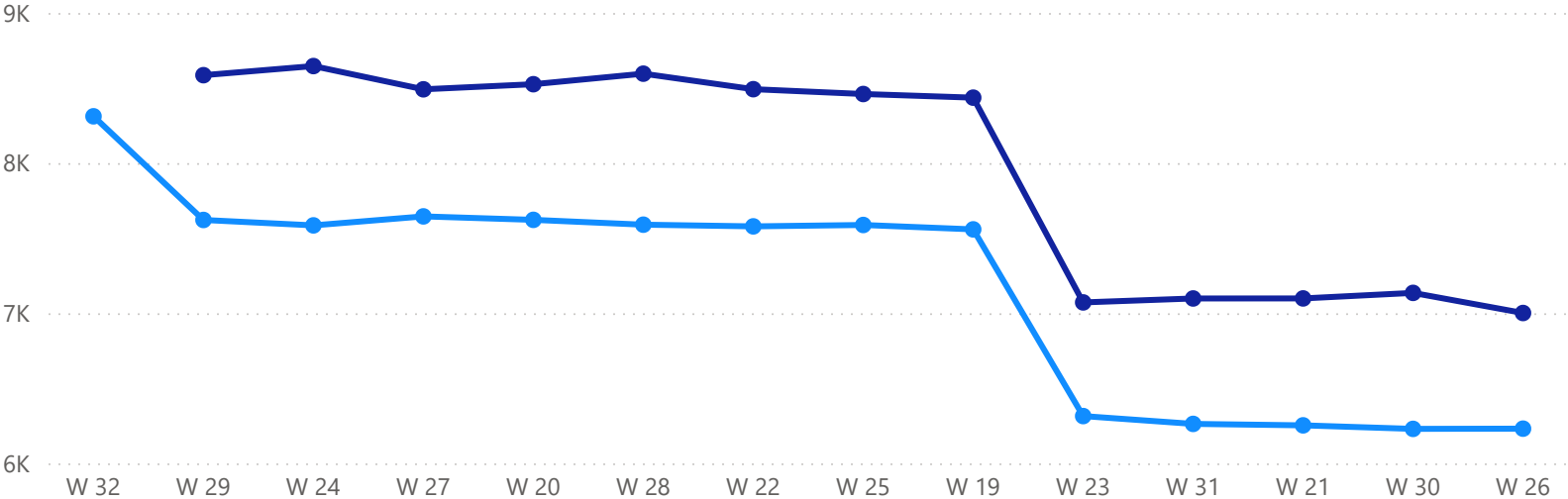
# Revenue by week no and category

category ● Business ● Luxury

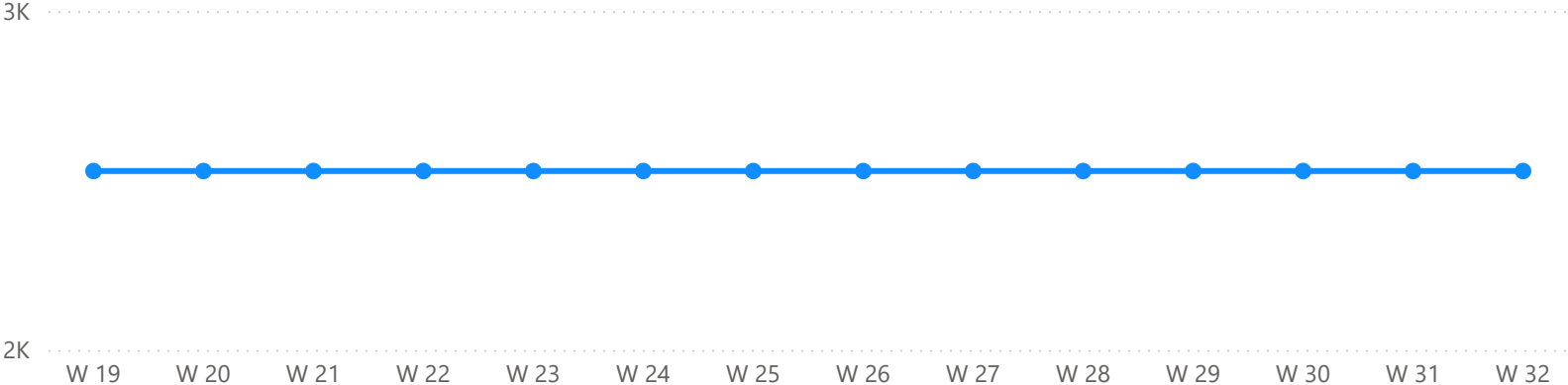


# RevPAR by week no and Day\_type

Day\_type ● Weekday ● Weekend

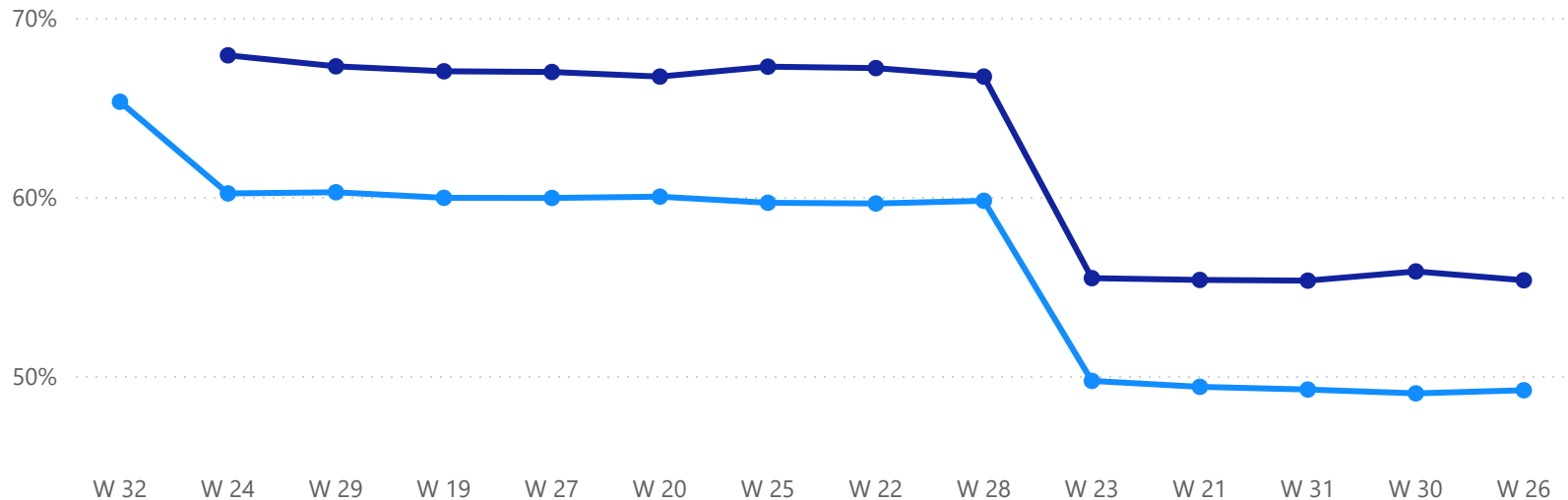


DSRN by week no

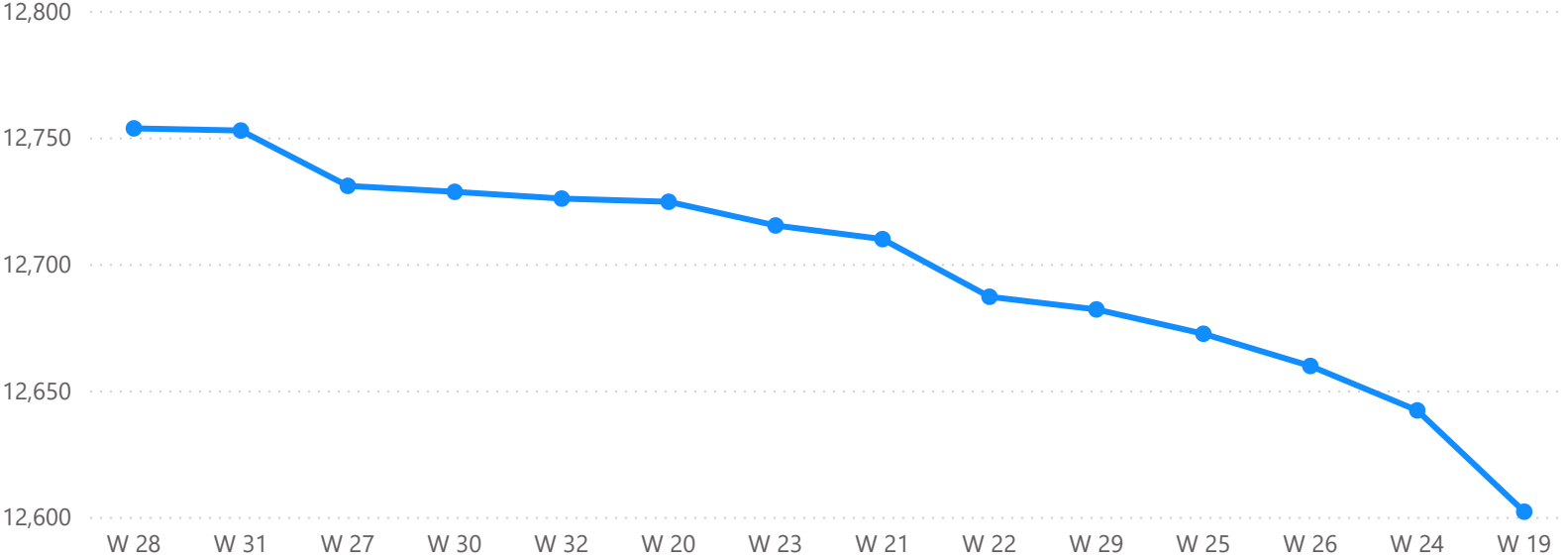


## Occupancy % by week no and Day\_type

**Day\_type** ● Weekday ● Weekend



ADR by week no



# Realisation % by week no and Day\_type

Day\_type ● Weekday ● Weekend

