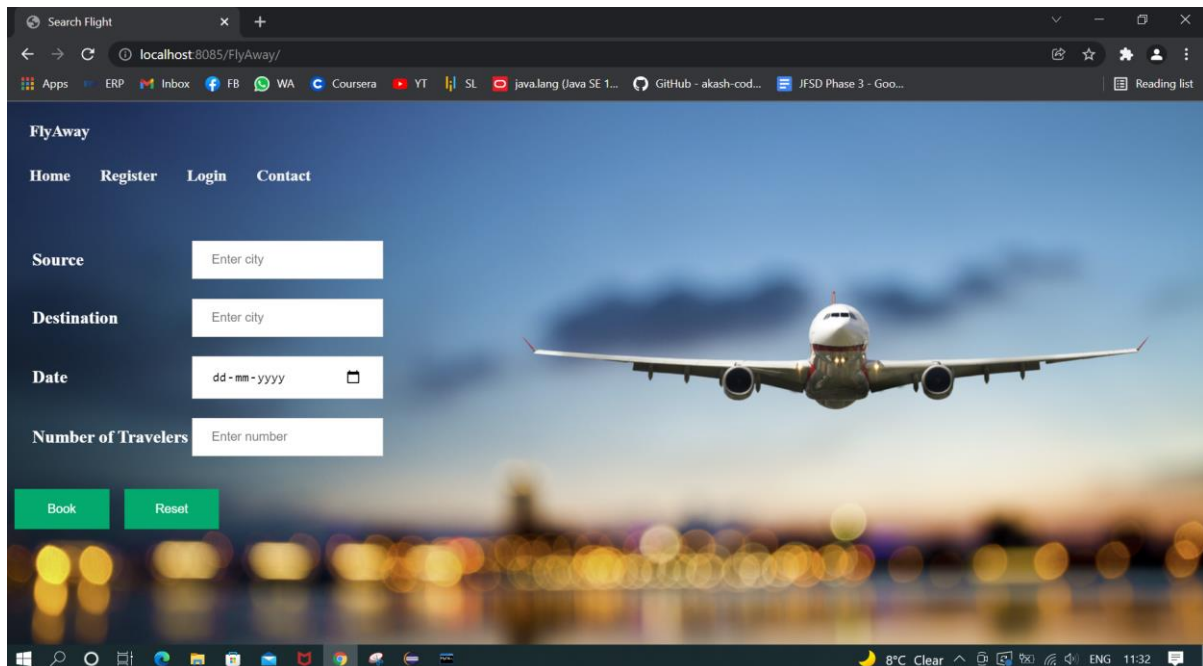
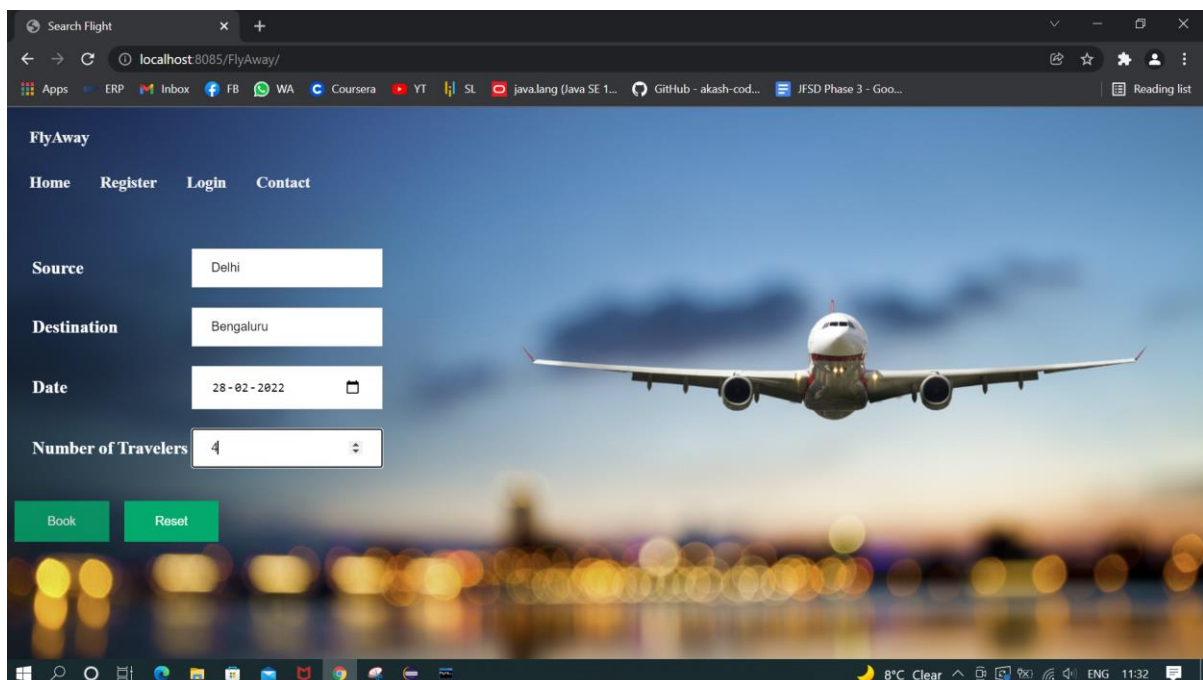


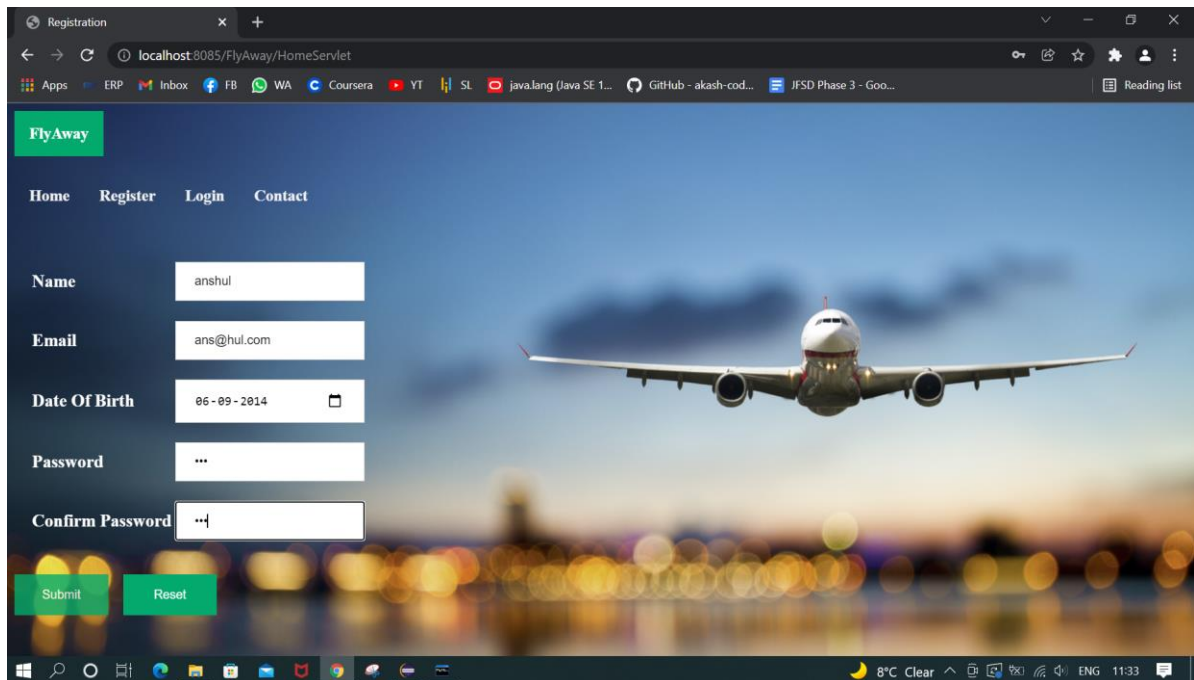
## 1. FlyAway Project Home Screen



## 2. FlyAway Project Home Screen Entry Details



### 3. Registration Details



The screenshot shows a web browser window with the URL `localhost:8085/FlyAway/HomeServlet`. The page has a dark blue header with the "FlyAway" logo and navigation links: Home, Register, Login, and Contact. The registration form is on the left, with fields for Name (anshul), Email (ans@hul.com), Date Of Birth (06-09-2014), Password (masked with dots), and Confirm Password (masked with dots). There are "Submit" and "Reset" buttons. The background features a blurred image of an airplane at night with city lights in the foreground. The Windows taskbar at the bottom shows the date and time as 11:33.

Registration

localhost:8085/FlyAway/HomeServlet

FlyAway

Home Register Login Contact

Name anshul

Email ans@hul.com

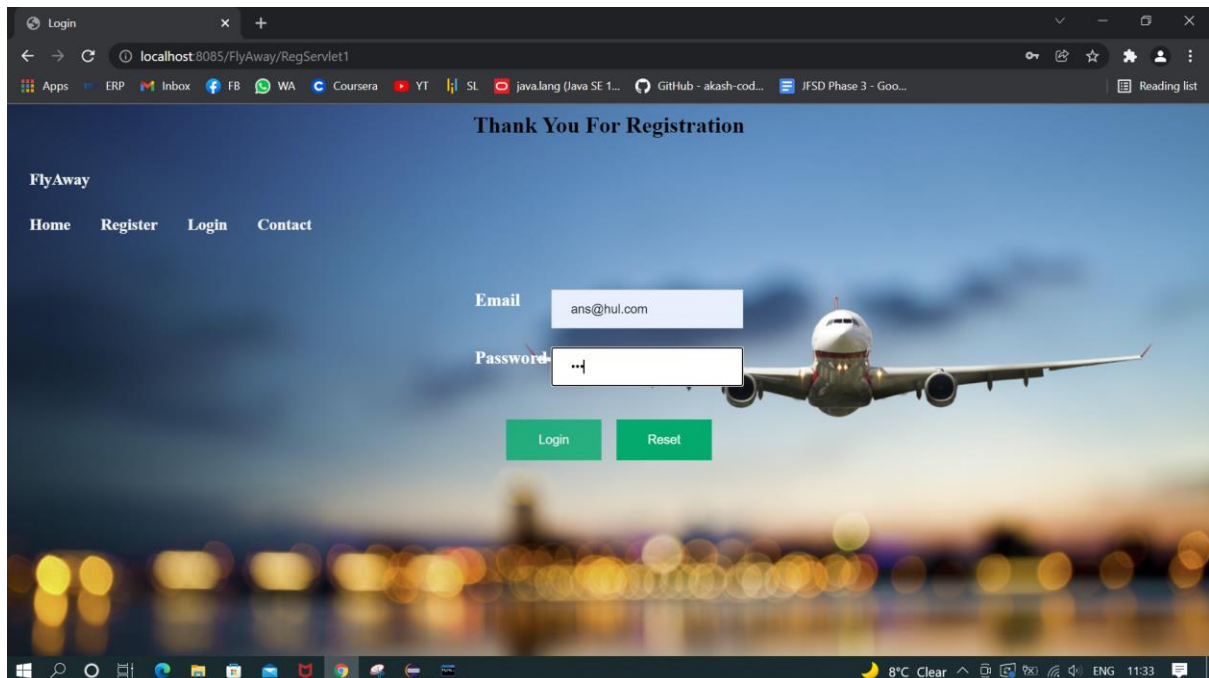
Date Of Birth 06-09-2014

Password ...

Confirm Password ...

Submit Reset

### 4. Login Details



The screenshot shows a web browser window with the URL `localhost:8085/FlyAway/RegServlet1`. The page has a dark blue header with the "FlyAway" logo and navigation links: Home, Register, Login, and Contact. The login form is in the center, with fields for Email (ans@hul.com) and Password (masked with dots). There are "Login" and "Reset" buttons. The background features a blurred image of an airplane at night with city lights in the foreground. The Windows taskbar at the bottom shows the date and time as 11:33.

Login

localhost:8085/FlyAway/RegServlet1

Thank You For Registration

FlyAway

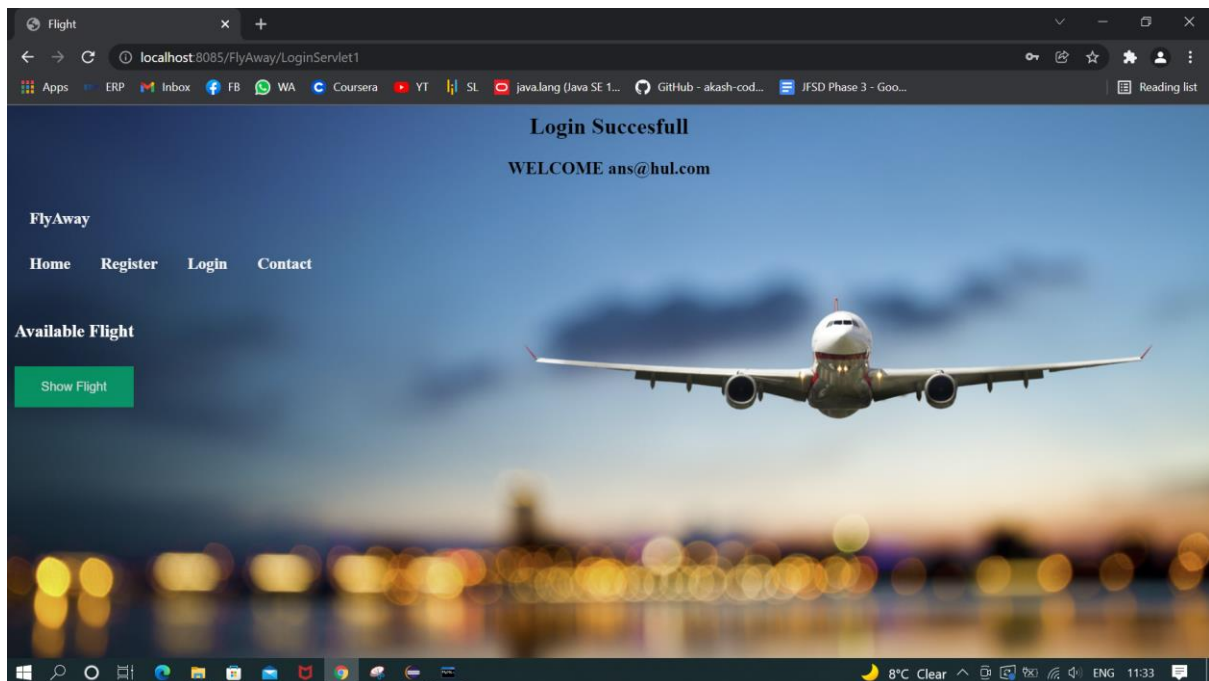
Home Register Login Contact

Email ans@hul.com

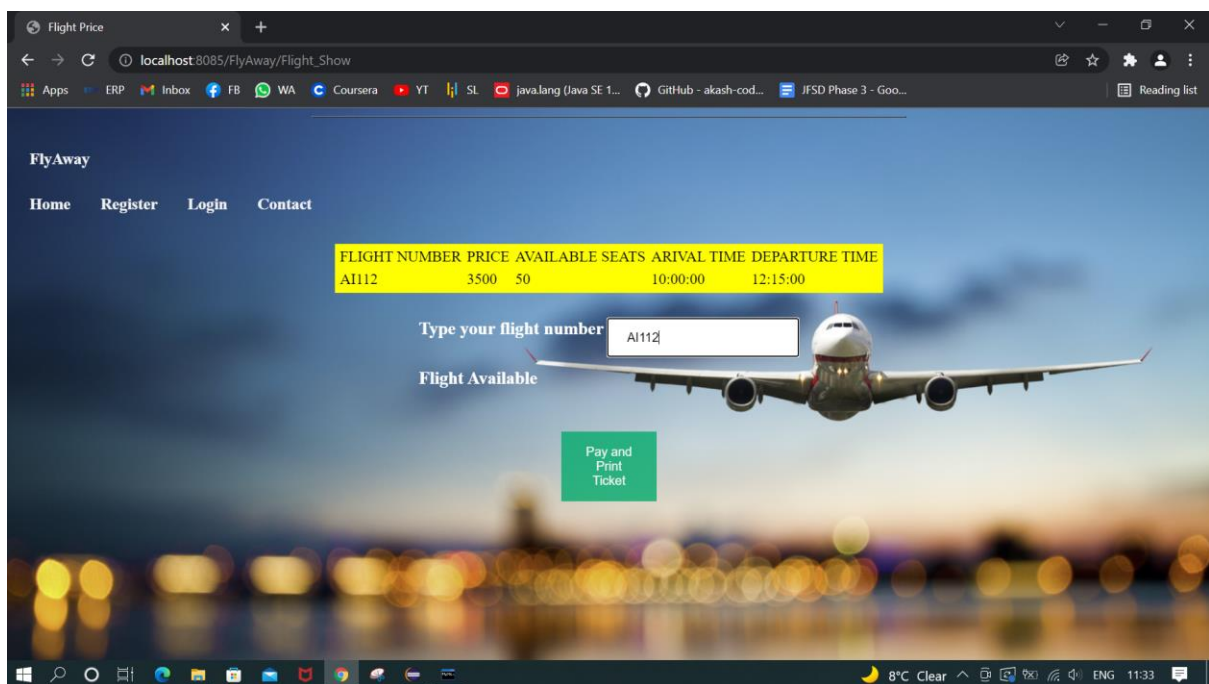
Password ...

Login Reset

## 5. Login Successful



## 6. Flight Show as per user entry



## 7. Flight Booking after clicking on Pay and Print Ticket

The screenshot shows a web browser window with the URL `localhost:8085/FlyAway/Flight_Price`. The page displays a confirmation message for a flight booking. At the top, there is a navigation bar with links: Home, Register, Login, and Contact. Below this, a yellow table provides the booking details:

YOUR BOOKING NUMBER	YOUR FLIGHT NUMBER	YOUR SOURCE CITY	YOUR DESTINATION CITY	JOURNEY DATE	NUMBER OF PASSENGER	FLIGHT ARRIVAL TIME	FLIGHT DEPARTURE TIME	AVAILABLE SEATS	TOTAL PRICE
3	AH112	Delhi	Bengaluru	2022-02-28	4	10:00:00	12:15:00	50.0	RS 14000.0

Below the table, a large image of an airplane in flight is shown. Overlaid on the image is the text "This is your ticket with booking ID" and "Thank You". A green button labeled "Go Home" is positioned at the bottom center of the image. The browser's taskbar at the bottom shows the system time as 11:34 and the temperature as 8°C.

## 8. Go to Home After clicking on Go Home on previous screen

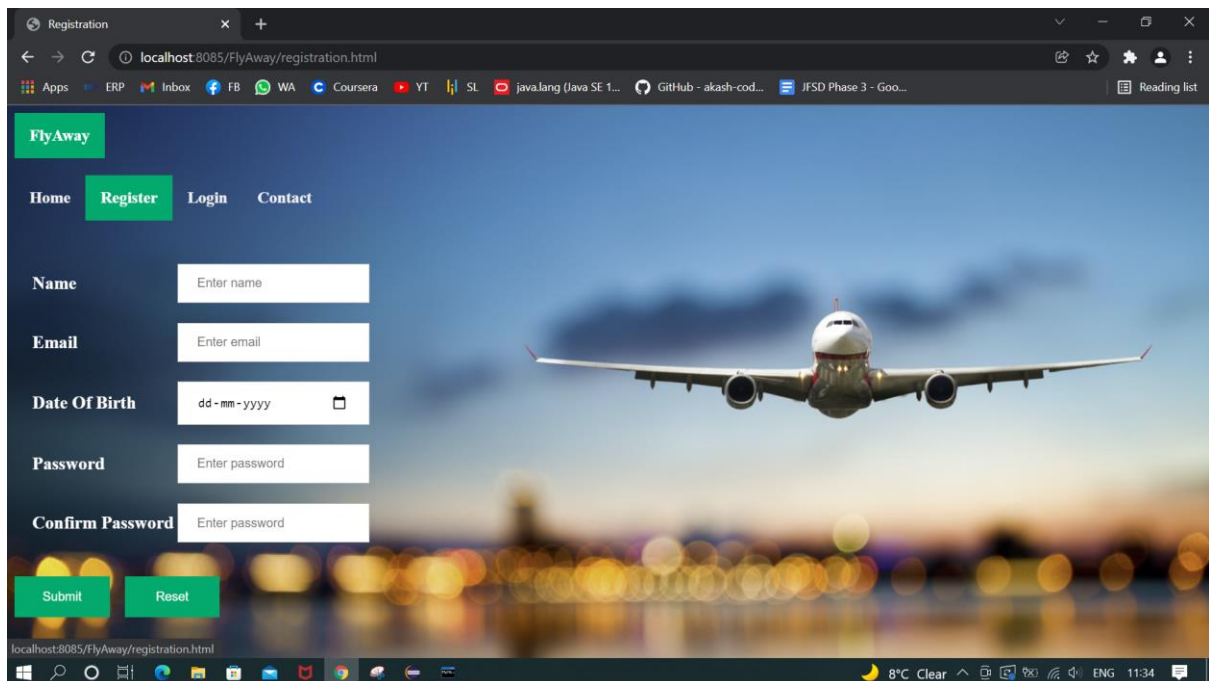
The screenshot shows the same web browser window, but the URL has changed to `localhost:8085/FlyAway/homepage.html`. The page displays the "FlyAway" logo and the same navigation bar (Home, Register, Login, Contact). On the left side, there is a search form with the following fields:

- Source:** Enter city
- Destination:** Enter city
- Date:** dd-mm-yyyy (with a calendar icon)
- Number of Travelers:** Enter number

Below the form are two green buttons: "Book" and "Reset". The background of the page features a large image of an airplane in flight. The browser's taskbar at the bottom shows the system time as 11:34 and the temperature as 8°C.



## 9. Direct Navigation on Registration page



The screenshot shows a web browser window with the address bar displaying `localhost:8085/FlyAway/registration.html`. The page has a dark blue header with the "FlyAway" logo and navigation links: "Home", "Register" (highlighted in green), "Login", and "Contact". The registration form on the left includes fields for "Name", "Email", "Date Of Birth" (with a calendar icon), "Password", and "Confirm Password". Each field has a placeholder text "Enter name", "Enter email", "dd-mm-yyyy", "Enter password", and "Enter password" respectively. Below the form are "Submit" and "Reset" buttons. The background of the page features a blurred image of an airplane flying over a city at night with bokeh lights. The Windows taskbar at the bottom shows the system clock as 11:34 and the temperature as 8°C.

Registration

localhost:8085/FlyAway/registration.html

Apps ERP Inbox FB WA Coursera YT SL java.lang (Java SE 1... GitHub - akash-cod... JFSD Phase 3 - Goo... Reading list

FlyAway

Home Register Login Contact

Name Enter name

Email Enter email

Date Of Birth dd-mm-yyyy

Password Enter password

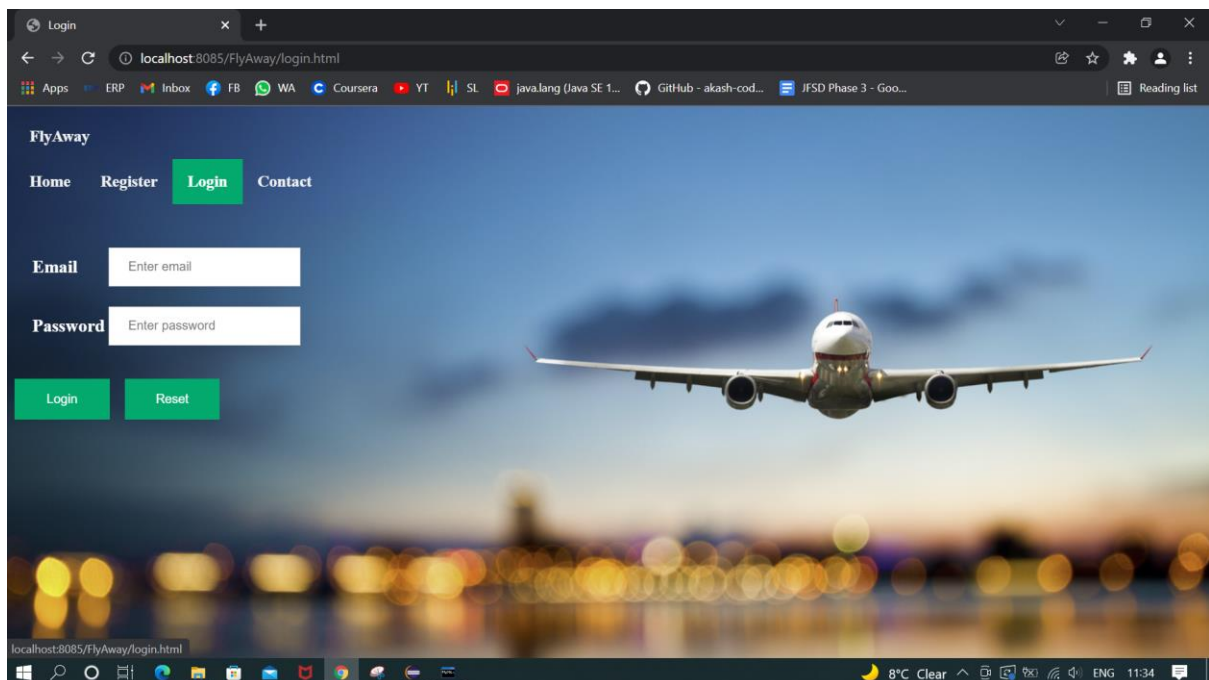
Confirm Password Enter password

Submit Reset

localhost:8085/FlyAway/registration.html

8°C Clear ENG 11:34

## 10. Direct Navigation on Login Page



The screenshot shows a web browser window with the address bar displaying `localhost:8085/FlyAway/login.html`. The page has a dark blue header with the "FlyAway" logo and navigation links: "Home", "Register", "Login" (highlighted in green), and "Contact". The login form on the left includes fields for "Email" and "Password". Each field has a placeholder text "Enter email" and "Enter password" respectively. Below the form are "Login" and "Reset" buttons. The background of the page features a blurred image of an airplane flying over a city at night with bokeh lights. The Windows taskbar at the bottom shows the system clock as 11:34 and the temperature as 8°C.

Login

localhost:8085/FlyAway/login.html

Apps ERP Inbox FB WA Coursera YT SL java.lang (Java SE 1... GitHub - akash-cod... JFSD Phase 3 - Goo... Reading list

FlyAway

Home Register Login Contact

Email Enter email

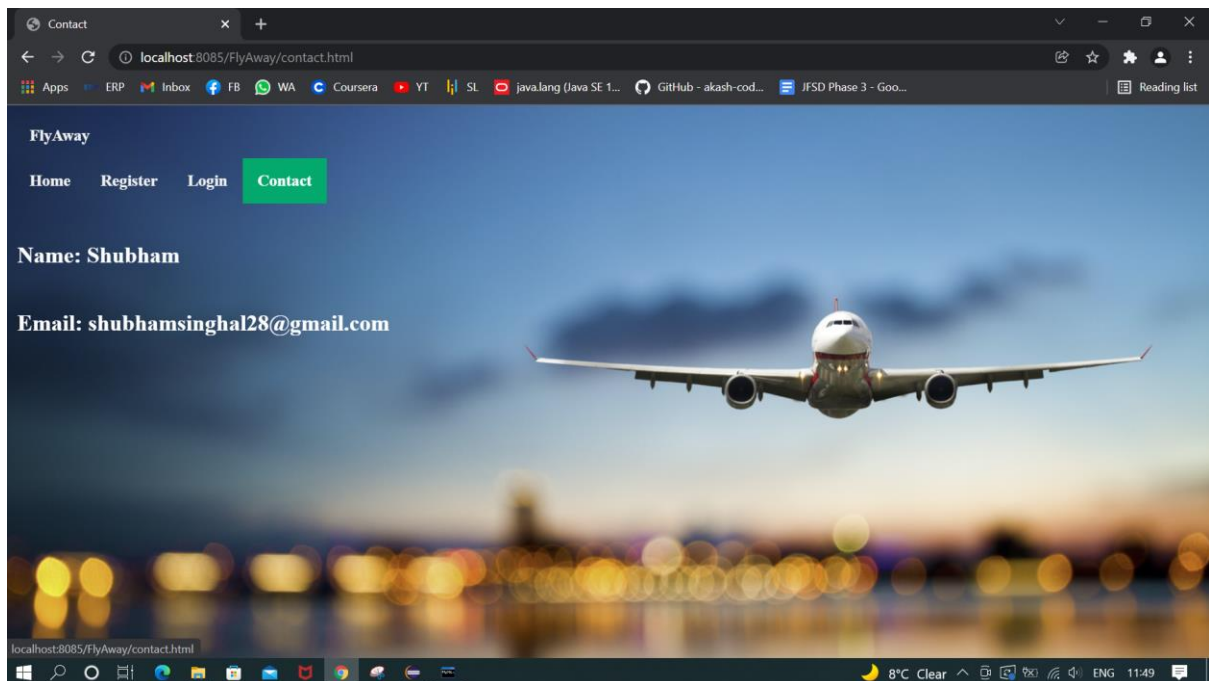
Password Enter password

Login Reset

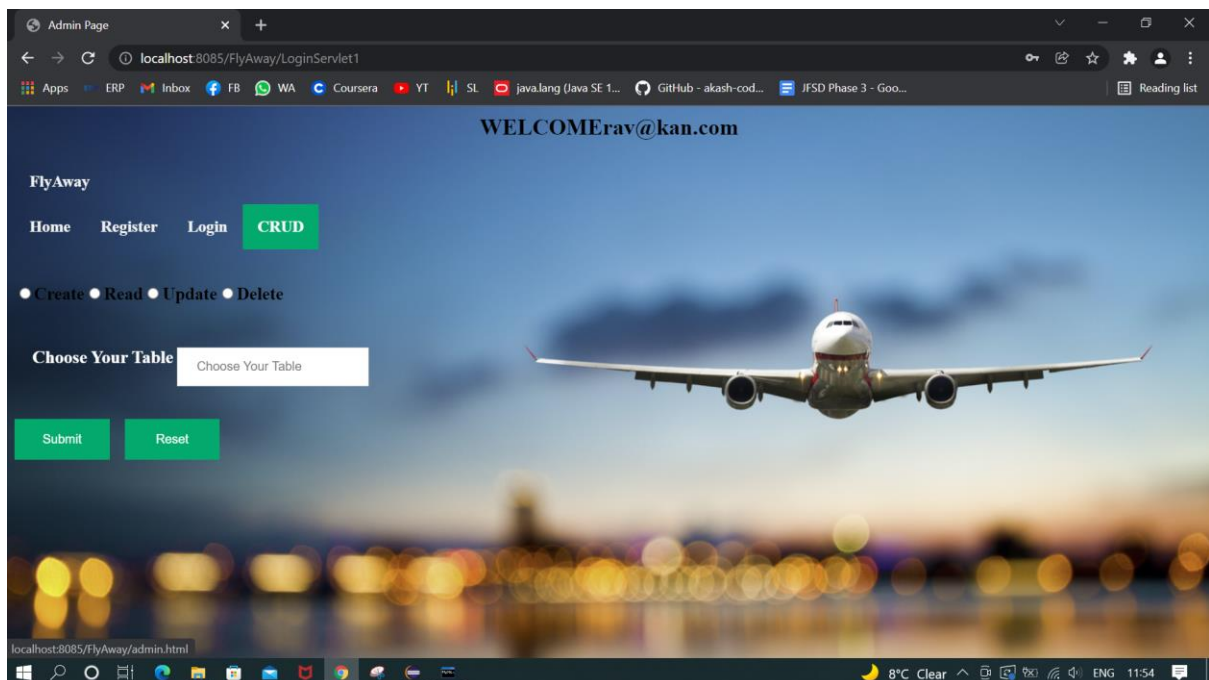
localhost:8085/FlyAway/login.html

8°C Clear ENG 11:34

## 11. Contact



## 12. Database Side Functionality



### 13. Reading Flight Data

Admin Page

localhost:8085/FlyAway/Crud


Apps ERP Inbox FB WA Coursera YT SL java.lang (Java SE 1... GitHub - akash-cod... JFSD Phase 3 - Goo... Reading list

Create Read Update Delete

Choose Your Table

Submit

Reset



Flight no	Price	Flight Capacity	Arival Time	Departure Time	Route Id
AB103	2200	50	03:00:00	04:30:00	1
AB104	2200	50	04:00:00	05:30:00	2
AI101	3500	60	09:15:00	10:15:00	1
AI102	3500	60	10:15:00	11:00:00	2
AI111	3500	60	07:15:00	09:15:00	3
AI112	3500	50	10:00:00	12:15:00	4
AI113	2000	70	01:00:00	02:30:00	5
AI114	2000	70	02:00:00	03:30:00	6

8°C Clear

ENG 12:12