

# OVERVIEW

Overview

Churn Analysis

10K

Customers

5151

Active Customer

4849

Inactive Customer

2037

Exit Customer

20.37%

Churn Rate

Year

All

Month

All

Country

All

Gender

All

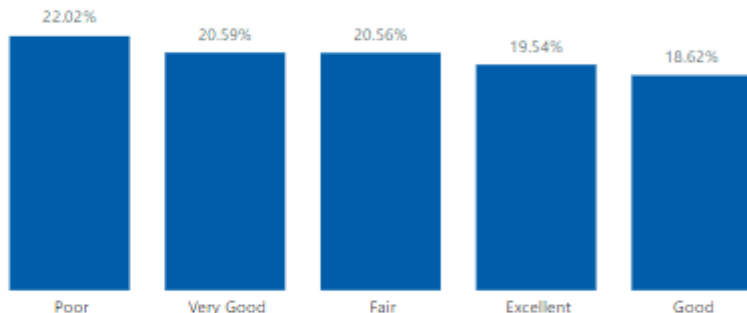
Status

All

Credit Score

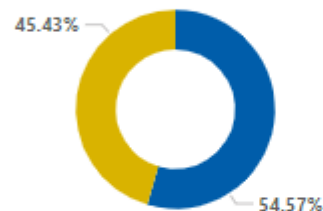
All

Churn Rate by Credit Score



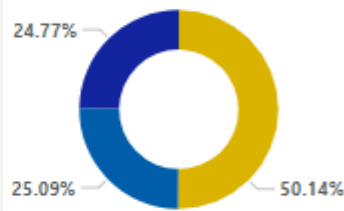
Gender

Male Female



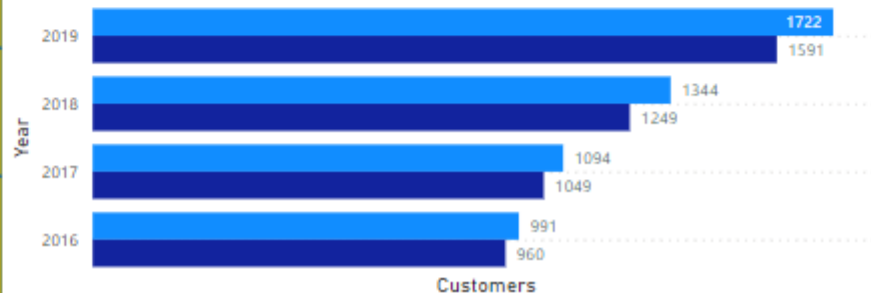
Geography

France Germany Spain



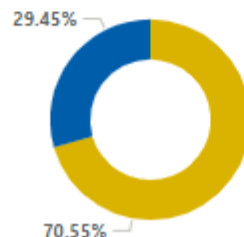
Customers status (2016-2019)

Active Member Inactive Member



Credit Card Holder

credit card holder non credit card...



Active Status

Active Member Inactive Member



# Churn Analysis

Overview

Churn Analysis

10K

Customers

5151

Active Customer

4849

Inactive Customer

2037

Exit Customer

20.37%

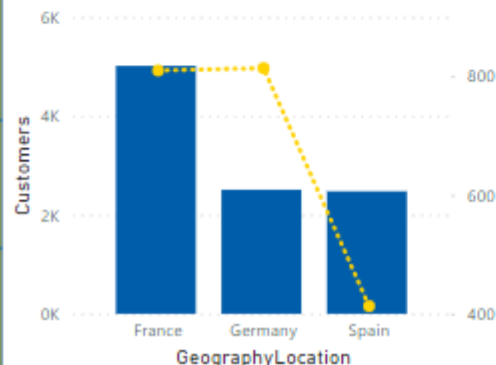
Churn Rate

Churn Percentage in each month of the year

Year	Jan	Feb	Mar	Apr	May	Jun	Jul	Aug	Sep	Oct	Nov	Dec
2019	17.34%	20.34%	21.33%	18.78%	20.16%	19.34%	↓ 16.22%	17.26%	21.24%	21.36%	21.60%	19.57%
2018	21.62%	20.65%	19.75%	20.00%	↑ 22.83%	19.23%	20.10%	↑ 25.00%	19.89%	↓ 16.50%	20.38%	19.43%
2017	↑ 27.59%	↓ 14.06%	↑ 25.95%	↑ 26.71%	18.44%	21.15%	19.46%	↓ 16.78%	21.45%	↑ 26.35%	↑ 23.78%	22.16%
2016	20.73%	↓ 12.00%	↓ 17.02%	↓ 16.30%	↑ 23.02%	↑ 23.48%	↓ 16.56%	20.81%	20.16%	17.75%	19.81%	19.22%

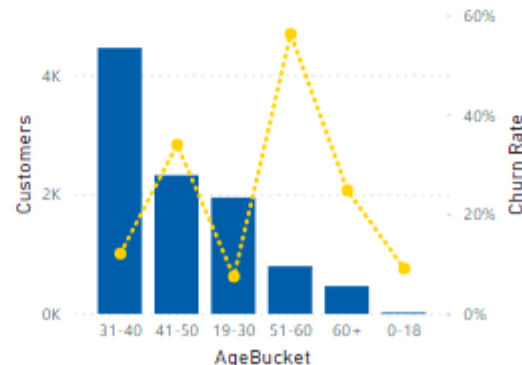
Customers and Exit Customer by Country

● Customers ● Exit Customer



Customers and Churn Rate by AgeBucket

● Customers ● Churn Rate



Customers and Churn Rate by CreditScoreBucket

● Customers ● Churn Rate

