

Credit Card Customer Report

Mid Income

Low Income

High Income

All

Total Revenue

55M

Transaction Amount

45M

Total Income

576M

Customer Satisfaction

3.19

M

F

Q4

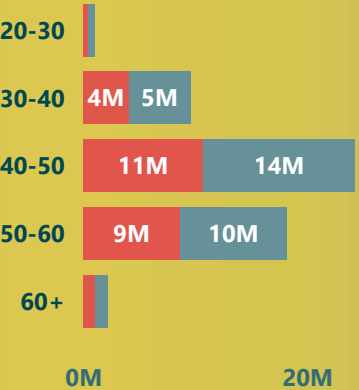
Q3

Q2

Q1

Customer_Job	Sum of Revenue	Sum of Income	Sum of Interest_Earned
Blue-collar	6904279	72262158	9,52,800.57
Businessman	17387832	186959919	25,39,390.31
Govt	8111701	88773989	11,60,016.37
Retirees	4535184	48675030	6,30,359.24
Selfemployed	8261758	75313288	11,19,741.81
White-collar	10114656	103930055	14,41,073.93
Total	55315410	575914439	78,43,382.23

Revenue by Age Group

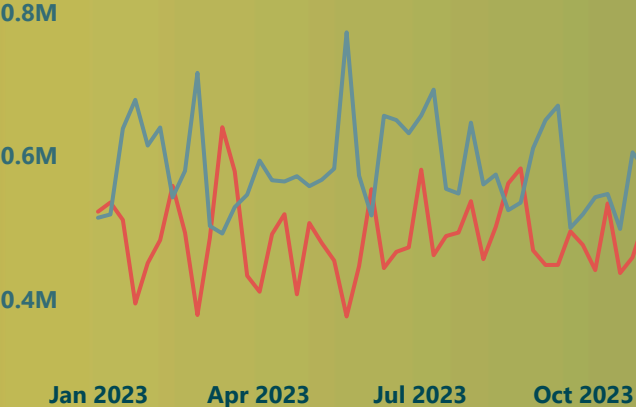


Swipe

Online

Chip

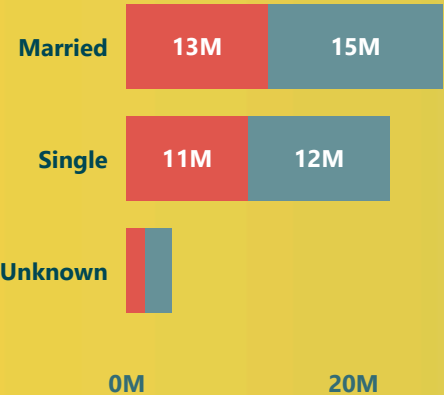
Revenue By week



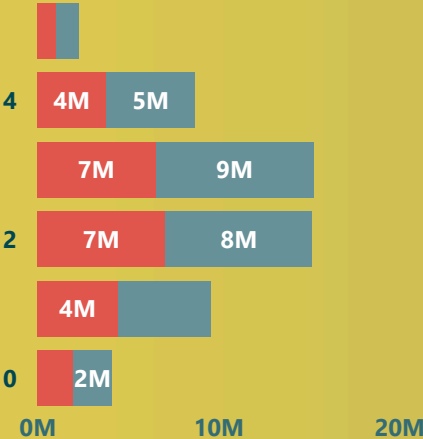
Revenue by Income Group



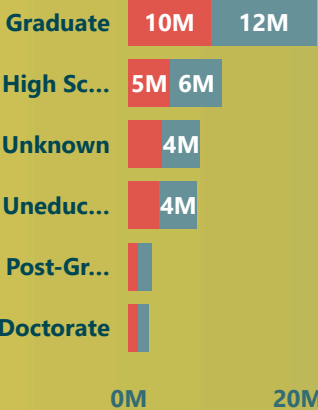
Revenue Martial status



Revenue by Job



Revenue by Education



Revenue by State

