

# HR Analytics Dashboard

Department

All

Attrition By Salary

Male

Female

Count of Employee

767

Sum of Attrition

141

Attrition Rate

18.2%

Average Age

36

Average Salary

5.5K

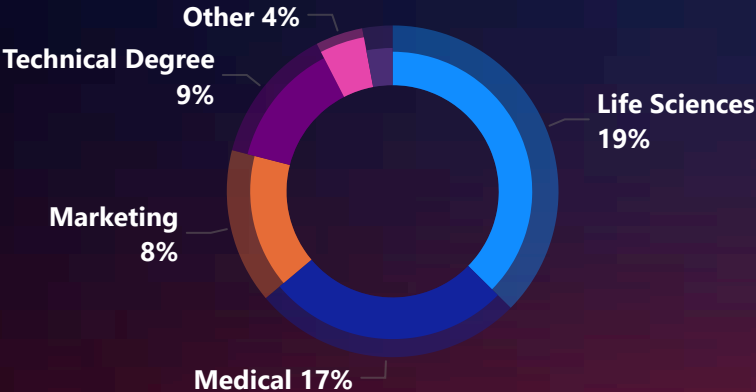
Average Years

5

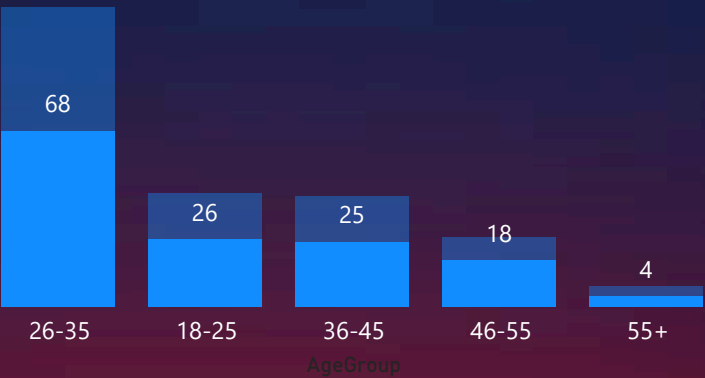
141

79

Attrition By Education



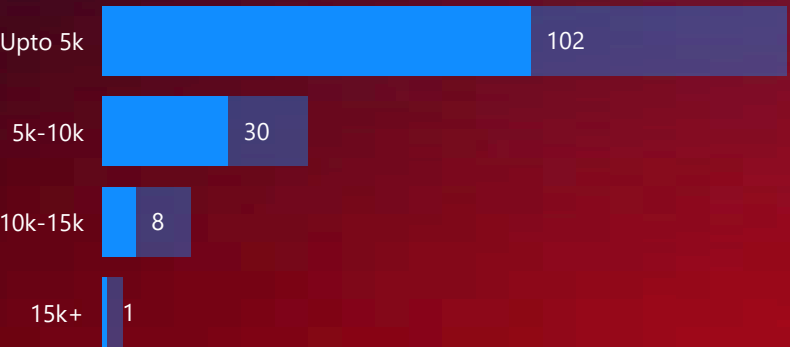
Attrition By Age



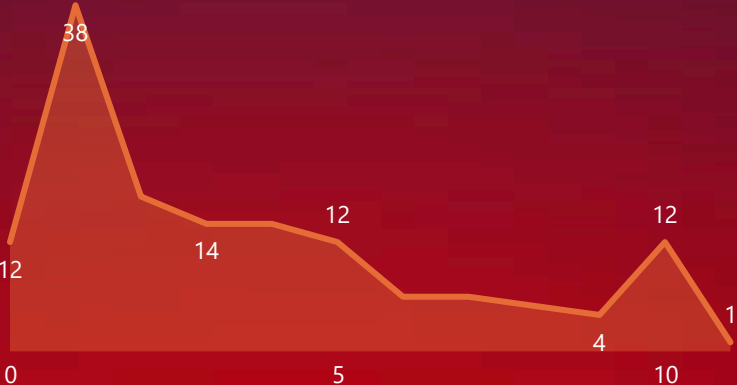
Job Satisfaction

| JobRole                   | 1  | 2  | 3  | 4  | Total |
|---------------------------|----|----|----|----|-------|
| Healthcare Representative | 2  | 0  | 1  | 0  | 3     |
| Human Resources           | 3  | 0  | 1  | 1  | 5     |
| Laboratory Technician     | 12 | 6  | 18 | 10 | 46    |
| Manager                   | 1  | 1  | 1  | 0  | 3     |
| Manufacturing Director    | 1  | 1  | 3  | 1  | 6     |
| Research Director         | 0  | 0  | 0  | 0  | 0     |
| Research Scientist        | 9  | 4  | 9  | 8  | 30    |
| Sales Executive           | 9  | 5  | 8  | 9  | 31    |
| Sales Representative      | 6  | 4  | 3  | 4  | 17    |
| Total                     | 43 | 21 | 44 | 33 | 141   |

Attrition By Salary



Working in company



Attrition By Salary

