

# Super Store Sales Dashboard

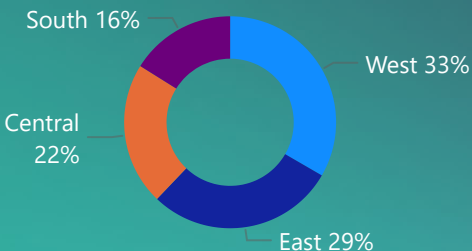
Central

East

South

West

## Sum of Sales by Region



## Sales

1.6M

## Profit

175K

## Ship Days


4

## Orders

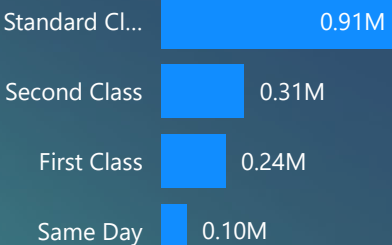
22K

## Sales by Month and Year

Year ● 2019 ● 2020



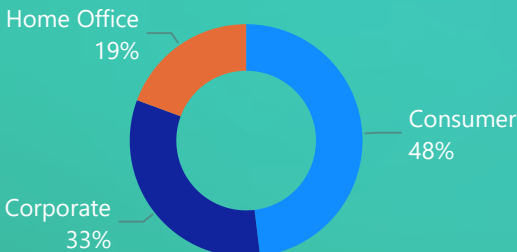
## Sales by Ship Mode



## Sum of Sales by Payment Mode

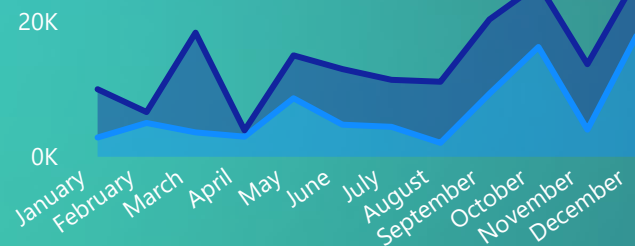


## Sum of Sales by Segment




## Profit by Month and Year

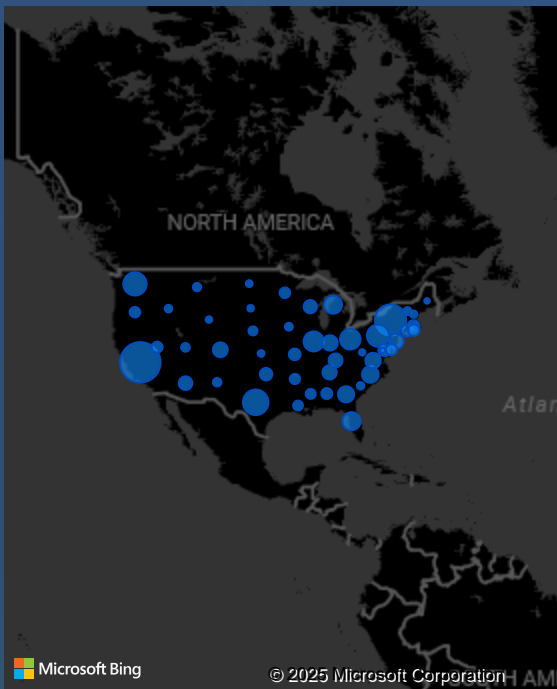
Year ● 2019 ● 2020



## Sales by Category



## Sum of Sales by State



## Sales by Sub-Category

