

## BACHAT GAT ECOMMERCE SALES DASHBOARD

NO of Bachat Gat

40

NO of Product

223

NO of Seller Name

44

Sum of Sale price

123K

Category

All

Sub Category

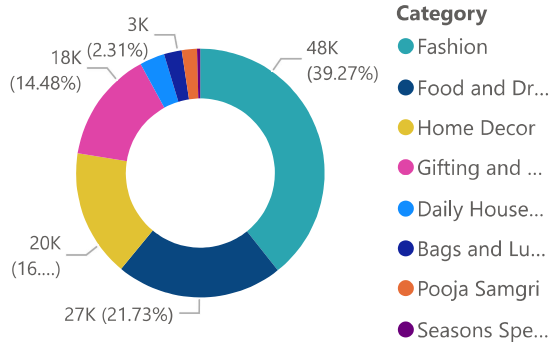
All

CITY

All

Product Name	SKU	Sum of Sale Price
zabhle Baby Clothes	Pieces	150
Women Tote Bag	Pieces	800
Watermelon Keychain	Pieces	90
Wall Frame House	Qty	650
Wall Frame Birds	Qty	250
Wall Frame	Qty	1000
Vibrant Handcrafted Clutch Purse	Qty	500
Veg Pulav Masala	50gm	60
Unique Instant Ragi Healthy Dosa Pre mix	200gm	223
Ultimate Mix Masala Pack of 5	Qty	350
Turtle Keychain	Pieces	150
Tulsi Vrandavan	Pieces	150
Tulsi vakra	Pieces	160
Total		122886

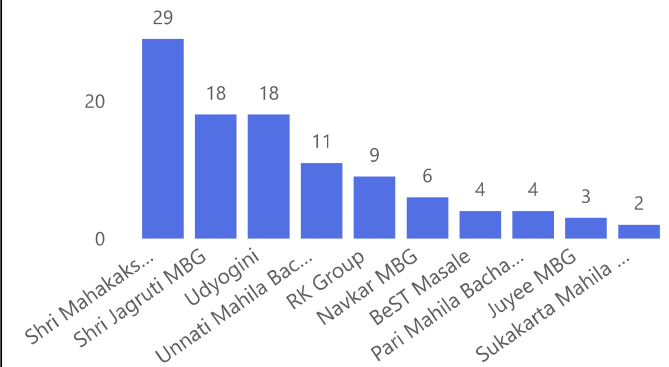
Sum of Sale Price by Category



Sum of Sale Price by Sub Category



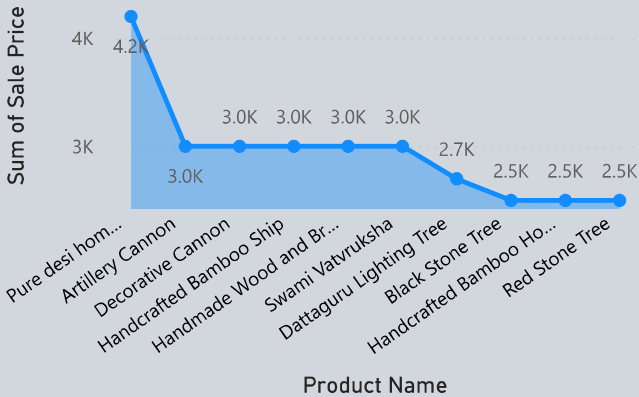
Count of Products by Seller Name



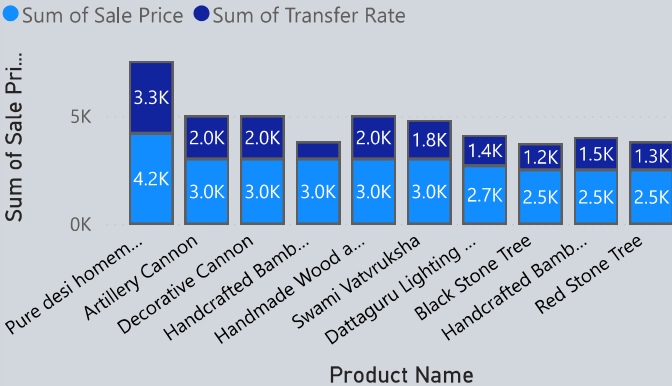
### Profit Margin % by CITY



Sum of Sale Price by Product Name



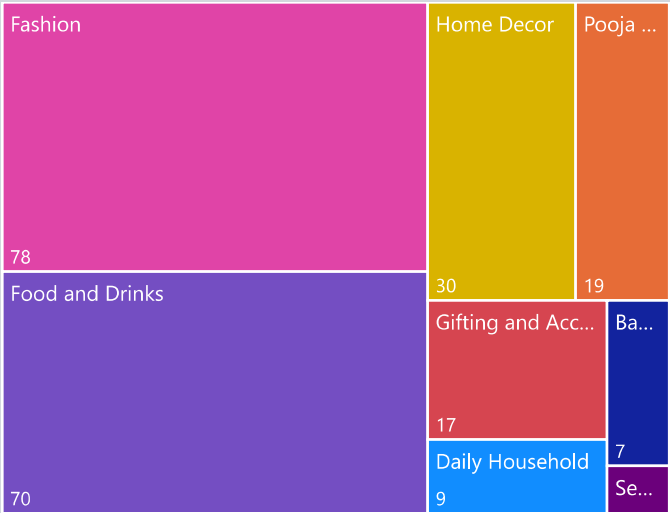
Sum of Sale Price and Sum of Transfer Rate by Product Name



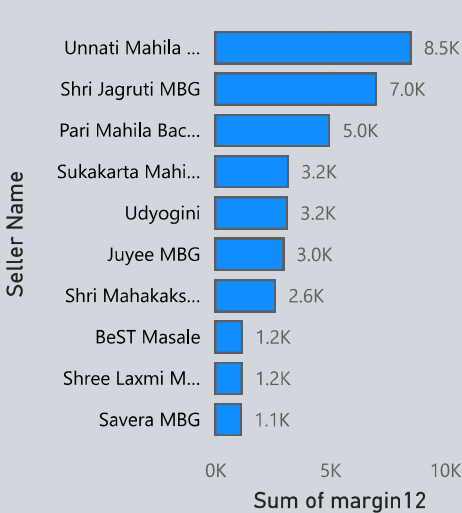
Category wise profit Margin in Percentage

Category	%GT Sum of margin12
Bags and Luggage	1.96%
Daily Household	2.30%
Fashion	47.47%
Food and Drinks	13.12%
Gifting and Accessories	15.88%
Home Decor	16.91%
Pooja Samgri	1.94%
Seasons Specials	0.42%
Total	100.00%

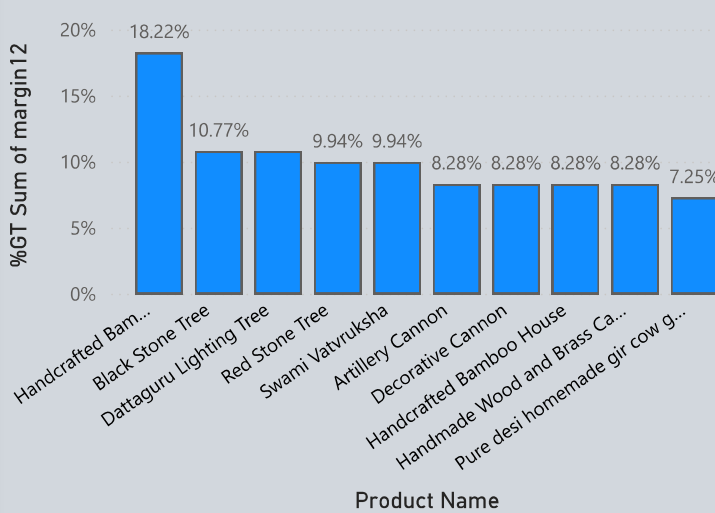
Count of Sub Category by Category



Sum of margin12 by Seller Name



%GT Sum of margin12 by Product Name



Category wise Subcategory ,product name and their sale price

