



Customer Data Analysis

Clothes and Accessories

Location

All

Item Purchased

All

Payment Method

All

 Female

 Male

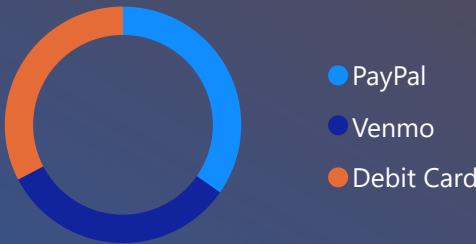
233K

Sum of Purchase Amount (USD)


2000

Total subscribers


Most Used Payment Method




Revenue Genrated By Gender



Promo Code Used on Purchase




Sum of Previous Purchases by Season



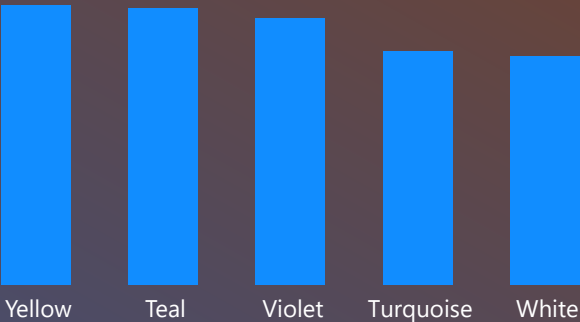
Top 5 Highest Sales Location



Top 4 Highest Rating to category



Top 5 Highest Sold Colours



FLOW CHART FOR SALES DASHBOARD

Gender

Male

Subscription Stat...

No

Category

Clothing

Season

Winter

Frequency of Pur...

Bi-Weekly

Payment Method

