

BlinkIT

Total Sales

1.20M

Avg Sales

141

Total Item

9K

Avg Rating

3.9

Outlet Location Type

All

Outlet Size

All

Item Type

All

Total Sales

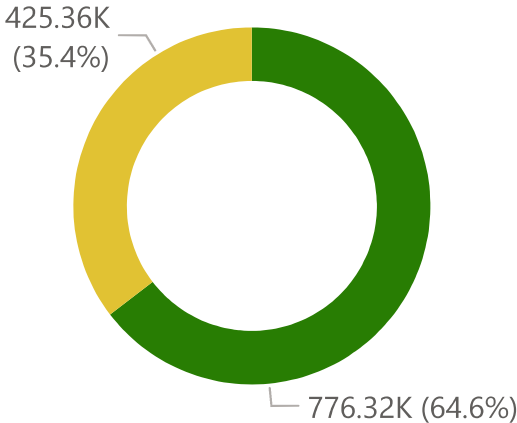
Avg Sales

Total Item

Avg Rating

Fat Content

Low Fat Regular



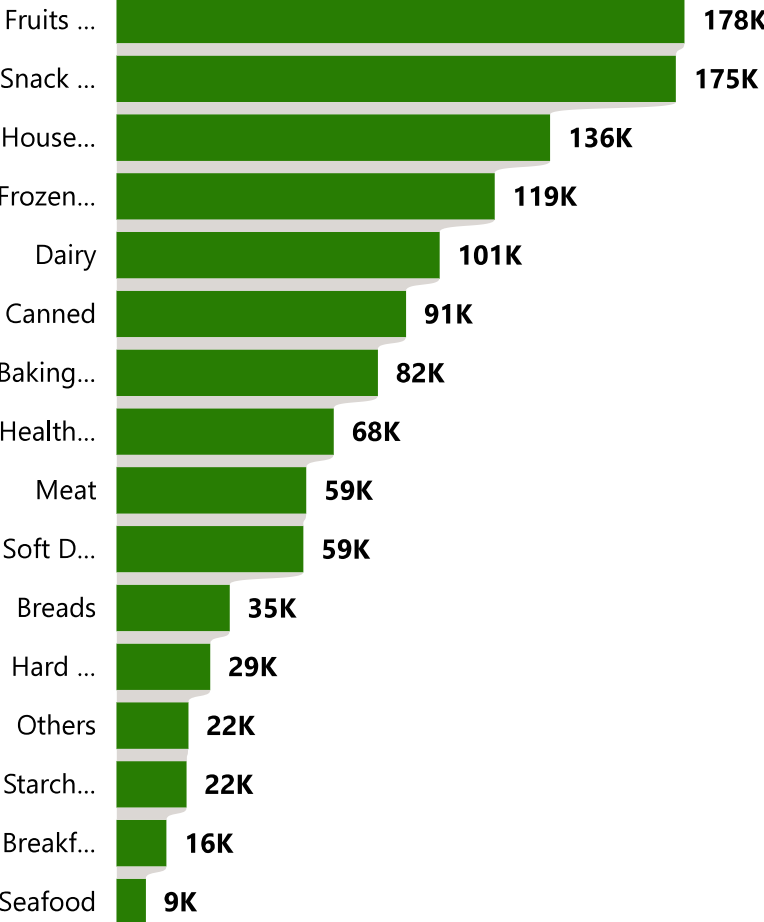
Fat By Outlet

Low Fat Regular

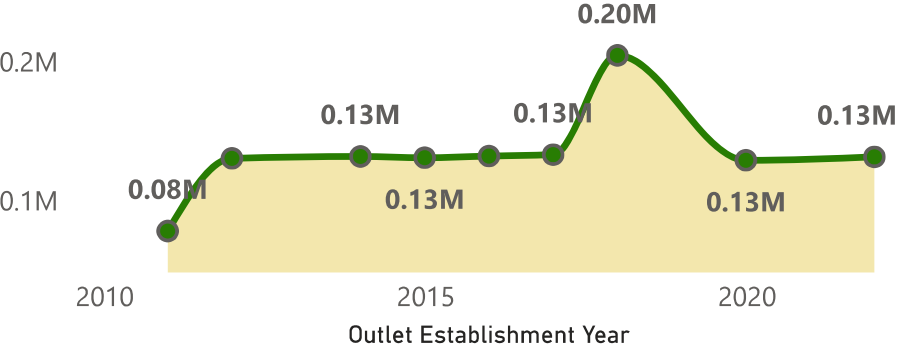


Total Sales

Total Sales by Item Type

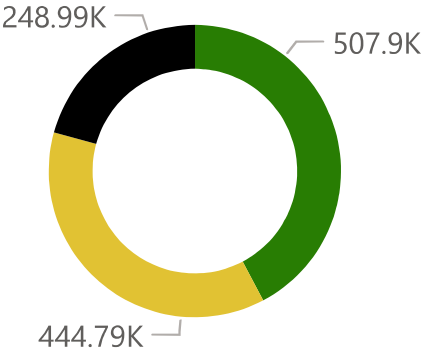


By Year



Fat Content

Medium Small High



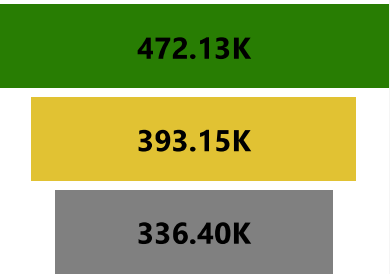
Location Type

100%

Tier 3

Tier 2

Tier 1



71.3%

Outlet Type

Total Sales

Total Item

Avg Sales

Avg Rating

Outlet Type	Total Sales	Total Item	Avg Sales	Avg Rating
Supermarket Type3	1,30,714.67	935	140	3.9
Supermarket Type2	1,31,477.78	928	142	3.9
Supermarket Type1	7,87,549.89	5577	141	3.9
Grocery Store	1,51,939.15	1083	140	3.9