

Credit Card Transaction Report

Q4 Q3 Q2 Q1

Week_Start_Date

All

F M

Revenue

57M

Interest

8.0M

Transacation Amount

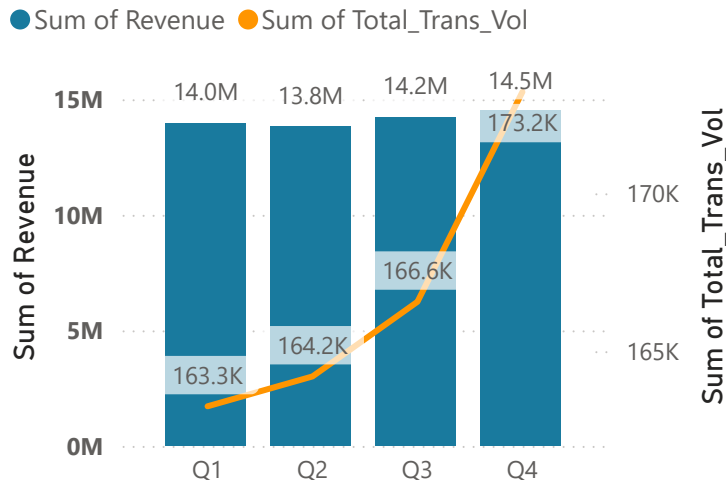
46M

Transcation Count

667K

Card_Category	Sum of Revenue	Sum of Total_Trans_Amt	Sum of Interest_Earned
Platinum	1135608	953314	161629.1
Gold	2533682	2091362	384755.2
Silver	5659109	4647596	821923.0
Blue	47188612	37840749	6614172.6
Total	56517011	45533021	7982479.8

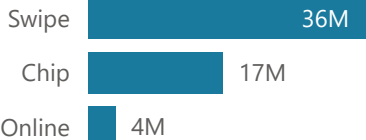
Qtr Revenue Total Transaction count



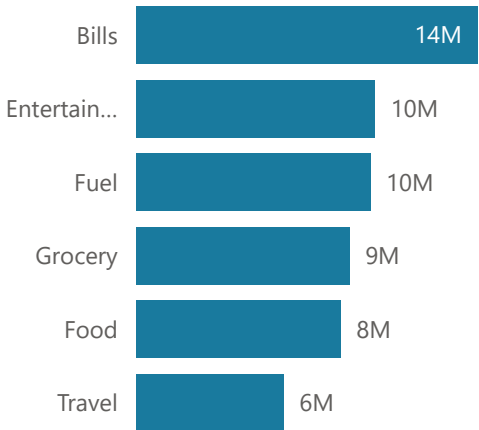
Gold Silver Blue Platin...

Low Med High

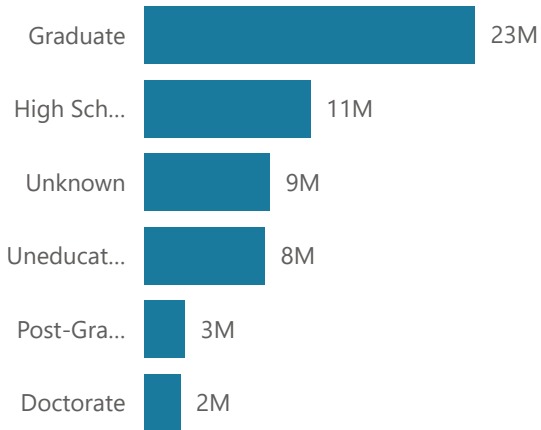
Revenue by Chip



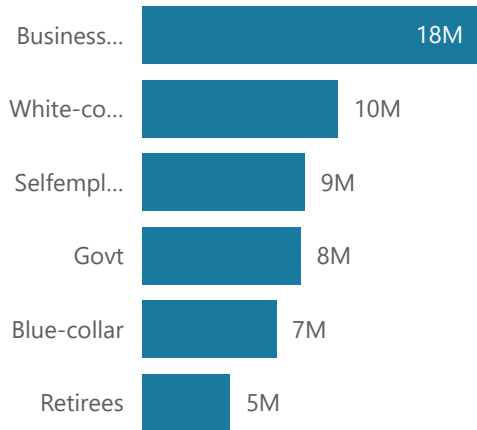
Revenue by Expenditure Type



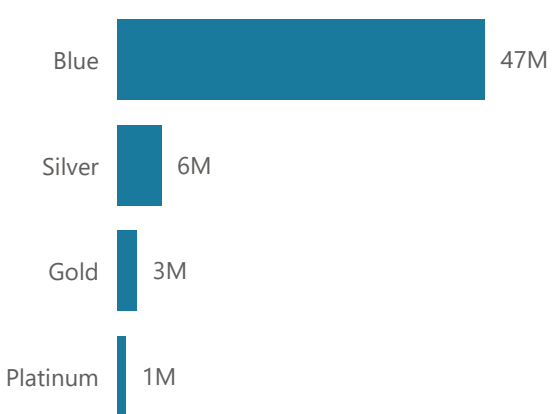
Revenue by Education Level



Revenue by Education Level



Revenue by Card Category



Credit Card Customer Report

Q4

Q3

Q2

Q1

M

F

Week_Start_Date

All

Revenue

57M

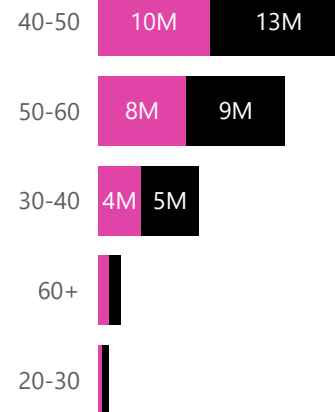
Interest

8.0M

Income

588M

Revenue by Income Group



Gold

Silver

Blue

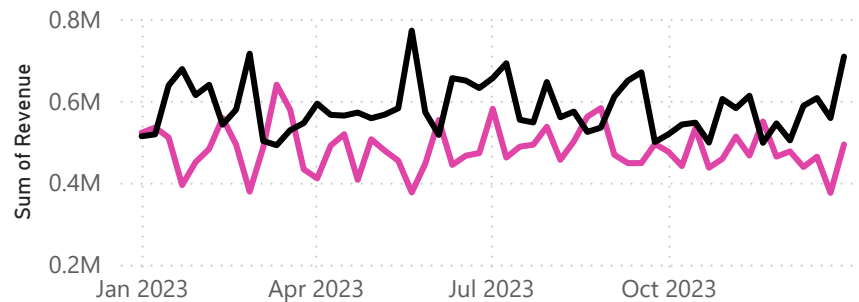
Platin...

Swipe

Onli...

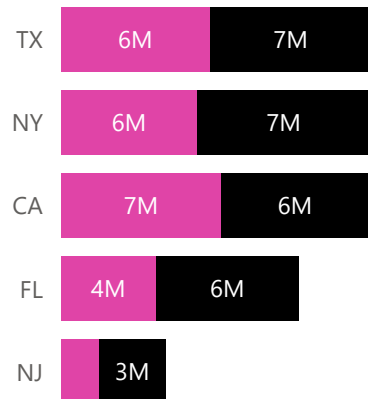
Chip

Revenue by Week

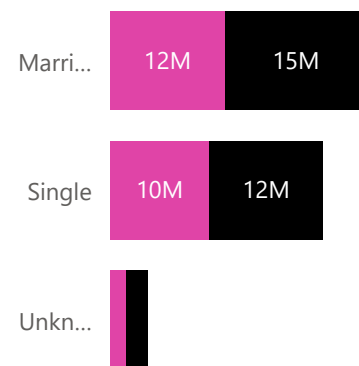


Customer_Job	Sum of Revenue	Sum of Interest_Earned	Sum of Income
Businessman	17697472	2584604.0	190350431
White-collar	10283124	1464690.9	105618475
Selfemployeed	8542826	1141510.4	77659931
Govt	8335534	1182230.8	90834727
Blue-collar	7040606	967751.4	73516911
Retirees	4617448	641692.2	49619308
Total	56517011	7982479.8	587599783

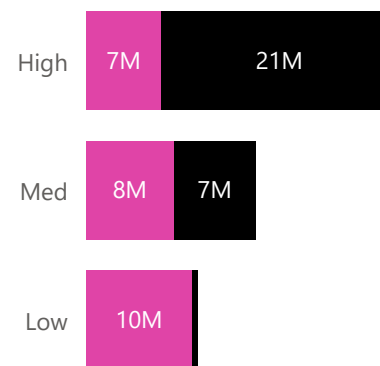
Top 5 States



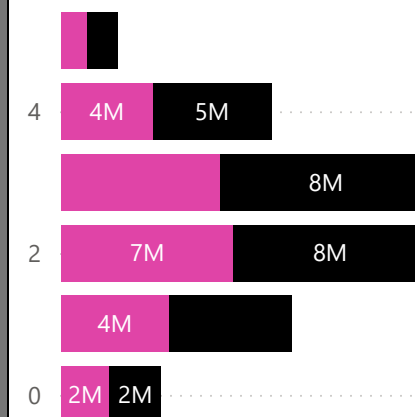
Revenue by Marital Status



Revenue by Income Group



Revenue by no. of dependent



Revenue by Eduaction Level

