

ROAD ACCIDENT ANALYSIS

Road surface

All

Weather Conditions

All

Total CY Casualties

195.74K

-11.9%

Total CY Accidents

144.42K

-11.7%

CY Fatal Casualties

2.9K

-33.3%

CY Serious Casualties

27.05K

-16.2%

CY Slight Casualties

165.84K

-10.6%

Casualties by Vehicles



Agricultural
399



Bike
15610



Bus
6573



Car
155804

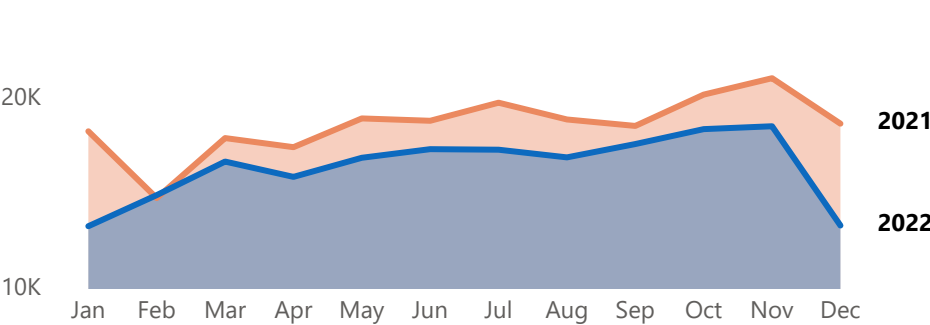


Other
1446

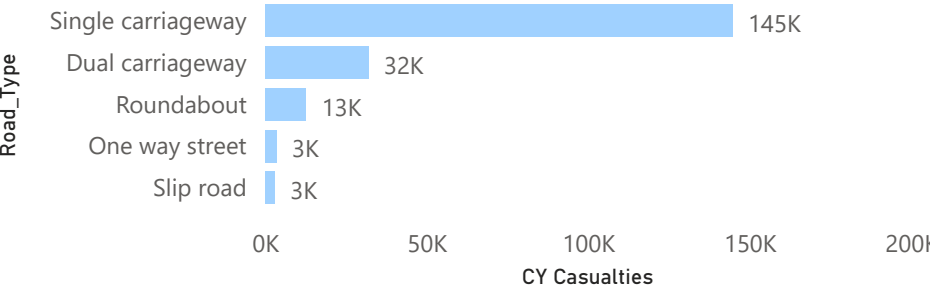


Van
15905

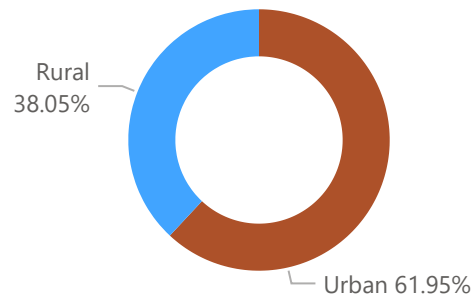
CY Casualties vs PY Casualties



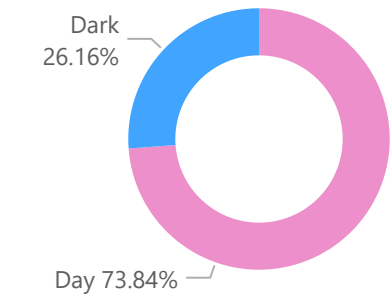
CY Casualties by Road Type



Casualties by Urban/Rural_Area



Casualties by light condition



Casualties by location

