

# Transaction Revenue Report

55M

Total\_Revenue

656K

Total\_Trans\_Vol

10K

Total\_Customer

Blue

Platinum

Gold

Silver

Q1

Q3

Q2

Q4

All



F

M

M

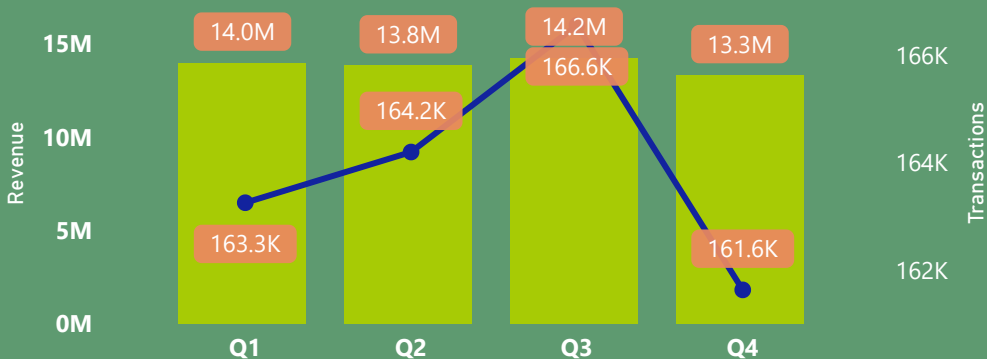
30M

F

25M

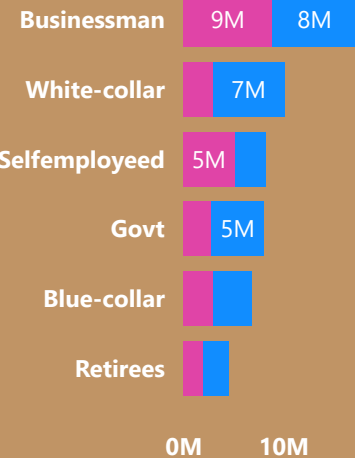
## Revenue & total transaction By Qtr

Sum of Revenue Sum of Total\_Trans\_Vol

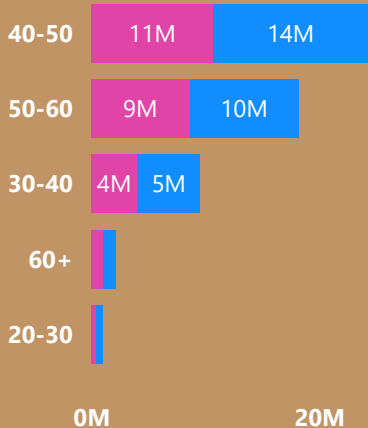


week_days	Sum of Revenue	Previous_week	current_week	WoW Revenue
52	933134	1070439	933134	-12.83%
51	1070439	1026549	1070439	4.28%
50	1026549	980152	1026549	4.73%
49	980152	1008777	980152	-2.84%
48	1008777	1047120	1008777	-3.66%
47	1047120	1078915	1047120	-2.95%

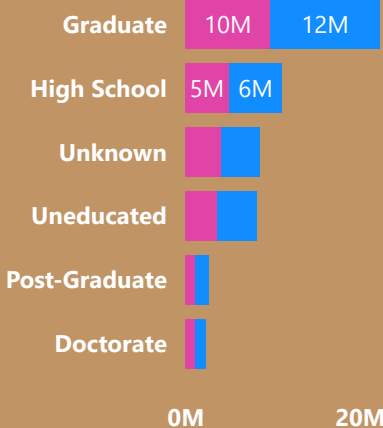
## Revenue by Customer Job




## Revenue by customer age




## Revenue by Education Level



## Revenue by Payment Mode



## Revenue by State



## Revenue by Card Category

