

SEW Dashboard

Landing Page

Summary

Company Wise

Industry

Insight

Q&A

Note:- Click to navigate to
pages



Total Company
343

Average Salary
100.63

Total Locations
200



Note- Salary is in Thousands

Company Name

All

Location

All

Industry

All

Job Title

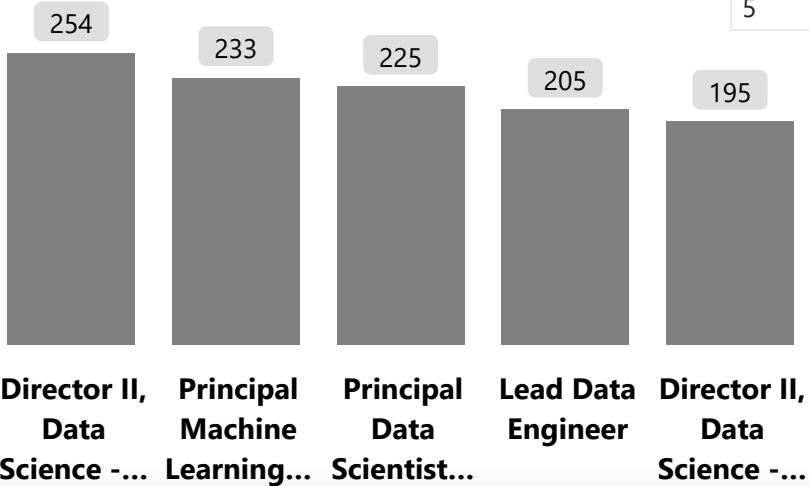
All

Size

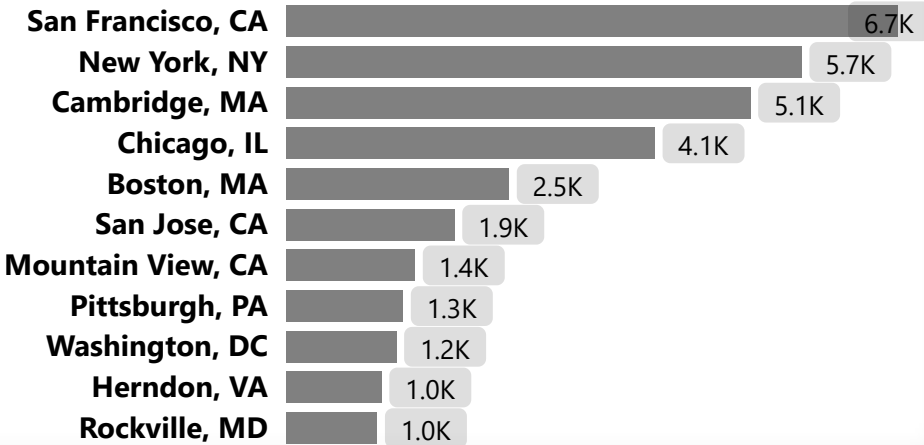
All

Company	Sector	Age	Founded
Takeda Pharmaceuticals	Biotech & Pharmaceuticals	3346	1781
MassMutual	Insurance	2366	1851
Reynolds American	Manufacturing	2030	1875
Pfizer	Biotech & Pharmaceuticals	1197	1849
Liberty Mutual Insurance	Insurance	1080	1912
AstraZeneca	Biotech & Pharmaceuticals	963	1913
The Hanover Insurance Group	Insurance	840	1852
GSK	Biotech & Pharmaceuticals	760	1830
Sartorius	Biotech & Pharmaceuticals	600	1870

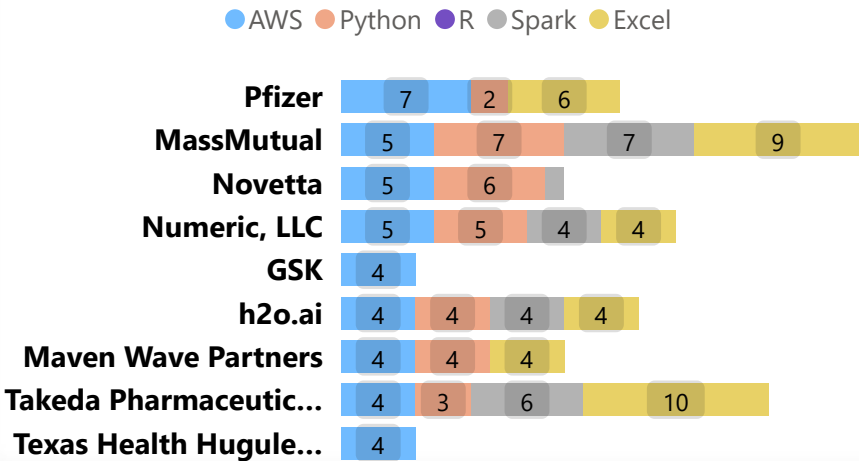
Top 5 Job Title by Avg Salary(In Thousands)



Avg Salary By Location



AWS, Python, R, Spark and Excel by Company



Total Company
343

Average Salary
100.63

Total Locations
200



Note- Salary is in Thousands

Company Name

All

Location

All

Industry

All

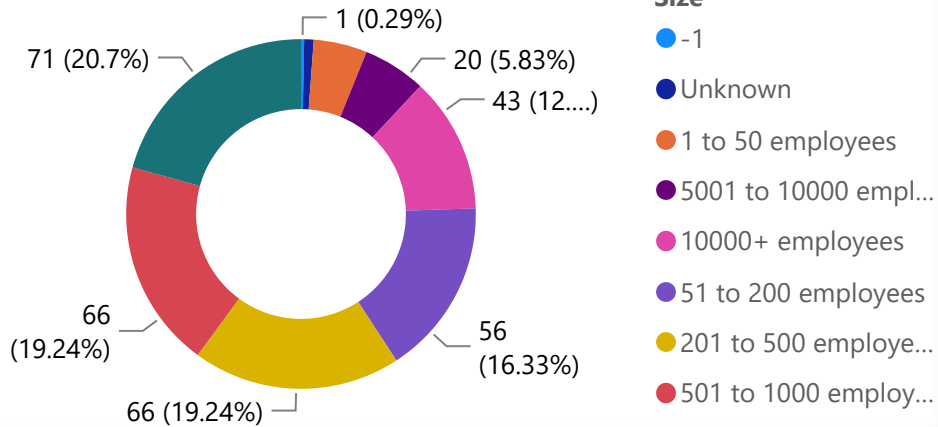
Job Title

All

Size

All

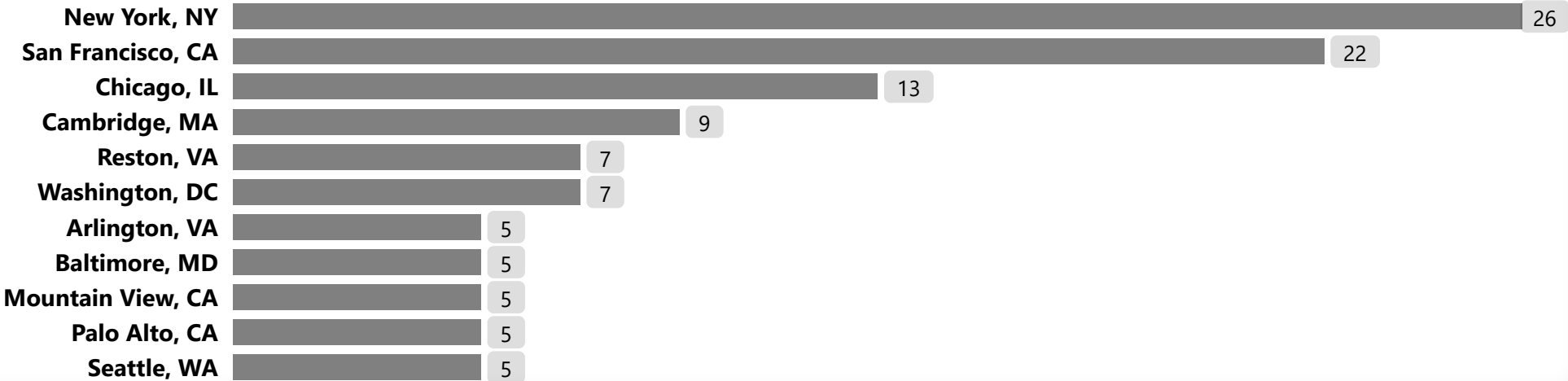
Company's By Size



Max & Min Salary By Company

Sage Intacct	289	176
Gallup	275	200
Grand Rounds	272	171
CA-One Tech Cloud	250	200
The Climate Corporation	238	150
Nektar Therapeutics	231	117
DTCC	228	118
Samsung Research America	228	126

Total Company By Headquarters





Total Company

343

Average Salary

100.63

Total Locations

200



Note- Salary is in Thousands

Avg Salary By Industry & Job Title

Industry	analyst	data engineer	data scientist	director	manager	mle	na
Accounting			113.50				
Advertising & Marketing	122.00	505.00	1,482.50	323.00	175.00		
Aerospace & Defense	311.00	224.00	1,481.50			274.50	185.50
Architectural & Engineering Servic...							202.00
Auctions & Galleries			128.00				
Banks & Credit Unions	276.00		446.50				125.00
Beauty & Personal Accessories Sto...	85.50						
Biotech & Pharmaceuticals	145.00	703.00	4,269.00	452.00	96.50	266.00	6,586.50
Brokerage Services	173.00		85.00				
Colleges & Universities	123.00		332.00			843.50	344.50
Computer Hardware & Software	703.50	1,563.50	2,761.00		184.50	482.50	1,101.50
Construction							79.50
Total	6,717.50	12,444.50	32,690.00	2,360.50	1,848.50	2,781.50	14,675.50

Avg Salary By Industry & Size

Industry	1 to 50 employees	10000+ employees	1001 to 5000 employees	201 to 500 employees	5001 to 10000 employees	501 to 1000 e
Accounting	113.50					
Advertising & Marketing	83.50		667.50	991.50		
Aerospace & Defense	100.50	979.50	296.50	217.00	331.50	
Architectural & Engineering Services				60.50		
Auctions & Galleries			128.00			
Banks & Credit Unions		125.00	319.00	100.50		
Beauty & Personal Accessories Sto...						
Biotech & Pharmaceuticals	143.50	5,818.00	1,516.50	2,610.50	432.00	
Brokerage Services			258.00			
Colleges & Universities		121.00		123.00		
Computer Hardware & Software		1,186.00	1,360.50	628.00	903.50	
Total	3,073.00	14,590.00	13,937.50	11,641.50	7,338.00	1

Total Company
343

Average Salary
100.63

Total Locations
200



Note- Salary is in Thousands

Company Name

All

Location

All

Industry

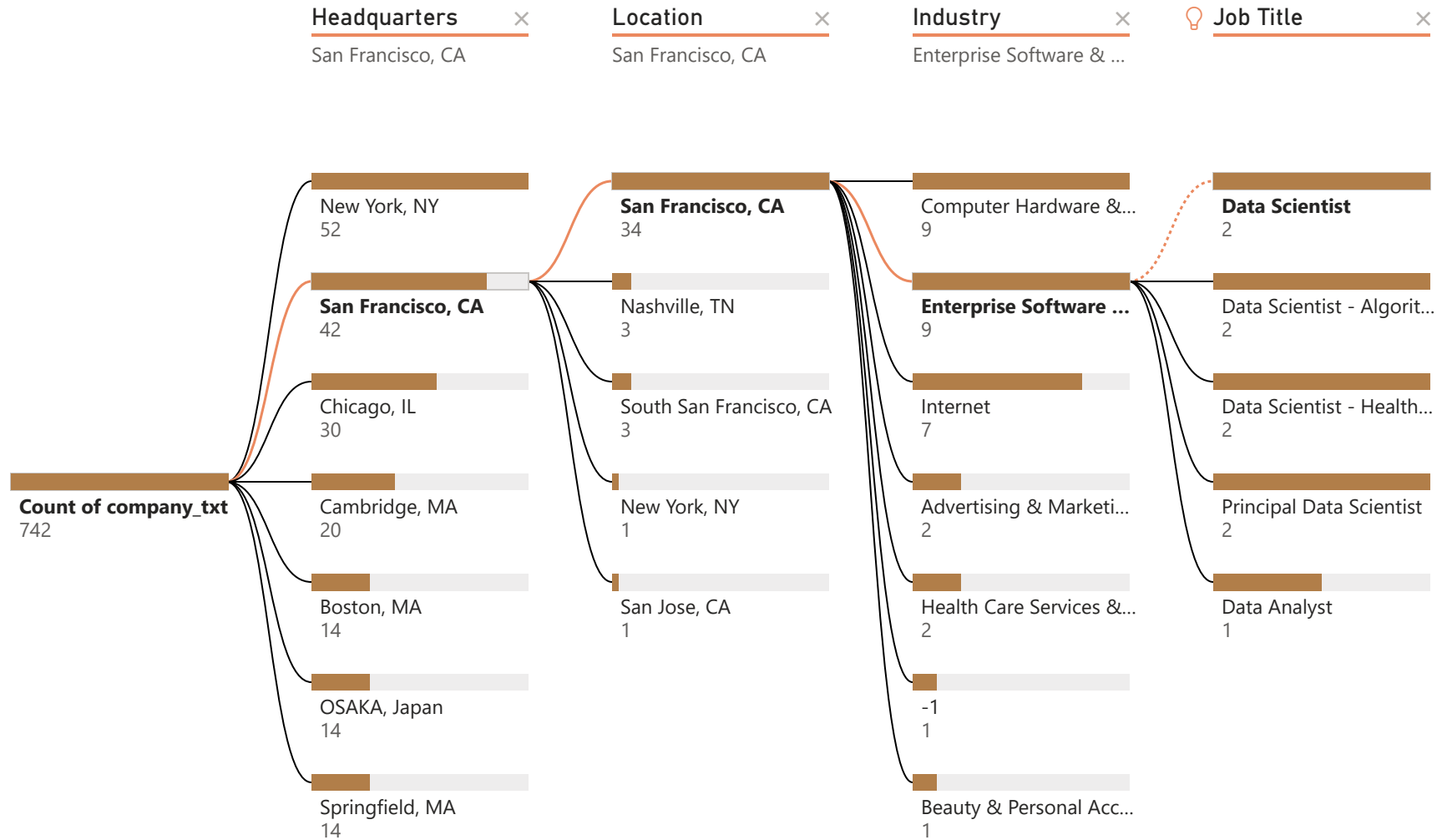
All

Job Title

All

Size

All





Total Company

343

Average Salary

100.63

Total Locations

200



Note- Salary is in Thousands

Company Name

All

Location

All

Industry

All

Job Title

All

Size

All

top eda data avg salary by lookup company name

