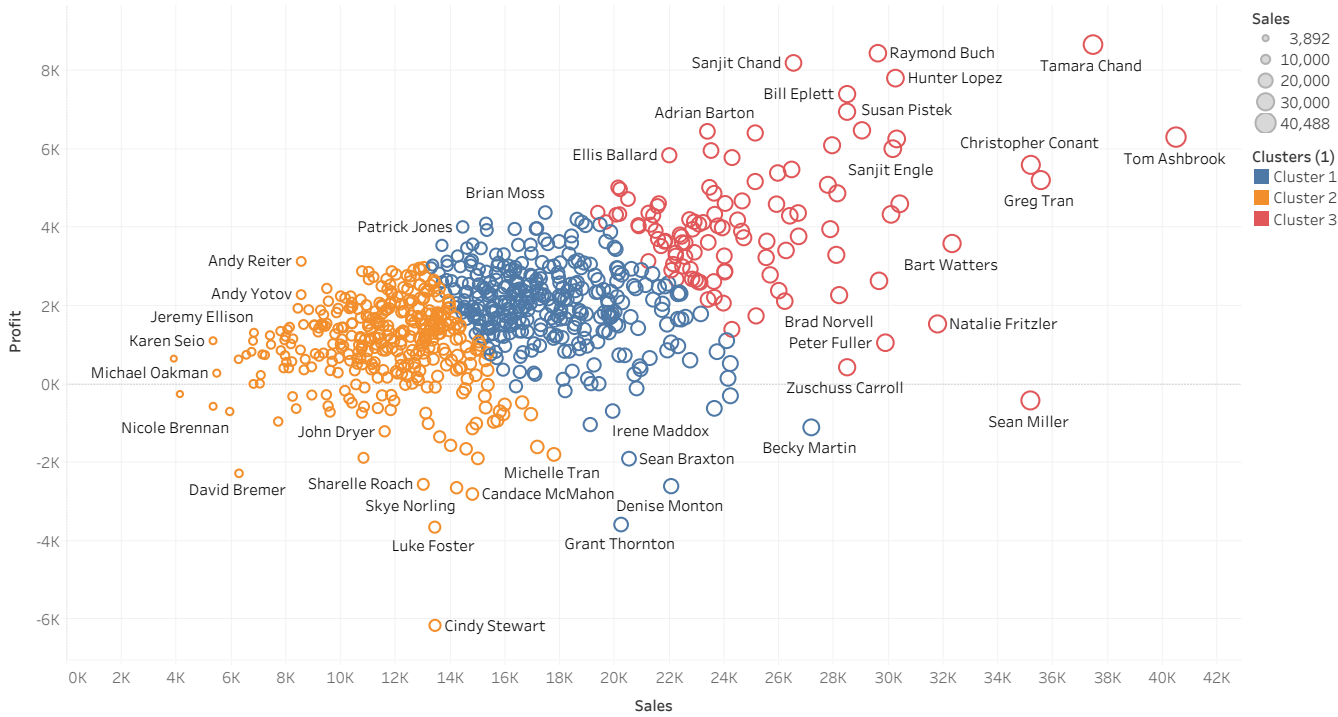


BDAT 1006 DASHBOARD



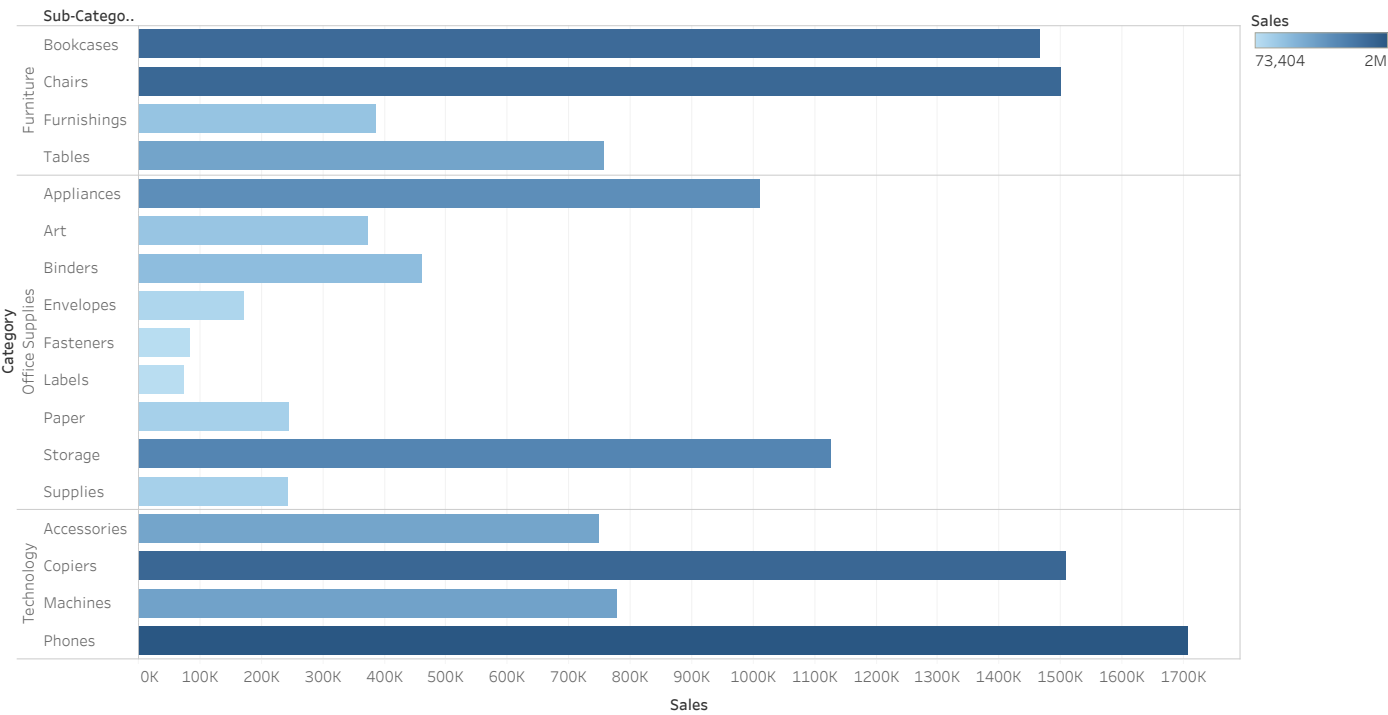
Sum of Sales vs. sum of Profit. Color shows details about Clusters (1). Size shows sum of Sales. The marks are labeled by Customer Name. The view is filtered on sum of Sales and sum of Profit. The sum of Sales filter keeps non-Null values only. The sum of Profit filter keeps non-Null values only.

Summary of measures

Sub-Catego..		Discount	Profit	Quantity	Sales
Furniture	Bookcases	\$370.7	\$161,924.42	8,310	\$1,466,572.2
	Chairs	\$560.1	\$140,396.27	12,336	\$1,501,681.8
	Furnishings	\$478.9	\$46,967.43	11,225	\$385,578.3
	Tables	\$250.3	(\$64,083.39)	3,083	\$757,041.9
Office Supplies	Appliances	\$248.7	\$141,680.59	6,078	\$1,011,064.3
	Art	\$573.1	\$57,953.91	16,301	\$372,092.0
	Binders	\$1,102.5	\$72,449.85	21,429	\$461,911.5
	Envelopes	\$320.8	\$29,601.12	8,380	\$170,904.3
	Fasteners	\$340.2	\$11,525.42	8,390	\$83,242.3
	Labels	\$313.9	\$15,010.51	9,322	\$73,404.0
	Paper	\$387.3	\$59,207.68	12,822	\$244,291.7
	Storage	\$700.5	\$108,461.49	16,917	\$1,127,085.9
	Supplies	\$310.2	\$22,583.26	8,543	\$243,074.2
Technology	Accessories	\$370.5	\$129,626.31	10,946	\$749,237.0
	Copiers	\$260.4	\$258,567.55	7,454	\$1,509,436.3
	Machines	\$252.0	\$58,867.87	4,906	\$779,060.1
	Phones	\$489.6	\$216,717.01	11,870	\$1,706,824.1

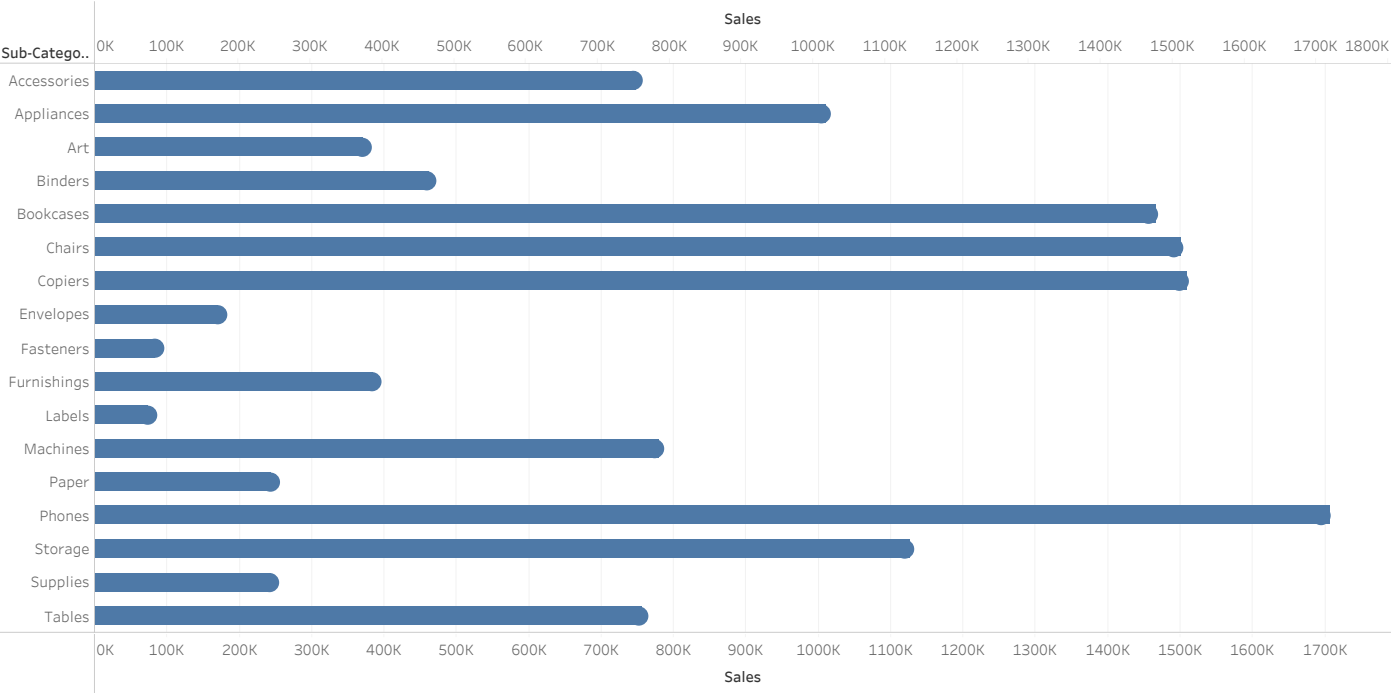
Discount, Profit, Quantity and Sales broken down by Category and Sub-Category. The view is filtered on Category and Sub-Category. The Category filter keeps Null, Furniture, Office Supplies and Technology. The Sub-Category filter excludes Null.

Sales by department



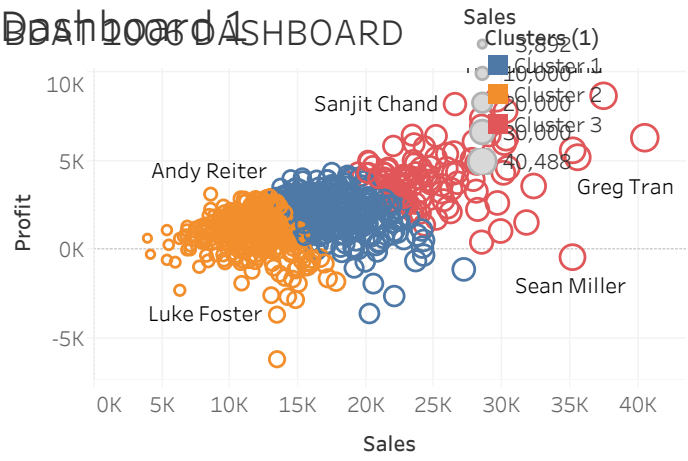
Sum of Sales for each Sub-Category broken down by Category. Color shows sum of Sales. The view is filtered on Category and Sub-Category. The Category filter keeps Null, Furniture, Office Supplies and Technology. The Sub-Category filter excludes Null.

Sheet 4



Sum of Sales and sum of Sales for each Sub-Category. The view is filtered on sum of Sales, which ranges from 73,404 to 1,706,824.

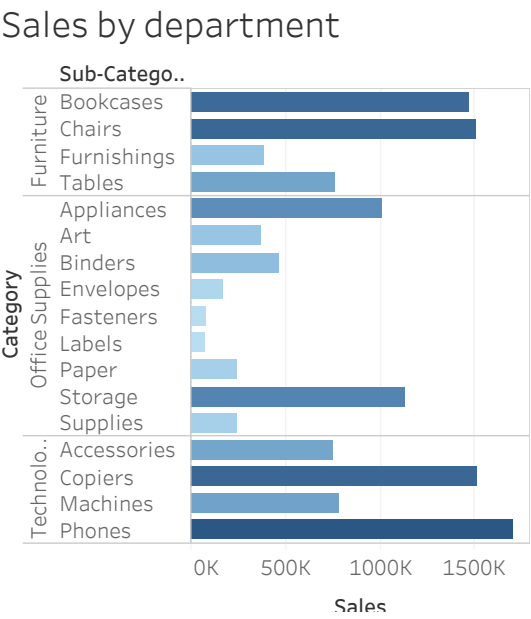
Dashboard 1



Summary of measures

	Sub-Cate..	Discount	Profit	Quantity
Furniture	Bookcases	\$370.7	\$161,924.42	8,310
	Chairs	\$560.1	\$140,396.27	12,336
	Furnishi..	\$478.9	\$46,967.43	11,225
	Tables	\$250.3	(\$64,083.39)	3,083
Office Supplies	Applianc..	\$248.7	\$141,680.59	6,078
	Art	\$573.1	\$57,953.91	16,301
	Binders	\$1,102.5	\$72,449.85	21,429
	Envelopes	\$320.8	\$29,601.12	8,380
	Fasteners	\$340.2	\$11,525.42	8,390
	Labels	\$313.9	\$15,010.51	9,322
	Paper	\$387.3	\$59,207.68	12,822
	Storage	\$700.5	\$108,461.49	16,917
	Supplies	\$310.2	\$22,583.26	8,543
	Accessor..	\$370.5	\$129,626.31	10,946
Technolo..	Copiers	\$260.4	\$258,567.55	7,454
	Machines	\$252.0	\$58,867.87	4,906
	Phones	\$489.6	\$216,717.01	11,870

Sales by department



Sheet 4

