

Years

2019

2020

127.41M

Total Revenue

39.04K

Average Revenue

3264

Total Transaction

3264

Total Country

Quarter

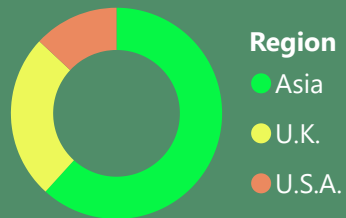
QTR 1

QTR 2

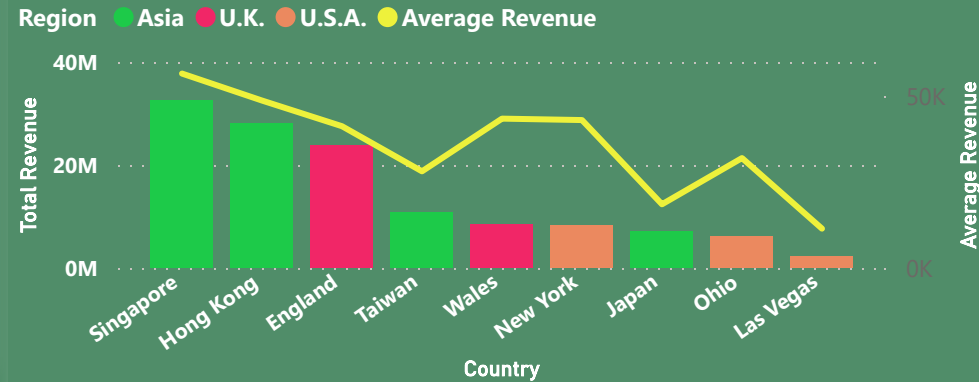
QTR 3

QTR 4

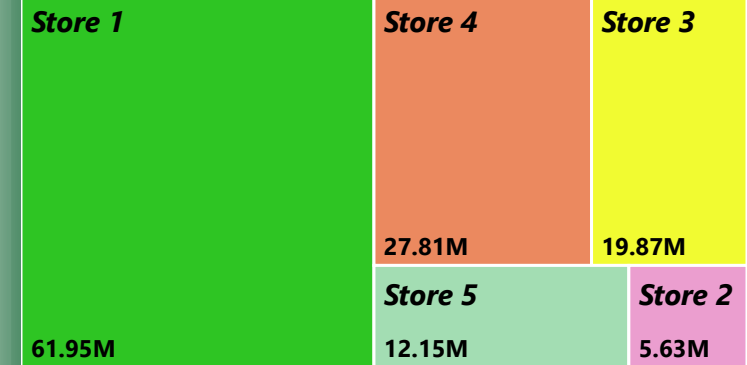
Rank

Store
1Store
2Store
3Store
4Total Revenue by
Region

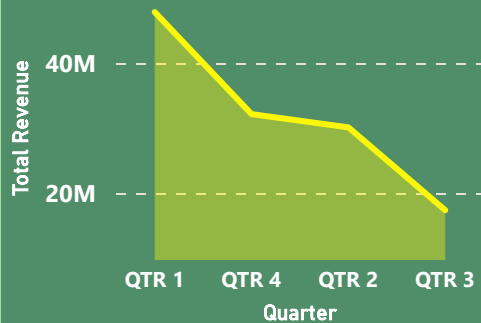
Total Revenue and Average Revenue by Country and Region



Total Revenue by Store



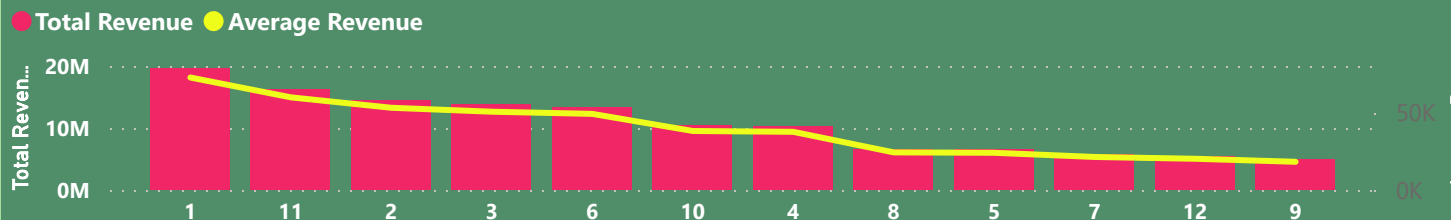
Total Revenue by Quarter



Total Revenue by Products and Rank



Total Revenue and Average Revenue by Month



Sales Reps	Total Transaction	Total Revenue	Average Revenue
Aaron C.	192	21,63,330.71	
Andrew T.	192	2,09,20,686.97	
Bryan K.	192	82,73,187.89	
Claire P.	192	69,30,946.28	
Dennis C.	192	86,49,488.06	
Edson L.	192	34,53,300.71	
Emma J.	192	22,00,990.77	
George C.	192	61,47,842.04	
Jansen B.	192	1,37,43,773.06	
Jason W.	192	83,13,976.45	
Louis N.	192	1,90,08,610.84	
Michelle L.	192	33,84,749.78	
Simon W.	192	31,12,132.04	
Total	3264	12,74,14,058.93	