

Credit Card Transaction Report

Revenue

55M

Transaction

Amount

45M

Transaction

Volume

656K

Interest

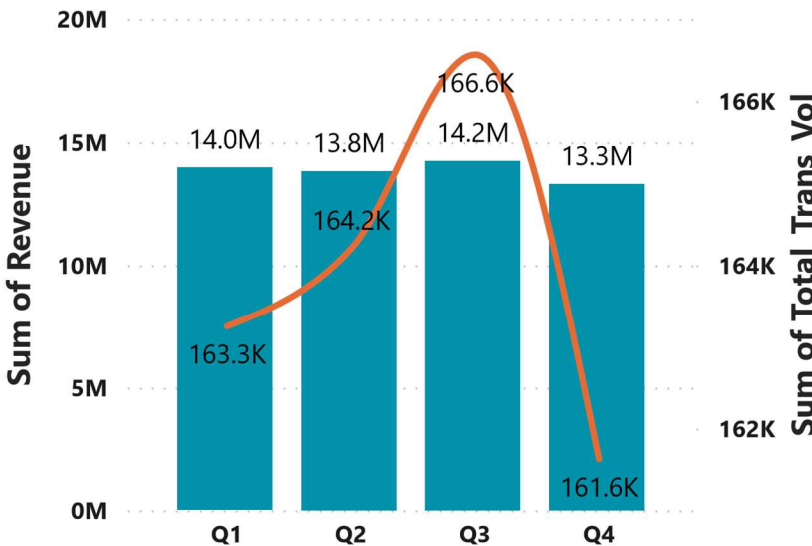
Earned

8M

Card_Category	Sum of Revenue	Sum of Total_Trans_Amt	Sum of Interest_Earned
Blue	46139398	36957875	6495888
Silver	5586332	4586746	812081
Gold	2454072	2024078	373784
Platinum	1135608	953314	161629
Total	55315410	44522013	7843382

QTR Revenue and Total Trans Vol

Sum of Revenue Sum of Total_Trans_Vol



Week_Start_Date

All

F

M

Silver

Blue

Gold

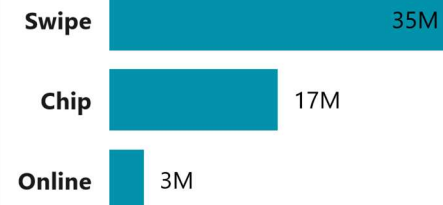
Platinum

Low

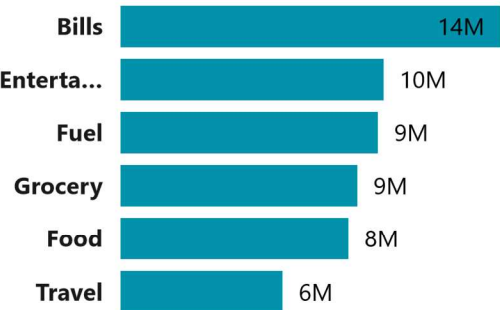
Med

High

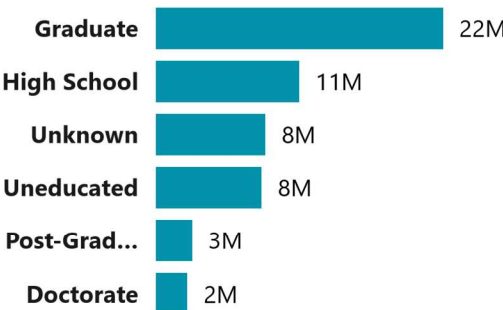
Revenue by Use Chip



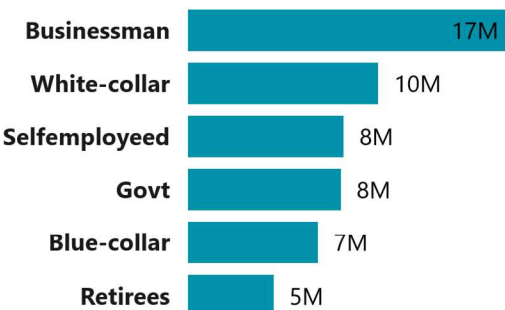
Revenue by Expenditure Type



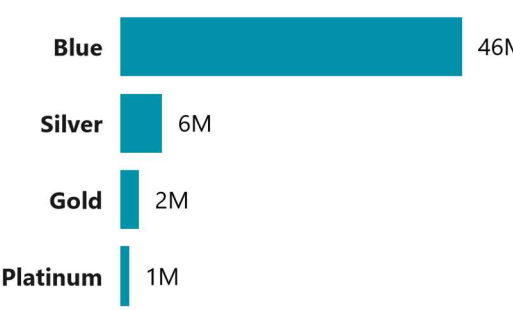
Revenue by Education Level



Revenue by Customer Job



Revenue by Card Category



Credit Card Customer Report

M

30M

F

25M

Week_Start_Date

All

Revenue

55M

Income

576M

Interest

8M

CSS

3.19

Q4

Q3

Q2

Q1

Silver

Blue

Gold

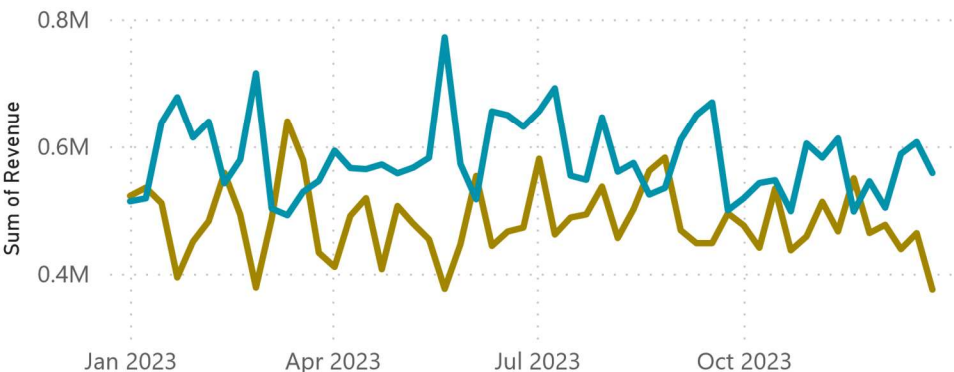
Platinum

Swipe

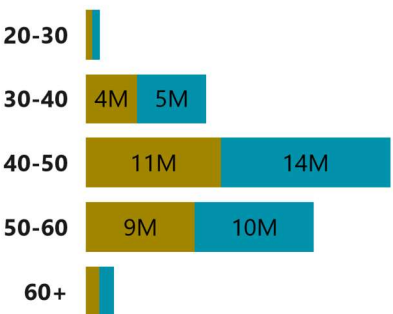
Online

Chip

Revenue by Week

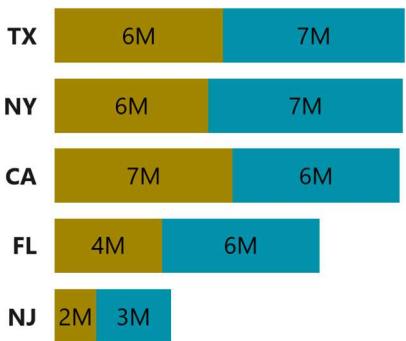


Revenue by AgeGroup

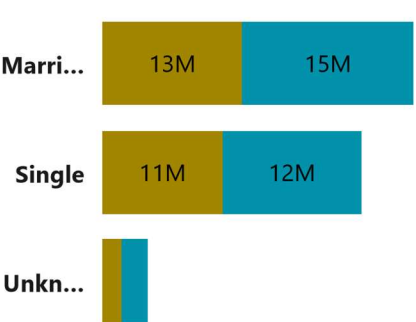


Customer_Job	Sum of Revenue	Sum of Income	Sum of Interest_Earned
Businessman	17387832	186959919	2539390
White-collar	10114656	103930055	1441074
Govt	8111701	88773989	1160016
Selfemployed	8261758	75313288	1119742
Blue-collar	6904279	72262158	952801
Total	55315410	575914439	7843382

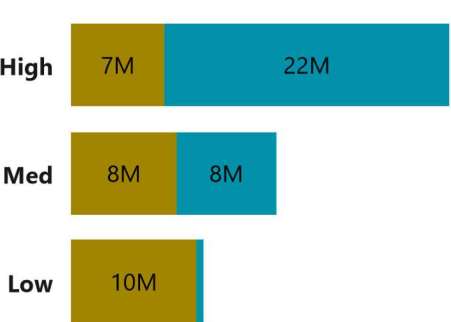
Top 5 States



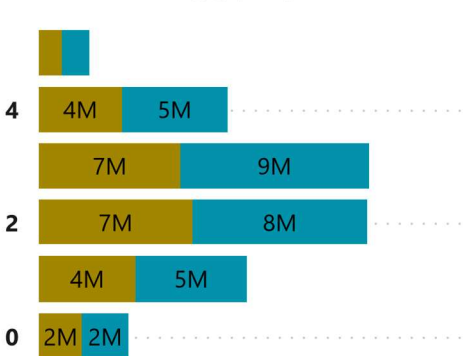
Revenue by Marital Status



Revenue by IncomeGroup



Revenue by Dependent Count



Revenue by Education Level

