

Revenue

1.69bn

↑ 0.00

RevPAR

7,337

↑ 0.00

DSRN

2,528

→ 0.00

Occupancy %

57.8%

↑ 0.00

ADR

12.70K

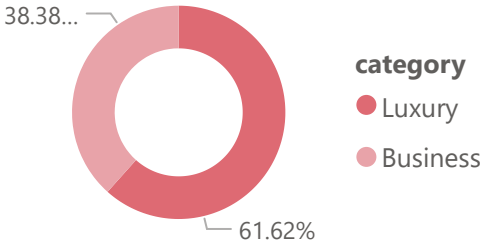
↑ 0.00

Realisation %

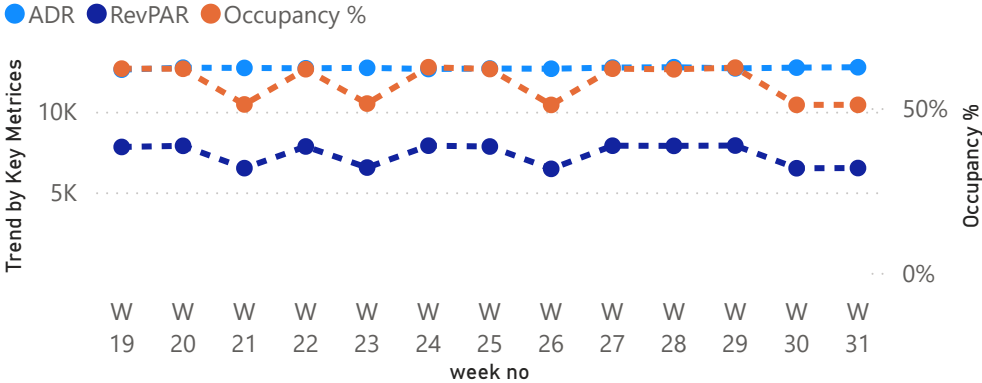
70.1%

↓ 0.00

% Revenue by category

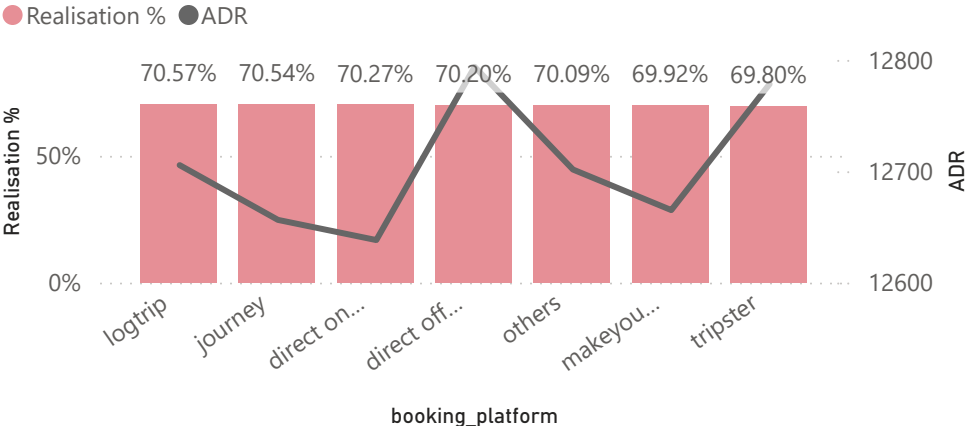


Trend by key Metrics



day_type	RevPAR	Occupancy %	ADR	Realisation %
weekday	7,083	55.8%	12682	69.9%
weekend	7,972	62.6%	12725	70.6%
Total	7,337	57.8%	12696	70.1%

Realisation % and ADR by Platform



propert y_id	property_na me	Revenue	RevPAR	Occupan cy %	ADR	DSRN	DBRN	DURN	Realisati on %	Cancellati on %	Average Rating
16559	Atliq Exotica	117M	10,629	65.85%	16141	121	80	56	70.39%	24.63%	4.32
18562	Atliq Bay	68M	6,216	65.81%	9446	121	80	56	70.20%	24.68%	4.31
16563	Atliq Palace	88M	8,269	66.25%	12480	117	78	54	70.02%	25.19%	4.27
18560	Atliq City	60M	6,068	66.07%	9185	109	72	51	70.91%	24.13%	4.26
18561	Atliq Blu	55M	5,679	65.46%	8676	107	70	49	70.36%	24.27%	4.25
17563	Atliq Palace	100M	10,592	66.13%	16016	104	69	49	70.67%	24.38%	4.29
17559	Atliq Exotica	93M	10,107	66.09%	15293	101	67	47	70.81%	24.04%	4.32
17560	Atliq City	87M	7,763	53.07%	14629	123	65	45	69.51%	25.12%	3.04
19560	Atliq City	81M	8,965	65.53%	13680	99	65	45	69.00%	26.46%	4.28
19562	Atliq Bay	81M	9,312	65.66%	14183	96	63	44	70.47%	24.29%	4.28
19561	Atliq Blu	72M	6,774	53.25%	12722	117	62	43	69.80%	24.64%	3.08
19563	Atliq Palace	68M	6,768	53.42%	12670	110	59	41	69.50%	25.36%	3.02
18559	Atliq Exotica	47M	4,061	44.57%	9111	128	57	40	70.57%	24.33%	2.33
17561	Atliq Blu	73M	9,447	66.19%	14271	85	56	39	70.14%	24.41%	4.30
17558	Atliq Grands	74M	7,953	53.60%	14839	102	55	38	69.91%	25.67%	3.05
Total		1688M	7,337	57.79%	12696	2,528	1,461	1,025	70.14%	24.84%	3.62