

Total Trips426K

Distance Travelled (km)8.1M

Avg Trip Distance (Km)19.13

Avg Fare Per Trip₹ 254.02

Average Fare Per (Km)₹ 13.28

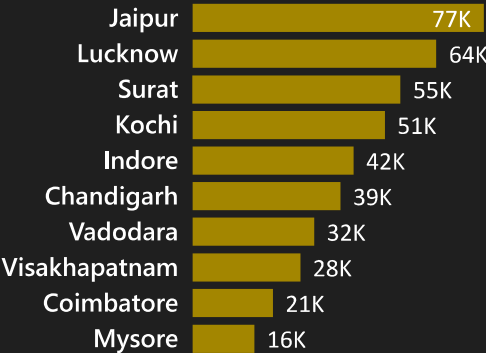
Average Driver Rating7.83

Revenue₹ 108.19M

Pricing Efficiency Performance By

city_name	Avg Fare Per Trip	Avg Trip Distance(Km )	Average Fare Per (Km)	Revenue
Jaipur	₹ 483.92	30.02	₹ 16.12	₹ 3,72,07,497.00
Kochi	₹ 335.25	24.07	₹ 13.93	₹ 1,69,97,596.00
Chandigarh	₹ 283.69	23.52	₹ 12.06	₹ 1,10,58,401.00
Visakhapatnam	₹ 282.67	22.55	₹ 12.53	₹ 80,18,282.00
Mysore	₹ 249.71	16.50	₹ 15.14	₹ 40,54,745.00
Indore	₹ 179.84	16.50	₹ 10.90	₹ 76,35,228.00
Coimbatore	₹ 166.98	14.98	₹ 11.15	₹ 35,23,992.00
Lucknow	₹ 147.18	12.51	₹ 11.76	₹ 94,63,551.00

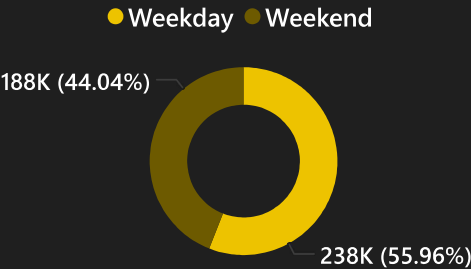
Trip Distribution By City



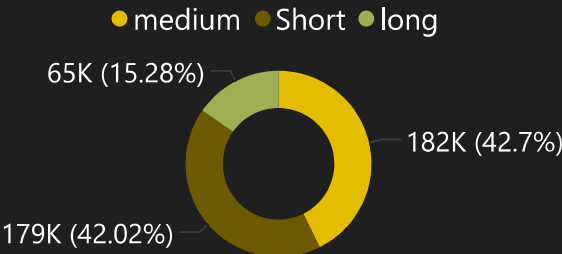
Monthly Trip Trend




Trip Distribution By Day Type



Trip Distribution By Category



Avg Driver Rating By City



New Passengers

177K

Total Passengers

238K

Repeat Passengers

61K

Avg Passengers Rating

7.66

Repeat Passengers Rate

25.73%

Repeat Passenger Rate By Trip Frequency

city_name	10-Trips	2-Trips	3-Trips	4-Trips	5-Trips	6-Trips	7-Trips	8-Trips	9-Trips
Chandigarh	1.79%	32.31%	19.25%	15.74%	12.21%	7.42%	5.48%	3.47%	2.33%
Coimbatore	1.22%	11.21%	14.82%	15.56%	20.62%	17.64%	10.47%	6.15%	2.31%
Indore	1.51%	34.34%	22.69%	13.40%	10.34%	6.85%	5.24%	3.26%	2.38%
Jaipur	0.97%	50.14%	20.73%	12.12%	6.29%	4.13%	2.52%	1.90%	1.20%
Kochi	0.81%	47.67%	24.35%	11.81%	6.48%	3.91%	2.11%	1.65%	1.21%
Lucknow	1.10%	9.66%	14.77%	16.20%	18.42%	20.18%	11.33%	6.43%	1.91%
Mysore	0.47%	48.75%	24.44%	12.73%	5.82%	4.06%	1.76%	1.42%	0.54%
Surat	1.35%	9.76%	14.26%	16.55%	19.75%	18.45%	11.89%	6.24%	1.74%
Vadodara	1.61%	9.87%	14.17%	16.52%	18.06%	19.08%	12.86%	5.78%	2.05%
Visakhapatnam	0.92%	51.25%	24.96%	9.98%	5.44%	3.19%	1.98%	1.39%	0.88%

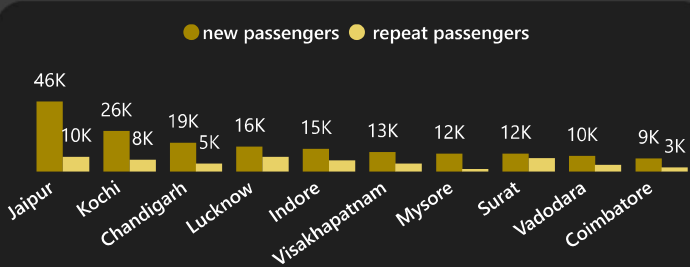
Avg Passenger Rate By City

Mysore	8.7
Jaipur	8.6
Kochi	8.5
Visakhapatnam	8.4
Chandigarh	8.0
Coimbatore	7.9
Indore	7.8
Vadodara	6.6
Lucknow	6.5
Surat	6.4

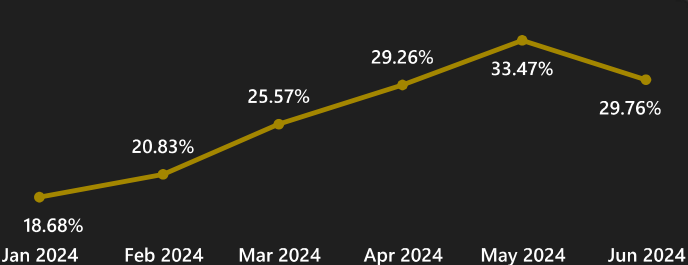
Repeat Passenger Rate By City

Surat	42.63%
Lucknow	37.12%
Indore	32.68%
Vadodara	30.03%
Visakhapatnam	28.61%
Coimbatore	23.05%
Kochi	22.40%
Chandigarh	21.14%
Jaipur	17.43%
Mysore	11.23%

New vs Repeat Passenger By City



Monthly Repeat Passenger Rate Trend



Total Trip

72.54K

Target: 70.50K (+2.9%)

New Passenger

24.18K

Target: 25.00K (-3.27%)

Total Passenger

36K

Revenue

18.0M

Repeat Passenger Rate

33.47%

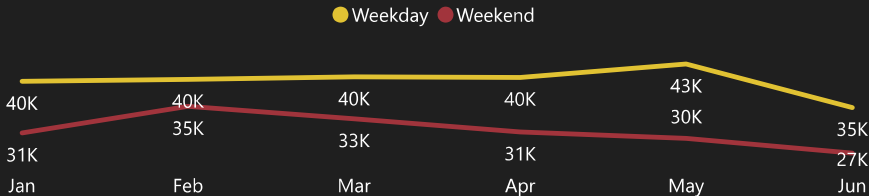
Total Trip Distance

1.4M

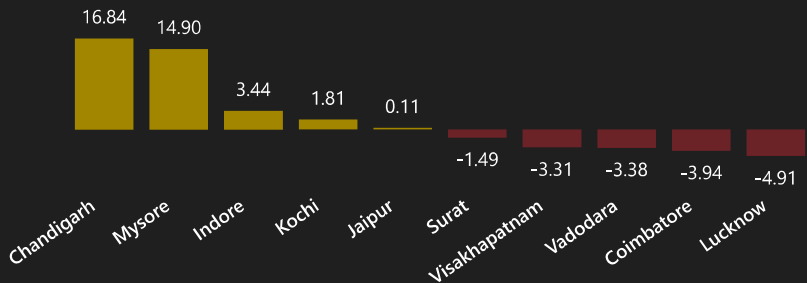
Monthly City Level Trip Target

city_name	month_name	Total_trip	total_target_trips	trip diff	trip status
Chandigarh	May	6620	6000.00	10.33%	Above Target
Coimbatore	May	3550	3500.00	1.43%	Above Target
Indore	May	7787	7500.00	3.83%	Above Target
Jaipur	May	11475	9500.00	20.79%	Above Target
Kochi	May	10014	9000.00	11.27%	Above Target
Lucknow	May	9705	11000.00	-11.77%	Below Target
Mysore	May	3007	2500.00	20.28%	Above Target
Surat	May	9774	10000.00	-2.26%	Below Target
Vadodara	May	5799	6500.00	-10.78%	Below Target
Visakhapatnam	May	4812	5000.00	-3.76%	Below Target

Monthly Trip Trend By Day Type



Monthly Revenue Growth Rate By City



Highest and Lowest New Passenger By City

city_name	total_new_passenger	city category
Jaipur	5332	Top 3
Kochi	4369	Top 3
Chandigarh	2730	Top 3
Indore	2028	
Visakhapatnam	1939	
Mysore	1921	
Lucknow	1825	
Surat	1611	Bottom 3
Vadodara	1388	Bottom 3
Coimbatore	1039	Bottom 3