

Credit Card Customer Report

Revenue

57M

Interest

46M

Income

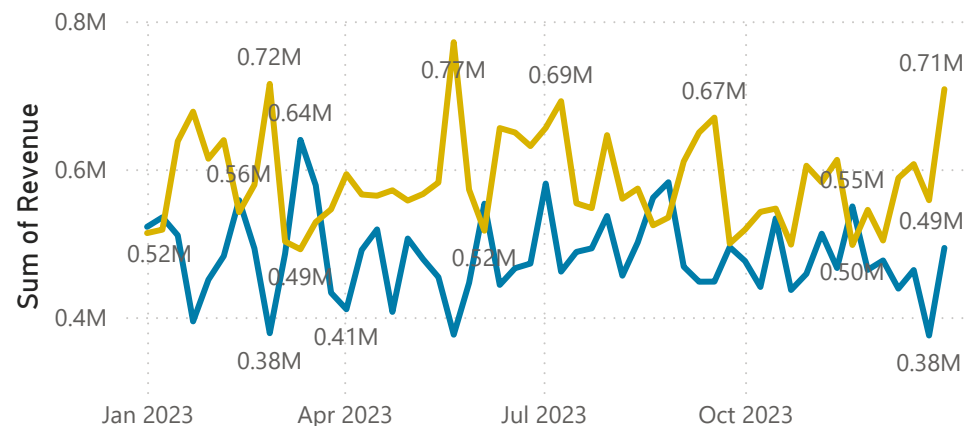
588M

CSS

3.19

Revenue VS Gender

gender ● F ● M



Q4

Q3

Q2

Q1

week_start_date

All

M

31M

F

26M

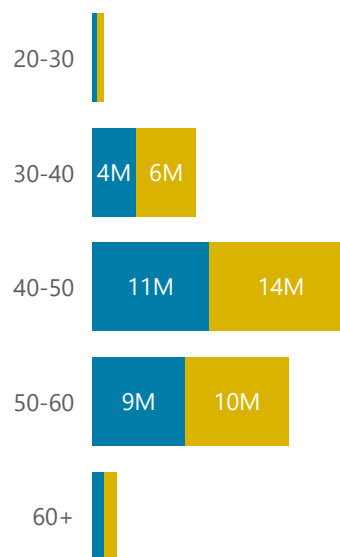
Gold

Silver

Blue

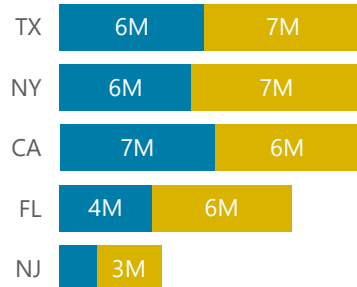
Platinum

Age Group

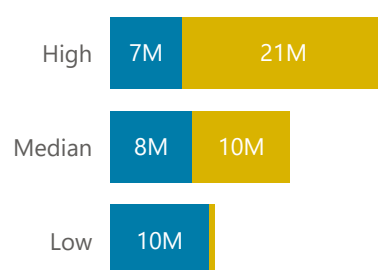


customer_job	Sum of Revenue	Sum of income	Sum of interest_earned
Blue-collar	7040606	73516911	967,751.42
Businessman	17697472	190350431	2,584,604.01
Govt	8335534	90834727	1,182,230.84
Retirees	4617448	49619308	641,692.22
Selfemployed	8542826	77659931	1,141,510.40
White-collar	10283124	105618475	1,464,690.92
Total	56517011	587599783	7,982,479.81

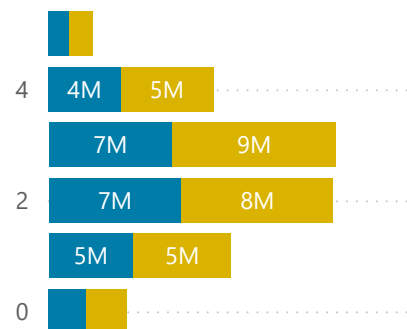
Top 5 States



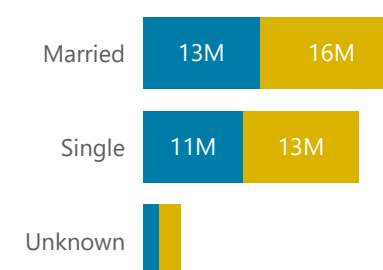
Salary Count



Dependent Count



Marital Status



Educational Level

