

Credit Card Transaction Report

Revenue

57M

Total Intrest

8.0M

Trans_Amt

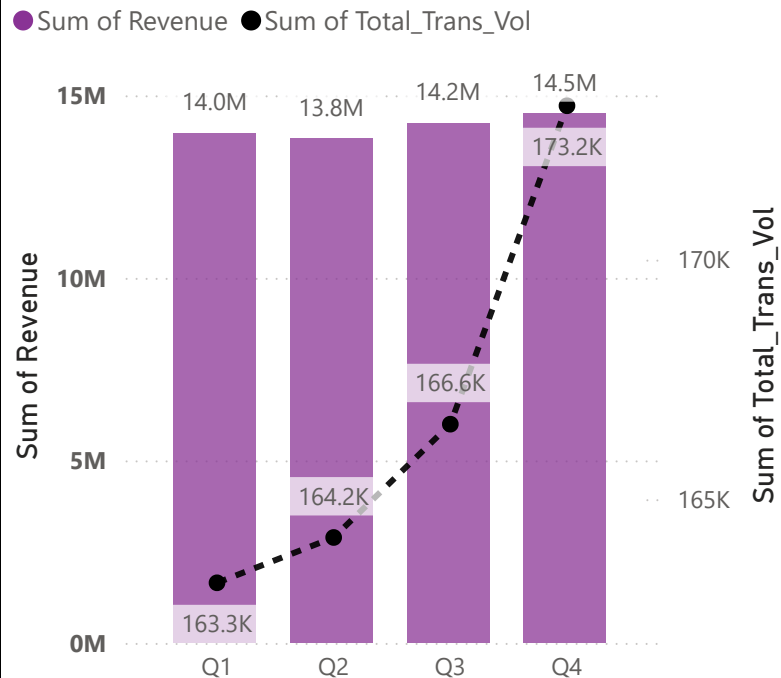
46M

Trans_Count

667.2K

Card_Category	Sum of Revenue	Sum of Total_Trans_Amt	Sum of Interest_Earned
Blue	47188612	37840749	6614173
Gold	2533682	2091362	384755
Platinum	1135608	953314	161629
Silver	5659109	4647596	821923
Total	56517011	45533021	7982480

Revenue and Total_Trans_Vol by Qtr



Q4

Q3

Q2

Q1

F

M

Gold

Silver

Blue

Plati...

low

Med

High

Year

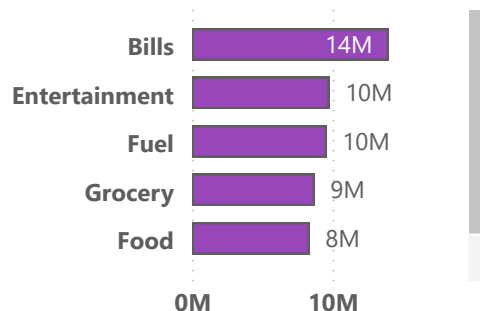
Month

Day

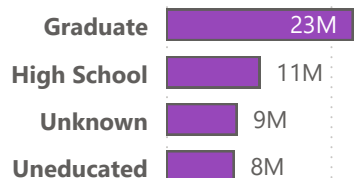
2023 January

1

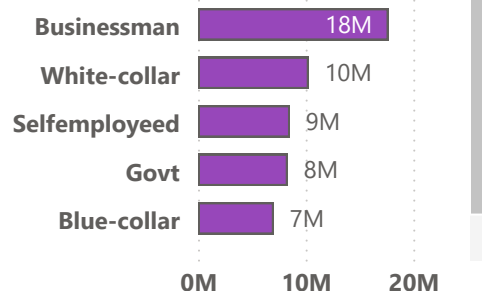
Revenue by Exp Type



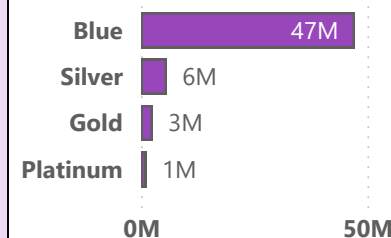
Revenue by Education Type



Revenue by Job Type



Revenue by Card Type



Revenue by Card Use

