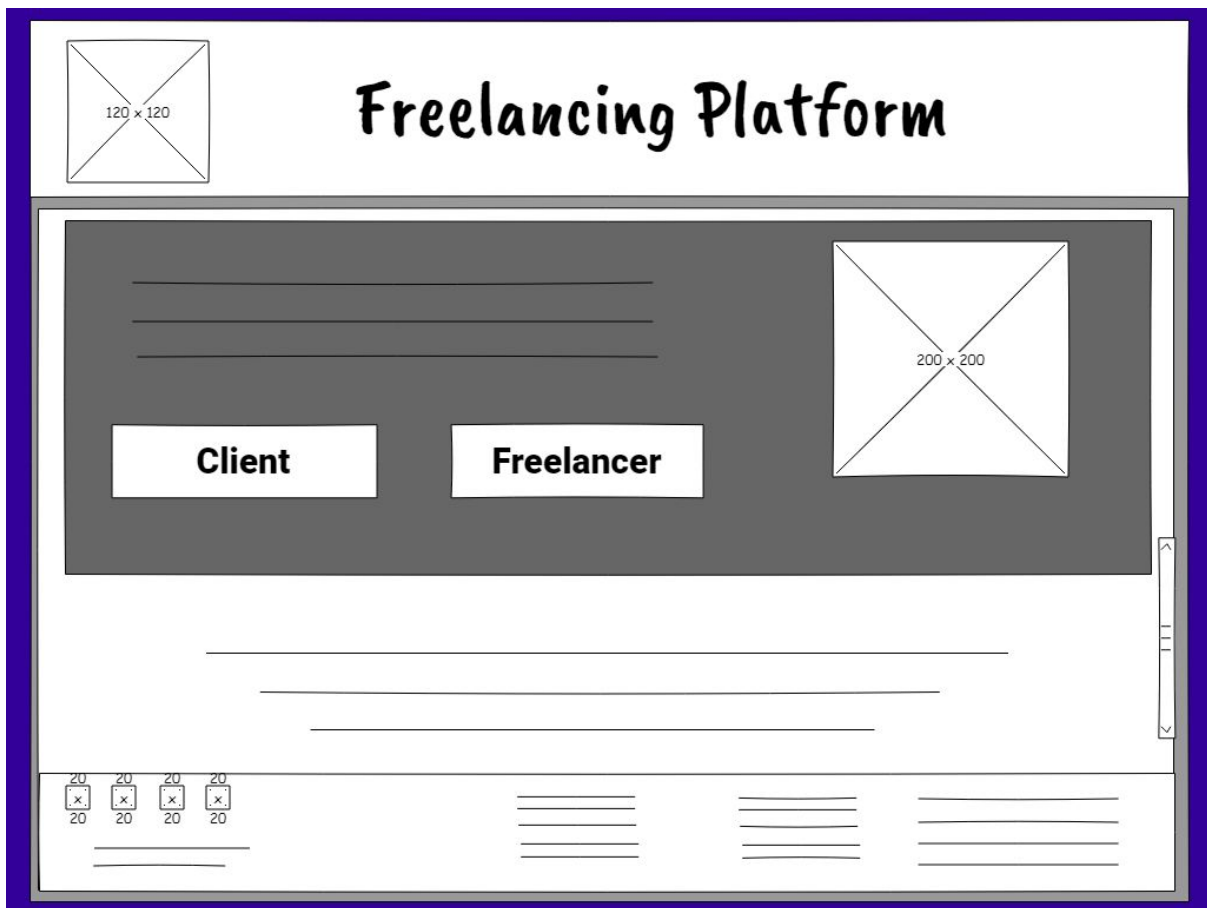



A. Home page



B. Client Login (if a user is a client)



Freelancing Platform

Client Login

E-mail/ Phone Number

:

Password

:

Submit

[Forgot Password?](#)

[New User?](#)

- a. Client Homepage or Current Projects
Client/CurrentProject

120 x 120

Freelancing Platform

Current Projects

[View Profile](#)

[Update Profile](#)

[Post Project](#)

[Completed Projects](#)

[Logout](#)

****XYZ**

****ABC**

- i. XYZ Project(when a project is an ongoing project)
Client/CurrentProject/XYZ

The interface is titled "Freelancing Platform" and shows a project titled "**XYZ Project". On the left is a sidebar with navigation links: [View Profile](#), [Update Profile](#), [Post Project](#), [Current Projects](#), [Completed Projects](#), and [Logout](#). The main content area has a header "120 x 120" with a placeholder image. Below this are five horizontal lines for text input. The "Project Status" section features a progress bar with 10 green segments and the label "Progress Bar". The "Completed Modules" section lists four modules: Module A (checked), Module B (checked), Module C (unchecked), and Module D (unchecked). A "Confirm Project" button is located below the modules. On the right, a chat window titled "Freelancer XYZ" displays two messages: "Any message" and "Any Message". At the bottom of the chat window is a text input field labeled "text" and a "Send" button.

Once Project is confirmed Payment would snd to the freelancer.

1. Review and Rating(Once Project completed Client can Give Review to freelancers performance)view
Client/CurrentProject/XYZ/Review

120 x 120

Freelancing Platform

Review for freelancer

[View Profile](#)

[Update Profile](#)

[Post Project](#)

[Current Projects](#)

[Completed Projects](#)

[Logout](#)

Suggestion Or Review

Send

- ii. Applied Freelancers on a project (If project posted by a client is new. Then after clicking on Project A list of freelancer who have applied to work for a specified project would be shown.)

Client/CurrentProject/XYZ

120 x 120

Freelancing Platform

Applied Freelancers

[View Profile](#)

[Update Profile](#)

[Post Project](#)

[Current Projects](#)

[Completed Projects](#)

[Logout](#)

100 x 100

Name

: XYZ

Rating

:

Skills

: skill1,skill2,skill3

Select

100 x 100

Name

: ABC

Rating

:

Skills

: skill1,skill2,skill3

Select

100 x 100

Name

: PQR

Rating

:

Skills

: skill1,skill2,skill3

Select

- b. View Profile
Client/UpdateProfile

		<h1>Freelancing Platform</h1> <h2>View Profile</h2>	
Update Profile		Name :	XYZ
Post Projects		Address :	Akshya Nagar, 1st Block 1st Cross, Rammurthy nagar, Bangalore-560016
Current Projects		Phone Number :	+91-1234567890
Completed Projects		Email-ID :	xyz@gmail.com
Logout			

c. Update Profile
Client/UpdateProfile

120 x 120

Freelancing Platform

Update Profile

[View Profile](#)

[Post Project](#)

[Current Projects](#)

[Completed Projects](#)

[Logout](#)

Update Address

Enter New address

Save

Update Number

Enter old Number

text

Enter new Number

text

Save

Update Profile Photo

88 x 88

Select a Photo

Upload and Save

Update Password

Enter old Password

Enter new Password

Confirm new Password

Save

- d. Add or Post Project
Client/PostProject

120 x 120

Freelancing Platform

Post Project

[View Profile](#)

[Update Profile](#)

[Current Projects](#)

[Completed Projects](#)

[Logout](#)

Project Title: :

Project Description :

Categories :

Choose

▼

Cost of Completion :

Date of Completion :

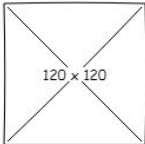
◀ AUG - 2016 ▶

S	M	T	W	T	F	Sa
31	1	2	3	4	5	6
7	8	9	10	11	12	13
14	15	16	17	18	19	20
21	22	23	24	25	26	27
28	29	30	31	1	2	3
4	5	6	7	8	9	10

Post

- i. Payment (During posting the amount would be sent to our account from the client for security reasons).

Client/PostProject/Payment



Freelancing Platform

Payment

☐ Credit card☐ Debit card

Card Number :

Card Holder Name :

Expiry Date : /

CVV :

Amount :

Confirm and Proceed

- e. Completed Projects
Client/CompletedProjects

120 x 120

Freelancing Platform

Completed Projects

[View Profile](#)

[Update Profile](#)

[Post Project](#)


[Current Projects](#)

[Logout](#)

****XYZ**

****ABC**

C. Client SignUp



Freelancing Platform

SignUp

Name

:

Phone number

:

Address

:

Email Id

:

Password

:

Confirm Password

:

Adhaar-Card Number

:

☐

Submit and Login

D. Freelancers Login



Freelancing Platform

Freelancer Login

E-mail/ Phone Number :

Password :

[Forgot Password?](#)

[New User?](#)

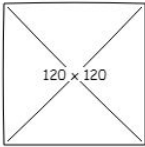

- ## Freelancer/BrowseProject



120 x 120

b. View Profile

Freelancer/Profile

		<h1>Freelancing Platform</h1> <h2>View Profile</h2>		
Update Profile Browse Projects Current Projects Completed Projects Logout	Name	:	XYZ	
	Address	:	Akshya Nagar, 1st Block 1st Cross, Rammurthy nagar, Bangalore-560016	
	Phone Number	:	+91-1234567890	
	Email-ID	:	xyz@gmail.com	
	Skills	:	A,B,C	
	Experience	:	No Experience	
	Ratings	:	<input type="range"/>	

c. Update Profile

Freelancer/UpdateProfile:

120 x 120

Freelancing Platform

Update Profile

[View Profile](#)
[Browse Projects](#)
[Current Projects](#)
[Completed Projects](#)
[Logout](#)

Update Address

Save

Update Number

Enter old Number

text

Enter new Number

text

Save

Update Profile Photo

88 x 88

Select a Photo

Upload and Save

Update E-mail

Enter old E-mail

text

Enter new E-mail

text

Save

120 x 120

Freelancing Platform

Update Profile

[View Profile](#)
[Browse Projects](#)
[Current Projects](#)
[Completed Projects](#)
[Logout](#)

Update Password

Enter old Password

Enter new Password

Confirm new Password

Save

Add Skills

Save

- d. Current Project
Freelancer/CurrentProject:

120 x 120

[View Profile](#)
[Update Profile](#)
[Browse Projects](#)
[Completed Projects](#)
[Logout](#)

Freelancing Platform

Current Projects

Pending For Approval Projects

[PROJECT1](#)

[PROJECT2](#)


Working Projects

[PROJECT1](#)

[PROJECT2](#)

- i. Modules division (Once client Select a freelancer for working on a project the freelancer will divide the project in some modules which help to keep track on the status of the project)

Freelancer/CurrentProject/XYZ/modules



Freelancing Platform

Working Project Modules

[View Profile](#)
[Update Profile](#)
[Post Project](#)
[Current Projects](#)
[Logout](#)

Module 1

Description here...

Module 2

Description here...

ADD MORE MODULES

- ii. XYZ Project (when a project is an ongoing project)
Freelancer/CurrentProject/XYZ

120 x 120

[View Profile](#)

[Update Profile](#)

[Browse Project](#)

[Completed Projects](#)

[Logout](#)

Freelancing Platform

**XYZ Project

Project Status

Progress Bar

Completed Modules

☒ Module A

☒ Module B

☐ Module C

☐ Module D

Submit Project

Confirmation Status :- Approved /Rejected/pending

Freelancer XYZ

Any message

Any Message

text

Send

- e. Completed Projects:
Freelancer/CompletedProject

120 x 120

Freelancing Platform

Completed Projects

[View Profile](#)

[Update Profile](#)

[Browse Project](#)

[Current Projects](#)

[Logout](#)

****XYZ**

Rating

Payment Status

Received / Approved


****ABC**

Rating

Payment Status

Received / Approved

E. Freelancers SignUp:

	<h1>Freelancing Platform</h1> <h2>FreeLancer's SignUp</h2>	
Name	:	<input type="text"/>
Phone number	:	<input type="text"/>
Address	:	<input type="text"/>
Email Id	:	<input type="text"/>
Password	:	<input type="password"/>
Confirm Password	:	<input type="password"/>
Adhaar-Card Number	:	<input type="text"/>
<input type="checkbox"/> _____		
<input type="button" value="Submit and Login"/>		

a. AddDetails (If a Freelancer login first-time)

120 x 120

Freelancing Platform

Add Details

Skills :

Skill1

Skill2

Skill3

Experience in Industry :

Add Payment Details

Account Number :

IFSC code :

Save

F. Forgot Password:

120 x 120

Freelancing Platform

Reset Password

Enter Email/Phone Number :

Submit

OTP :

Submit

120 x 120

Freelancing Platform

Reset Password

Enter New Password :

Confirm Password :

Submit