



COFFEE SHOP SALES

Month

Feb 2023

FILTER PANEL

Product Category

All

Product Type

All

Store ID

All



Developed by
Shweta Sawant

Total Quantity sold

23550

▼ -5.3% | -1.3K vs LM



Total Orders

16359

▼ -5.5% | -1.2K vs LM



Total Revenue

\$76K

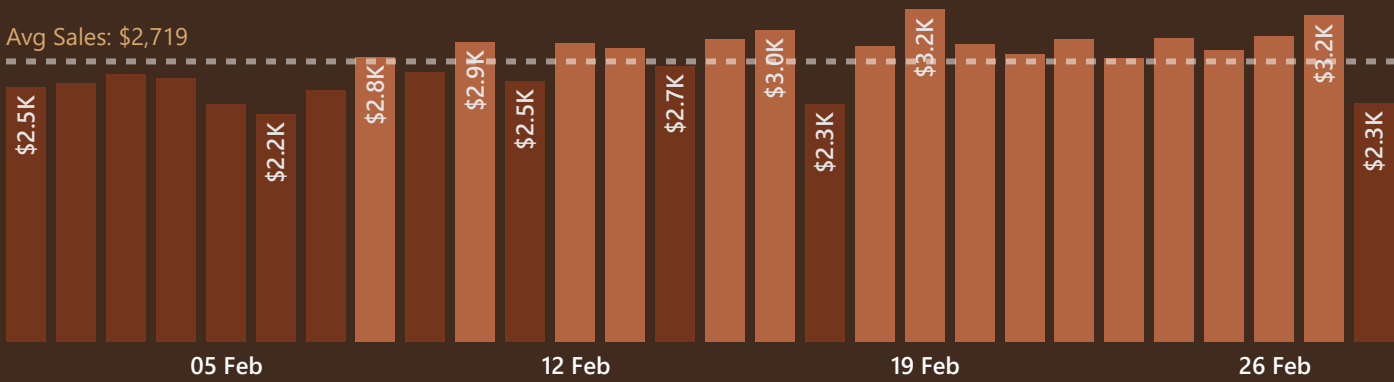
▼ -6.8% | -5.5K vs LM



Mon	Tue	Wed	Thu	Fri	Sat	Sun
		1	2	3	4	5
6	7	8	9	10	11	12
13	14	15	16	17	18	19
20	21	22	23	24	25	26
27	28	Hover on this visual to see details				

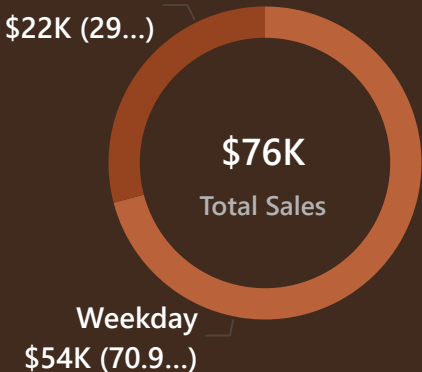
Sales Trend Over the Period

Avg Sales: \$2,719



Sales by Week Day/ Weekend

Weekend
\$22K (29...)



Weekday
\$54K (70.9...)

Sales by Store Location

Hell's Kitchen | \$25.72K



Lower Manhattan | \$25.32K



Astoria | \$25.11K



Sales by Product Category

Coffee | \$29.27K



Tea | \$21.73K



Bakery | \$9.04K



Drinking Chocolate | \$8.13K



Coffee beans | \$4.08K



Loose Tea | \$1.28K



Branded | \$1.24K



Flavours | \$0.93K



Packaged Chocolate | \$0.45K



Sales by Product Category

Coffee | \$10.03K



Tea | \$8.38K



Drinking Chocolate | \$8.13K



Coffee | \$7.65K



Tea | \$5.37K



Tea | \$5.23K



Coffee | \$4.15K



Coffee | \$4.08K




Bakery | \$3.98K



Coffee | \$3.36K



Sales by Days | Hours



Hour	Mon	Tue	Wed	Thu	Fri	Sat	Sun	Total
6								\$2K
7								\$7K
8								\$9K
9								\$9K
10								\$10K
11								\$5K
12								\$5K
13								\$4K
14								\$5K
15								\$5K
16								\$5K
17								\$4K
18								\$4K
19								\$3K
20								\$0K



COFFEE SHOP SALES

Month

Jun 2023



FILTER PANEL

Product Category



All



Product Type

All



Store ID



All



Developed by
Shweta Sawant

Total Quantity sold

50942

▲ +5.6% | +2.7K vs LM



Total Orders

35352

▲ +5.4% | +1.8K vs LM



Total Revenue

\$166K

▲ +6.2% | +9.8K vs LM



Mon	Tue	Wed	Thu	Fri	Sat	Sun
			1	2	3	4
5	6	7	8	9	10	11
12	13	14	15	16	17	18
19	20	21	22	23	24	25
26	27	28	29	30		

Hover on this visual to see details

Transaction_ID	Transaction_Date	Transaction_Qty	Store_ID	Store_location	Product_ID	Product_Type	Sales
114066	01 June 2023	1	8	Hell's Kitchen	45	Brewed herbal tea	3.00
114072	01 June 2023	1	8	Hell's Kitchen	61	Hot chocolate	4.75
114073	01 June 2023	1	8	Hell's Kitchen	47	Brewed Green tea	3.00
114076	01 June 2023	1	8	Hell's Kitchen	28	Gourmet brewed coffee	2.00
114077	01 June 2023	2	8	Hell's Kitchen	33	Gourmet brewed coffee	7.00
114078	01 June 2023	2	8	Hell's Kitchen	53	Brewed Chai tea	6.00
114079	01 June 2023	1	8	Hell's Kitchen	24	Drip coffee	3.00
114081	01 June 2023	2	8	Hell's Kitchen	40	Barista Espresso	7.50
114083	01 June 2023	2	8	Hell's Kitchen	87	Barista Espresso	6.00
114084	01 June 2023	2	8	Hell's Kitchen	30	Gourmet brewed coffee	6.00
114085	01 June 2023	1	8	Hell's Kitchen	44	Brewed herbal tea	2.50
114086	01 June 2023	1	8	Hell's Kitchen	74	Biscotti	3.50
114087	01 June 2023	1	8	Hell's Kitchen	56	Brewed Chai tea	2.55
114089	01 June 2023	1	8	Hell's Kitchen	40	Barista Espresso	3.75
114090	01 June 2023	1	8	Hell's Kitchen	57	Brewed Chai tea	3.10
114093	01 June 2023	2	8	Hell's Kitchen	30	Gourmet brewed coffee	6.00
114094	01 June 2023	1	8	Hell's Kitchen	74	Biscotti	3.50
114097	01 June 2023	2	8	Hell's Kitchen	22	Drip coffee	4.00
114100	01 June 2023	1	8	Hell's Kitchen	39	Barista Espresso	4.25
114101	01 June 2023	1	8	Hell's Kitchen	75	Pastry	3.50
114102	01 June 2023	2	8	Hell's Kitchen	45	Brewed herbal tea	6.00
114103	01 June 2023	2	8	Hell's Kitchen	40	Barista Espresso	7.50
114104	01 June 2023	1	8	Hell's Kitchen	54	Brewed Chai tea	2.50
114105	01 June 2023	2	8	Hell's Kitchen	53	Brewed Chai tea	6.00

Total Sales

01 January 2023

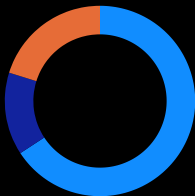
\$6,98,812

Total Orders

149116

Total Quantity sold

214470



● Sales

● Orders

● Qty

▼ vs LM

Total Sales

Fri

Hour No: 12

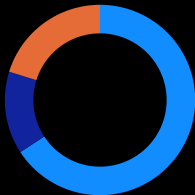
\$6,98,812

Total Orders

149116

Total Quantity sold

214470



● Sales

● Orders

● Qty

▼ vs LM