

## Assignment -2:

- **Connect to the Store Sales Data and do the following:** -
  1. Remove all the blank rows.
  2. Update the column header if they are not updated

**Query Settings**

fx = Table.SelectRows("#Changed Type1", each not List.IsEmpty(List.RemoveMatchingItems(Record.FieldValues(\_), {"",

Row ID	Order Priority	Discount	Unit Price	Shipping Cost	Customer ID
1	18606 Not Specified	0.01	2.88	0.5	
2	20847 High	0.01	2.84	0.93	
3	23086 Not Specified	0.03	6.68	6.15	
4	23087 Not Specified	0.01	5.68	3.6	
5	23088 Not Specified	0	205.99	2.5	
6	23597 Medium	0.09	55.48	14.3	
7	25549 Low	0.08	120.97	26.3	
8	20228 Not Specified	0.02	500.98	26	
9	19483 Low	0.08	6.48	6.81	
10	24782 High	0.01	90.24	0.99	
11	24563 Critical	0.07	6.48	6.6	
12	24564 Critical	0.01	4.84	0.71	
13	24565 Critical	0.1	85.99	0.99	

**PROPERTIES**

Name  
Orders

[All Properties](#)

**APPLIED STEPS**

- Source
- Navigation
- Promoted Headers
- Changed Type
- Removed Top Rows
- Promoted Headers1
- Changed Type1
- X Removed Blank Rows

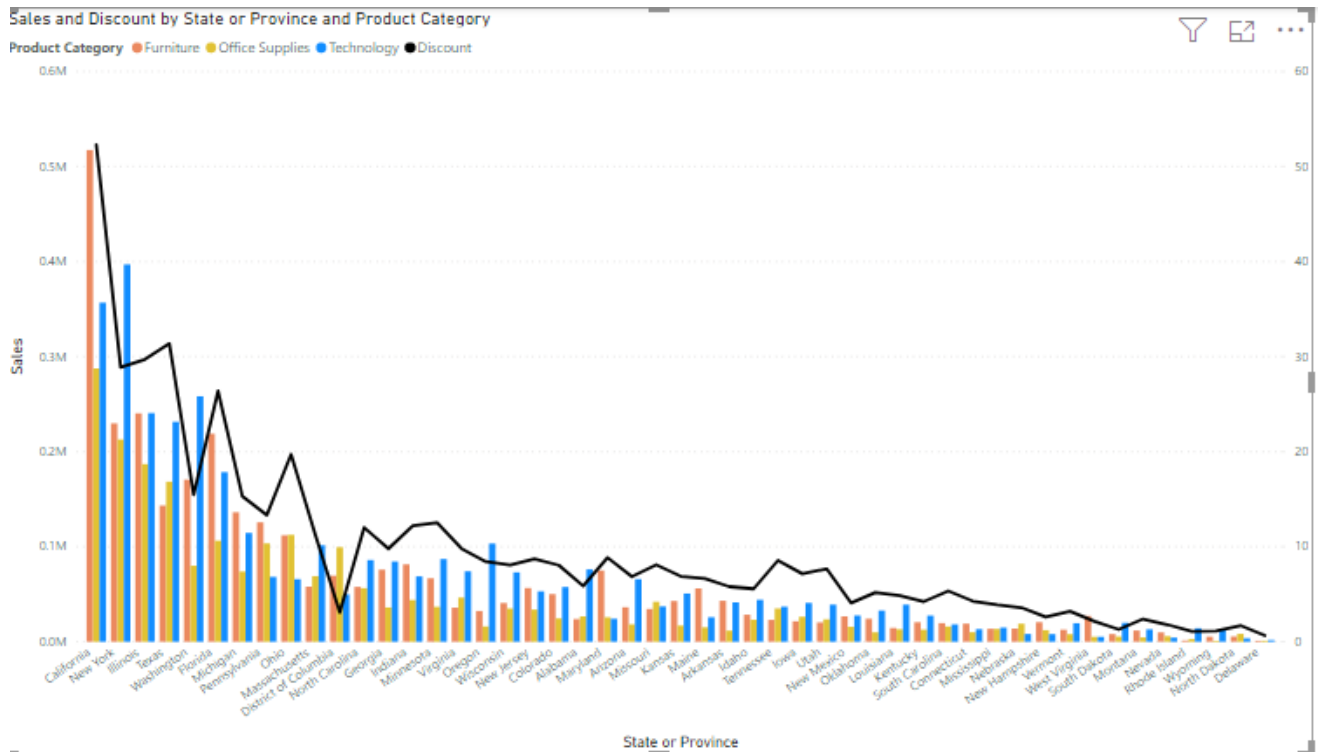
Create a text table and show the sales in terms of

- **Customers**
- **Product Category**
- **Regions**

[< Back to report](#)

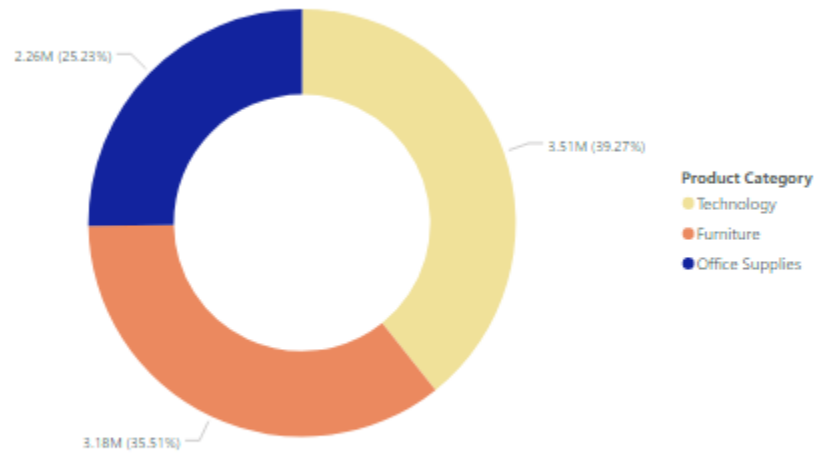
Region	Product Category	Customer Name	Sales
Central	Furniture	Aaron Dillon	78.62
Central	Furniture	Adam Barton	893.41
Central	Furniture	Adam G Sawyer	26.68
Central	Furniture	Alan Chase	323.85
Central	Furniture	Albert Frost	342.62
Central	Furniture	Alexandra Wise	1,170.26
Central	Furniture	Alfred Barber	9,538.42
Central	Furniture	Alfred F Dixon	143.76
Central	Furniture	Alice Brady	181.11
Central	Furniture	Allan Green	895.53
Central	Furniture	Allison Kirby	4,397.73
Central	Furniture	Alvin B Winstead	2,254.48
Central	Furniture	Amanda Helms	105.05
Central	Furniture	Andrew Pearce	251.06
Central	Furniture	Anita Kang	6,287.92
Central	Furniture	Ann Pearson	811.33
Central	Furniture	Anna Ellis	9,075.84
Central	Furniture	Anne Bland	8.72
Central	Furniture	Anne Heller	108.64
Central	Furniture	Annie Booth	4,331.70
<b>Total</b>			<b>8,951,931.32</b>

- Create a line and Clustered Column Chart showing the Sales and Discount as per the State or Province – Format the bars and line with different colors – Which state has the highest sales in terms Technology



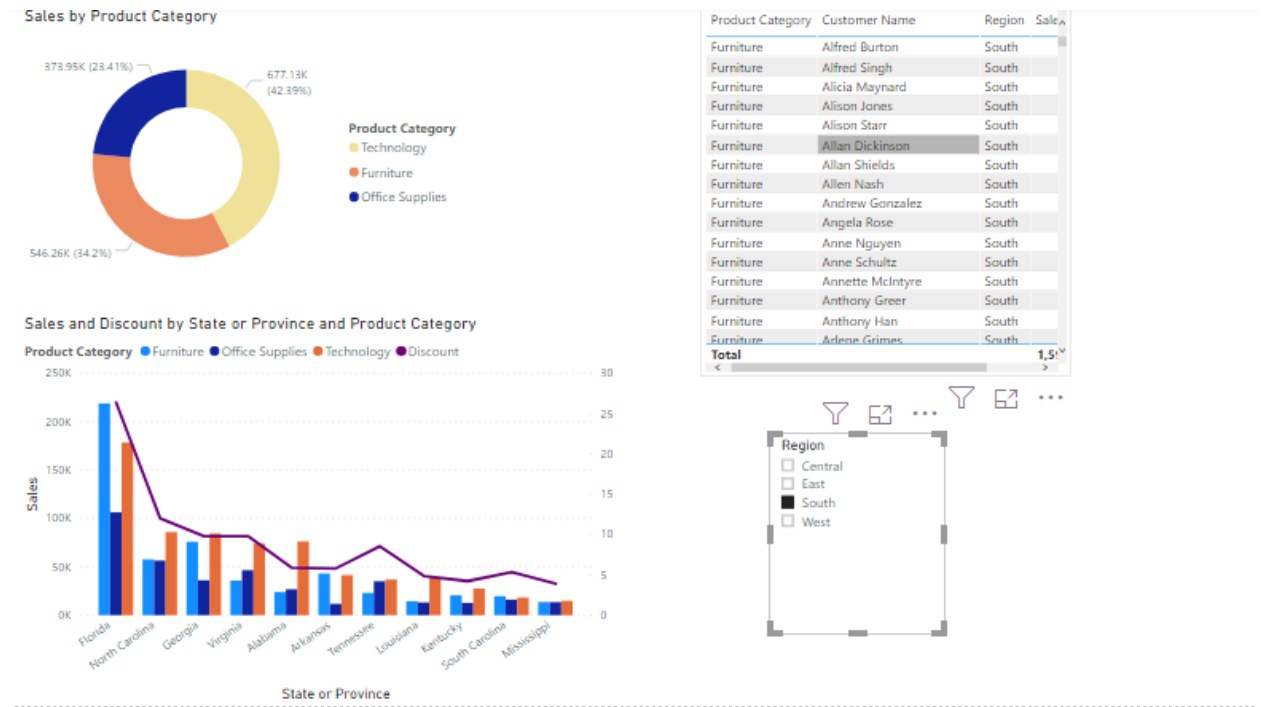
- Create a Donut Chart showing sales in terms of Product category

Sales by Product Category



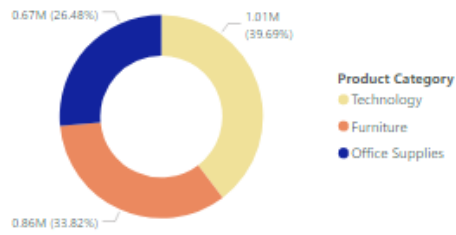
Create a Slicer and show the regions in dropdown. See how all the visuals mentioned above behaving when a particular region is selected

## 1)South



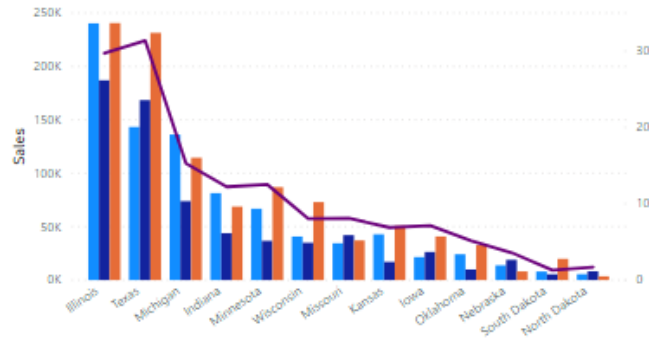
## 2)Central

Sales by Product Category



Sales and Discount by State or Province and Product Category

Product Category Furniture Office Supplies Technology Discount



Product Category	Customer Name	Region	Sales
Furniture	Aaron Dillon	Central	
Furniture	Adam Barton	Central	
Furniture	Adam G Sawyer	Central	
Furniture	Alan Chase	Central	
Furniture	Albert Frost	Central	
Furniture	Alexandra Wise	Central	
Furniture	Alfred Barber	Central	
Furniture	Alfred F Dixon	Central	
Furniture	Alice Brady	Central	
Furniture	Allan Green	Central	
Furniture	Allison Kirby	Central	
Furniture	Alvin B Winstead	Central	
Furniture	Amanda Helms	Central	
Furniture	Andrew Pearce	Central	
Furniture	Anita Kang	Central	
Furniture	Ann Pearson	Central	
Total			2,54

