

Credit Card Customer Report

Q4

Q3

Q2

Q1

Week_Start_Date

All

Revenue

55M

Total Interest

7.8M

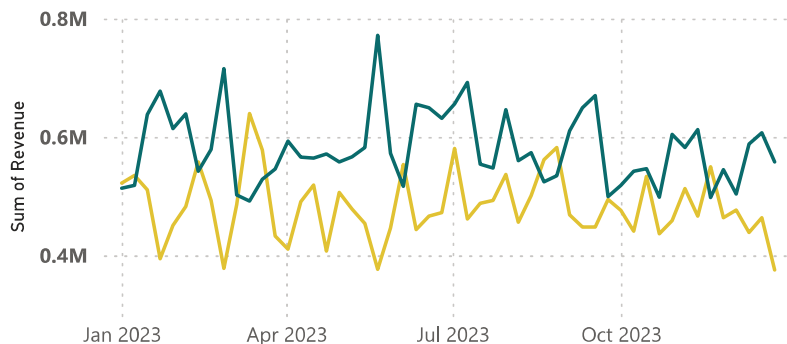
Income

576M

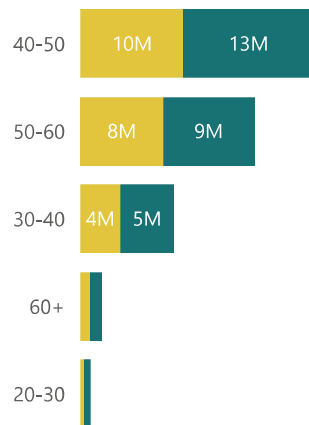
CSS

3.2

Revenue by Week



Revenue by Age Group



M

30M

F

25M

Silver

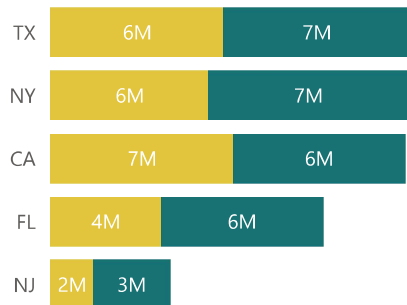
Blue

Gold

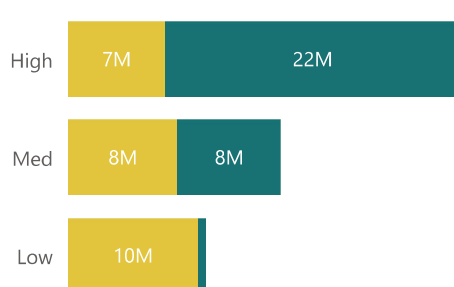
Platin...

| Customer_Job | Sum of Revenue | Sum of Income | Sum of Interest_Earned |
|---------------|----------------|---------------|------------------------|
| Retirees | 4535184 | 48675030 | 6,30,359.24 |
| Blue-collar | 6904279 | 72262158 | 9,52,800.57 |
| Selfemployeed | 8261758 | 75313288 | 11,19,741.81 |
| Govt | 8111701 | 88773989 | 11,60,016.37 |
| White-collar | 10114656 | 103930055 | 14,41,073.93 |
| Businessman | 17387832 | 186959919 | 25,39,390.31 |
| Total | 55315410 | 575914439 | 78,43,382.23 |

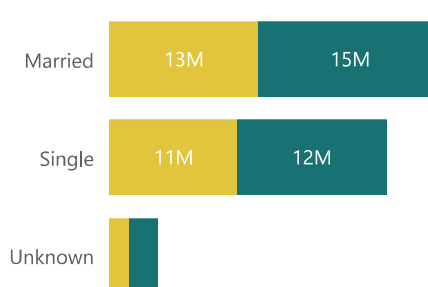
Top 5 States



Revenue by Income Type



Revenue by Age Group



Revenue by Education Type

