

HR ANALYTICS DASHBOARD

Human Resources

Research & Development

Sales

Attrition by Age

Female	Male
6	5

Overall Employee

63

Attrition

12

Attrition Rate

19.0%

Avg Age

38

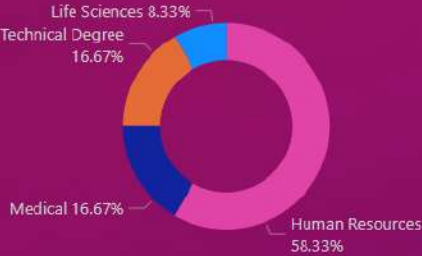
Avg Salary

6.7K

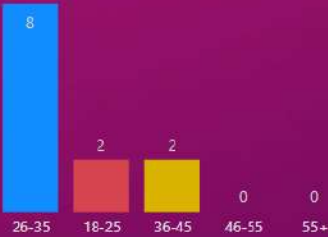
Avg Years

7.2

Attrition by Education




Attrition by Age

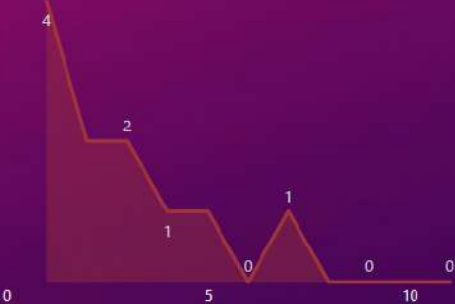


JobRole	1	2	3	4	Total
Human Resources	5	2	3	2	12
Manager	0	0	0	0	0
Total	5	2	3	2	12

Attrition by Salary Slab



Attrition by Years At Company



Attrition by Job Role




HR ANALYTICS DASHBOARD

Human Resources

Research & Development

Sales

Attrition by Age



Overall Employee

961

Attrition

133

Attrition Rate

13.8%

Avg Age

37

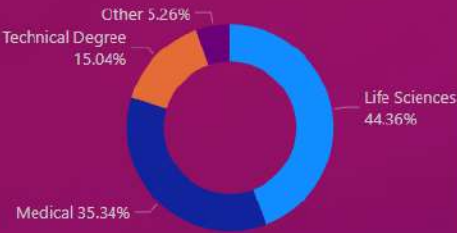
Avg Salary

6.3K

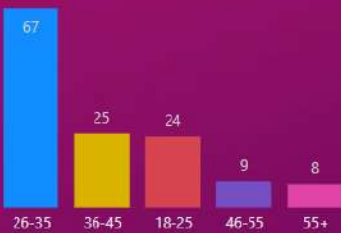
Avg Years

6.9

Attrition by Education



Attrition by Age

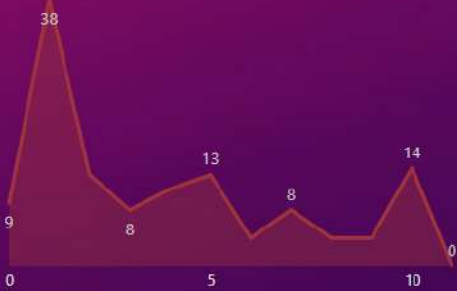


JobRole	1	2	3	4	Total
Healthcare Representative	2	2	1	4	9
Laboratory Technician	20	8	21	13	62
Manager	1	1	1	0	3
Manufacturing Director	2	2	4	2	10
Research Director	0	1	1	0	2
Research Scientist	13	10	15	9	47
Total	38	24	43	28	133

Attrition by Salary Slab



Attrition by Years At Company



Attrition by Job Role



HR ANALYTICS DASHBOARD

Human Resources

Research & Development

Sales

Attrition by Age

Male	Female
47	35

Overall Employee

446

Attrition

92

Attrition Rate

20.6%

Avg Age

37

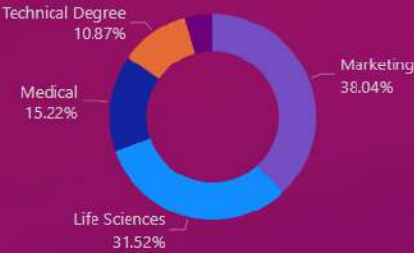
Avg Salary

7.0K

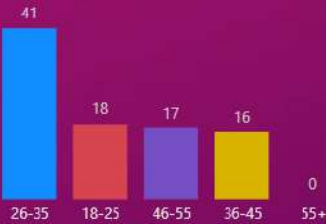
Avg Years

7.3

Attrition by Education



Attrition by Age

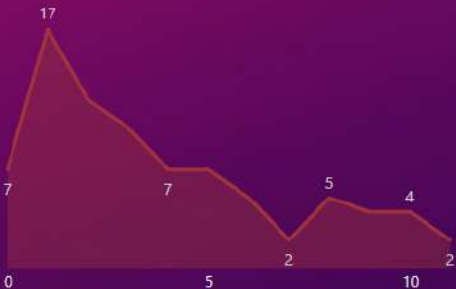


JobRole	1	2	3	4	Total
Manager	0	1	0	1	2
Sales Executive	16	9	18	14	57
Sales Representative	7	10	9	7	33
Total	23	20	27	22	92

Attrition by Salary Slab



Attrition by Years At Company



Attrition by Job Role

