

credit card transaction report

Q4 Q3 Q2 Q1

F M

Week_Start_Date
All

low med high

Gold Silver Blue Platinum

revenue

57M

Amount

46M

total Interest

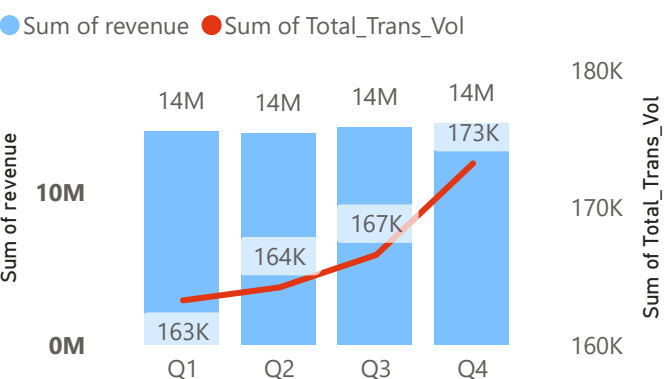
8M

Count

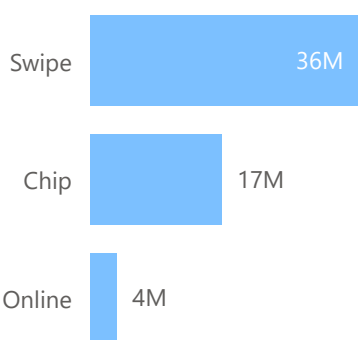
667K

Card_Category	Sum of revenue	Sum of Total_Trans_Amt	Sum of Interest_Earned
Blue	47188612	37840749	6614173
Gold	2533682	2091362	384755
Platinum	1135608	953314	161629
Silver	5659109	4647596	821923
Total	56517011	45533021	7982480

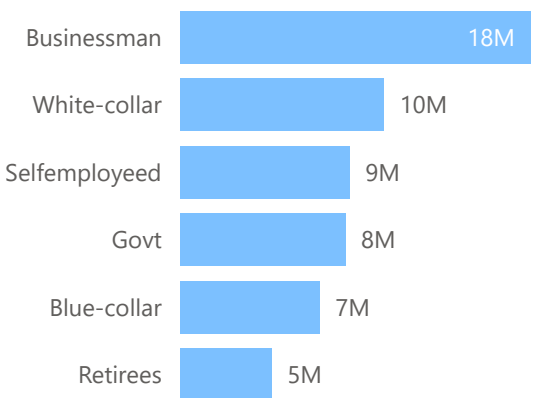
revenue and Sum of Total_Trans_Vol by Qtr



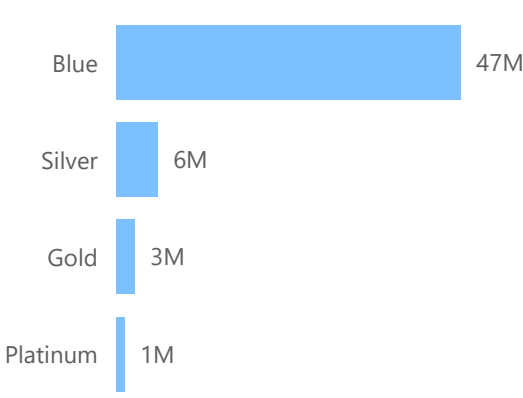
revenue by Use Chip



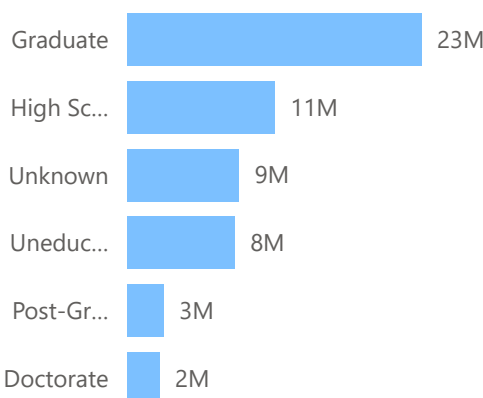
revenue by Customer_job



revenue by Card_Category



revenue by Education_level



revenue by Exp Type

