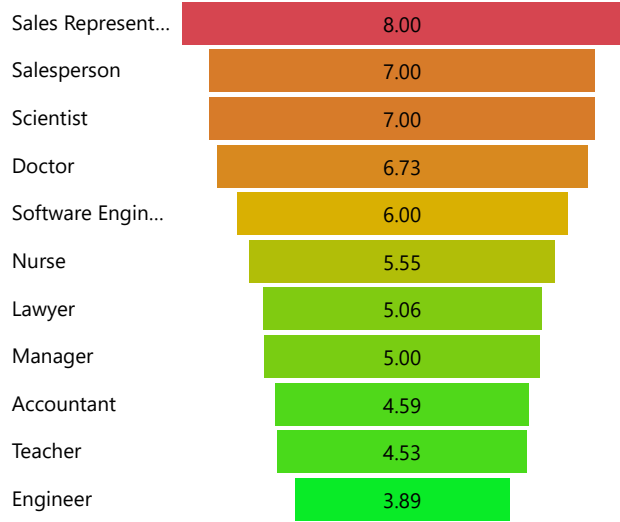
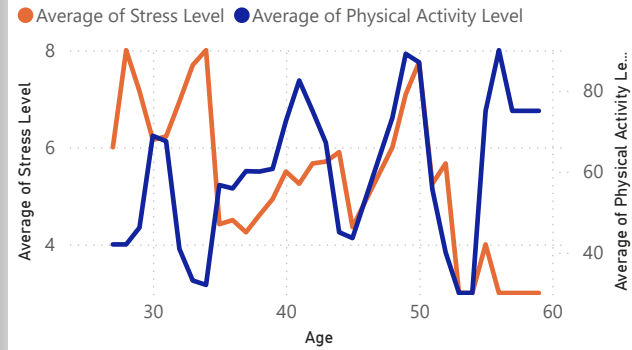


Average of Stress Level by Occupation



HEALTH & LIFESTYLE TRENDS

Average of Stress Level and Average of Physical Activity Level by Age



BMI Category	Heart Rate	Systolic	Diastolic	Stress Level
Normal	68.73	123.82	80.67	5.13
Normal Weight	71.29	121.62	80.00	5.19
Obese	84.30	139.20	90.20	5.70
Overweight	70.95	135.05	90.18	5.73

Gender

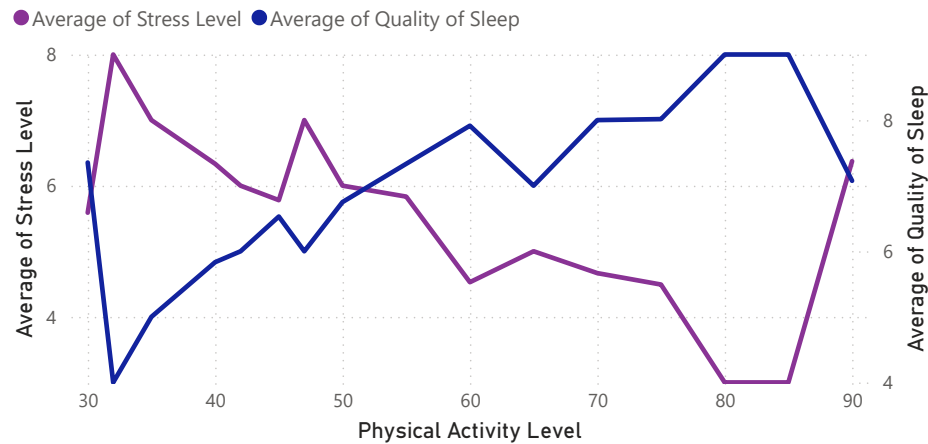
Female

Male

Age

27 59

Average of Stress Level and Average of Quality of Sleep by Physical Activity Level



Average of Stress Level by Physical Activity Level and Gender

