

EMPLOYEE ATTRITION DASHBOARD

Department

All

Gender

Female

Male

Total Employees

4410

Attrition

711

Attrition Rate

16.1%

Active Employees

3699

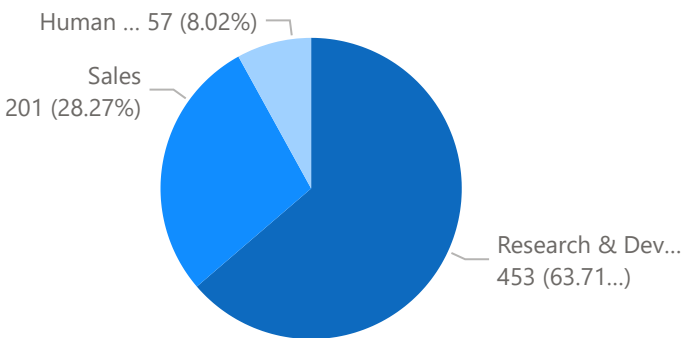
Avg Age

37

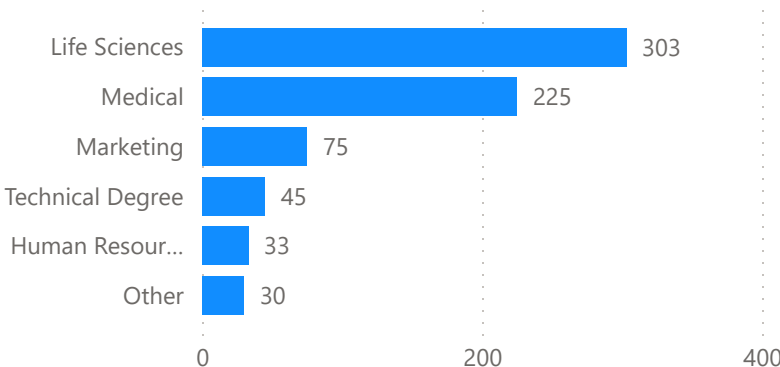
Avg Years in
Company

7.01

Department wise Attrition



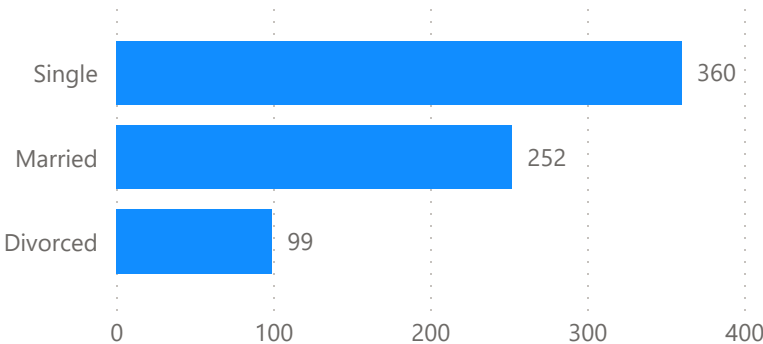
Attrition by EducationField



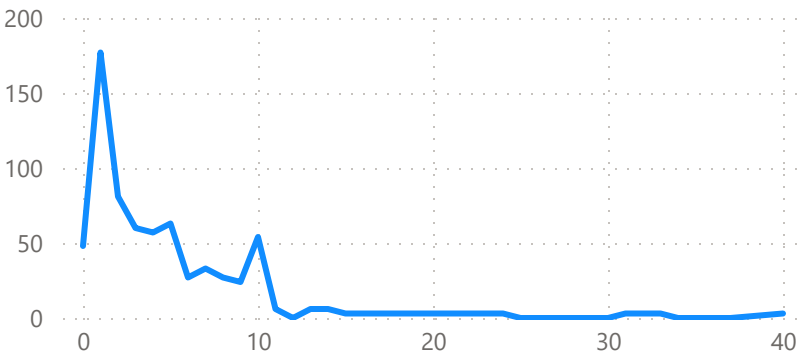
Job Satisfaction Rating

JobRole	0	1	2	3	4	Total
Healthcare Representative	3	84	66	114	126	393
Human Resources	1	24	18	47	66	156
Laboratory Technician	2	158	147	246	224	777
Manager	1	59	54	99	93	306
Manufacturing Director	4	72	87	133	139	435
Research Director	1	32	51	75	81	240
Research Scientist	3	176	189	252	256	876
Sales Executive	4	186	198	285	305	978

Attrition by Marital Status



Sum of Attrition Count by YearsAtCompany



Top 5 Attrition by Job Role

