

20CYS202

USER INTERFACE DESIGN ASSIGNMENT 3

USER ANALYSIS OF AUMS WEBSITE

Siddharth Krishna R
CB.EN.U4CYS21058



AUMS-An Overview

- AUMS stands for Amrita University Management System
- Amrita UMS is a comprehensive and innovative system for the effective management of content, learning management services, assessment management services, and learning administration services.
- Amrita UMS practically covers the entire area of operations of the university.
- Amrita UMS is a fully integrated, highly configurable, platform- independent university-wide Information System with scalability and performance at the same time ensuring to meet all the needs of an educational institution and much more.



Uses

The Students and Faculty Members can perform the following tasks using the academics module of Amrita UMS.

- Enter details for a new institution
- Academic period and term period creation
- Academic program definition
- Course creation, offering and allocation
- Class creation for a course
- Assigning students and staff to a class
- Attendance entry
- Student graduation



PROS:

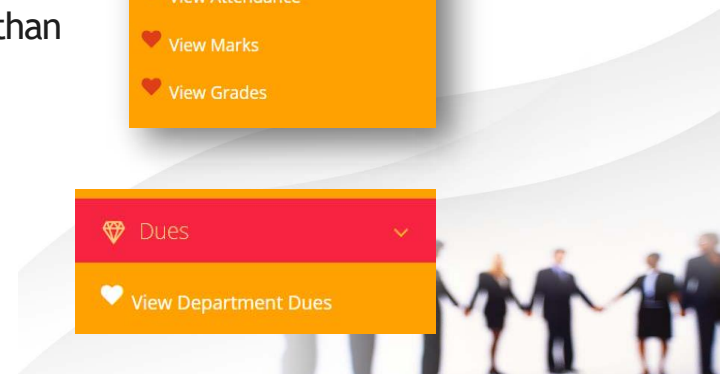
The AUMS Website allows students to check their attendance on each course that they have registered with the number of classes attended and percentage drop etc.

...

Students can check their Semester Results followed by Marks scored on each individual course


Students can pay their due fees in the AUMS portal itself

Students can renew the book return date in AUMS portal itself rather than Using Library OPAC Tool



Students and Faculty Members will get notifications reg. the submission of assignments , date of test , upload of course study resources etc ..

Students can access the test via Calendar Link instead of redirecting to the Course Code Tabs mentioned in the top bottom of the website !

Students and Faculty Members can access their relevant Course Code Tabs in organized manner through  which is designed in the top right corner of the website



CONS

Message Of The Day

🔗 Link

? Help



Options

Om Amriteswaryai Namah

"Pray: May all reach the shore of peace, spreading the sweet holy fragrance of Love and vibrations of unity and harmony."

Chancellor,
Sri Mata Amritanandamayi Devi

“The Message of the Day” in AUMS Portal
Doesn’t change daily or on a Regular Basis

The Attendance Page of the AUMS Portal is
not aligned properly with the Original Size of
100

Create a new profile

Open guest window

Zoom



100%



Semester: 3 Course: Select Attendance Type:

[Attendance Summary](#) [Show Course Wise Report](#)

Course Code	Course Name	Type	Academic Period	Exam Type	No of Classes	Class Attended	%
19AVP201	Amrita Values Program I	Regular	2022-2023	Regular	7	6.0	85.71
		Total					85.71
19CSE201	Advanced Programming	Regular	2022-2023	Regular	39	39.0	100.0
		Total					100.0
20CYS201	Optimization Techniques	Regular	2022-2023	Regular	22	19.0	86.36
		Total					86.36
20CYS202	User Interface Design	Regular	2022-2023	Regular	28	27.0	96.43
		Total					96.43
20CYS204	Database Management System	Regular	2022-2023	Regular	36	36.0	100.0
		Total					100.0
20CYS205	Modern Cryptography	Regular	2022-2023	Regular	22	21.0	95.45
		Total					95.45
CIIR_SSK211.	CIr Course	Regular	2022-2023	Regular	25	23.0	92.0
		Total					92.0

The Attendance Page of the AUMS Portal is aligned properly only if the Page Size is set to 80 % Then we are able to distinguish between Attendance Summary and Course Wise Report

[View Marks](#)

MAIN MENU

- [Registration](#)
- [Exam Scores](#)
- [Fee](#)
- [View Fee Details](#)

Fee Term: Select

Fee Section: Select

Total rows: 0

Amount	Paid Amount	Amount To Pay
data available in table		

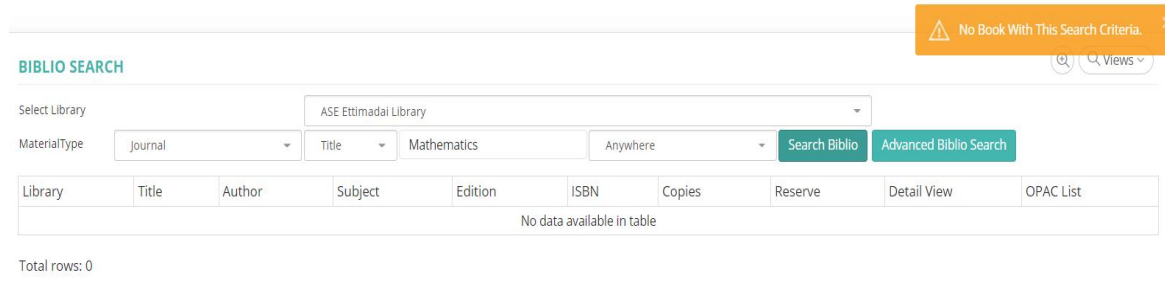
There is a tab in AUMS named “FEES” , in which students can see the fee details.. But once if we redirect to that page , it is empty.. There is no use for this page. Cause Amrita has already CMS (Campus Management Portal) for paying fees and all other requirements

There is a tab in AUMS named “OPAC” in AUMS.. In which students can search for their course books and journals through remote access instead of the Library OPAC Software Tool

...

The OPAC Search tool doesn't work at all..

Eg : In the above screenshot I have used the Keyword “Mathematics” to search for any journals with the name Mathematics.. But the results shows that they are no books with these criteria which is a major drawback !



BIBLIO SEARCH

Select Library: ASE Ettimadai Library

MaterialType: Journal | Title: Mathematics | Anywhere

Search Biblio | Advanced Biblio Search

Library	Title	Author	Subject	Edition	ISBN	Copies	Reserve	Detail View	OPAC List
No data available in table									

Total rows: 0

No Book With This Search Criteria.



In AUMS Home Page we will find this on the top right corner of the page.. Once we click on that icon ; it will pop out your name followed the Branch of Amrita that you're studying in

But this Icon finds of no use , because we are logging into AUMS with username as CB.EN.U4CYS210XX

- In which CB - Coimbatore
- EN - Engineering Course
- U4 - 4 Year Course
- CYS - Department of Branch
- Followed by Roll Number
- Maybe this Icon finds it's use in the View of Faculty Members..

