



38

TOTAL EMPLOYEES

33

Count of Email

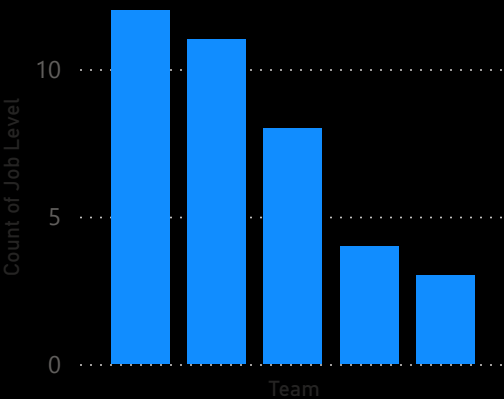
5

ABSENT

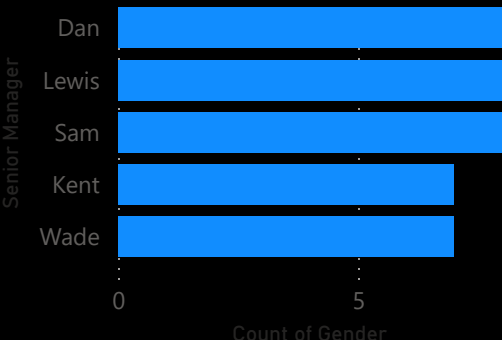
86.84%

Average of Attendance Status

Count of Job Level by Team



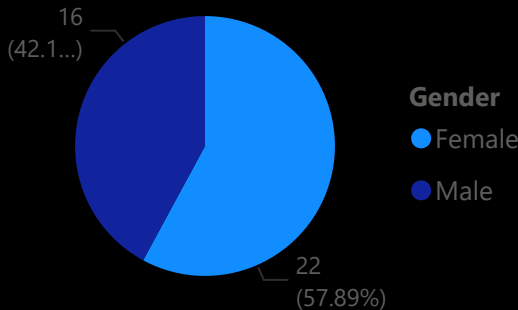
Count of Gender by Senior Manager



Sum of Salary by Team and Month



Count of Name by Gender




TEAM NAME

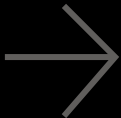
Team, Name, Training Model

- ☒ Team 1
- ☒ Team 2
- ☒ Team 3
- ☒ Team 4
- ☒ Team 5

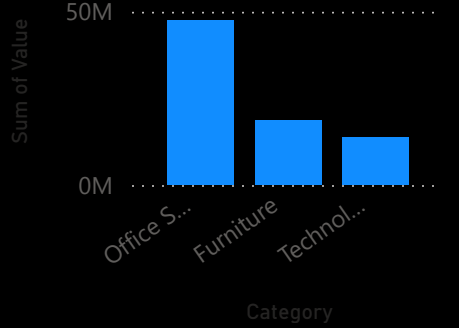
Sum of Salary by Name



Salary	Dan	Kent	Lewis	Sam	Wade	Total
10000	Daniel	Thomas	Charles	Joseph	David	Charles
17000				Charles		Charles
21000			Daniel			Daniel
15000	David		Paul			David
24000					Donald	Donald
25000	Jeff	Donald				Donald
20000	Edward			Mark		Edward
30000					Jeff	Jeff
11000			John			John
Total	Daniel	Donald	Charles	Charles	David	Charles



Sum of Value by Category



590.93K

sm

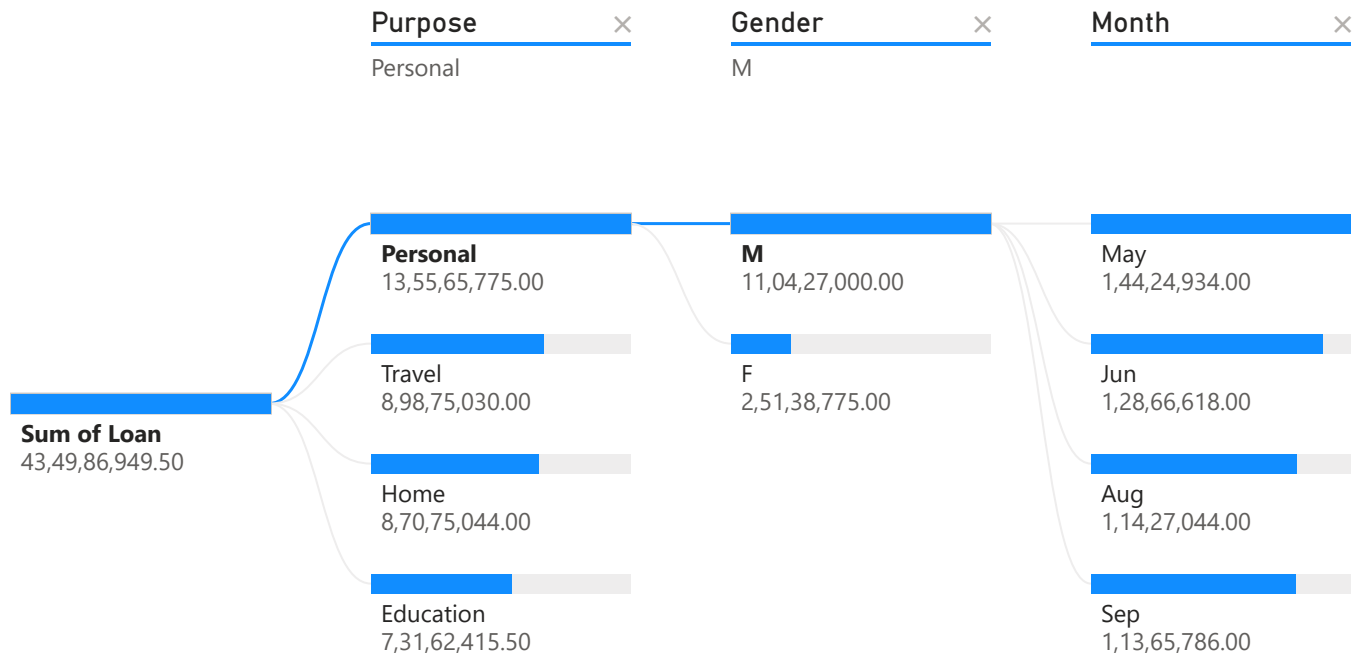
Sales%

3.66



2.16M

Pre sales



Key influencers Top segments



What influences Loan to ?

When...

....the average of Loan increases by

Sum of Salary goes up
48663.42

63.41K

Sum of Age is 46 - 70

26.61K

← On average when Sum of Salary increases, Loan also increases.

