

# Ecommerce Sales Dashboard

1.51M

Total Sales

7320

Total orders

206.91

Avg. Order Value

3660

Total Customers

Purchase Month

1 11



18.83

Average Discount

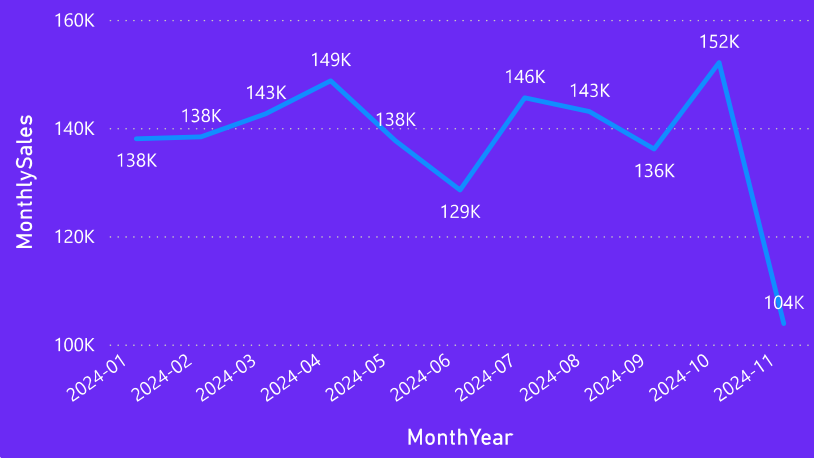
Category

- ☐ Beauty
- ☐ Books
- ☐ Clothing
- ☐ Electronics
- ☐ Home & Kitchen
- ☐ Sports
- ☐ Toys

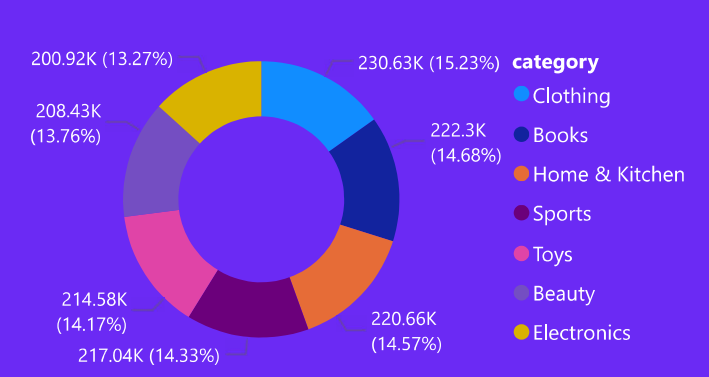
payment\_method

- ☐ Cash on Delivery
- ☐ Credit Card
- ☐ Debit Card
- ☐ Net Banking
- ☐ UPI

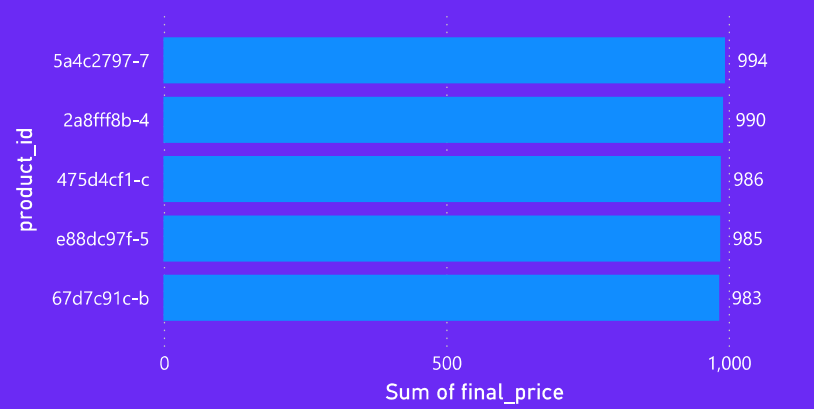
Monthly Sales Trend



Sales by Category



Top 5 Products by Revenue



Sales Breakdown by Category and Product

category Clothing Books Home & Kitchen Sports Toys Others

