

Pizza Sales



Total Revenue

\$817,860

Avg Order

\$38

Busiest Days and Times

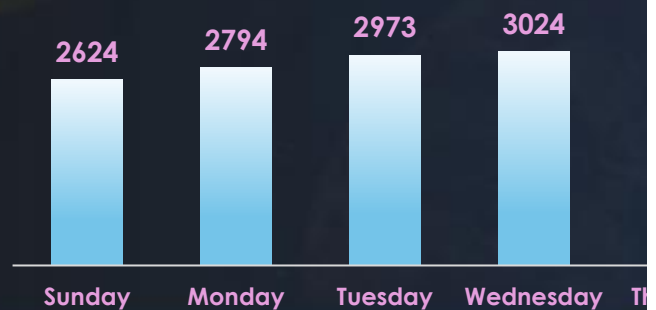
Days

Orders are **highest** on Friday/Saturday Evenings

Times

Max. Orders are from 12pm-1pm and after 4pm-8pm

Daily Trend for Total Orders

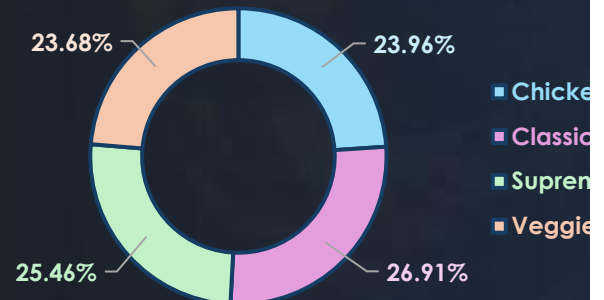


Max Sales and Orders

Max. Sales and Total Orders by Category and Size

Classic Category
Large Size Pizza

% of Sales by Pizza Category



Best and Worst Sellers

Best

Classic Deluxe & Chicken Pizzas

Worst

The Brie Carre Pizza is at the bottom in orders and revenue

Top 5 Best Sellers by Total Pizzas Sold



Order Value

8.31

Total Pizza Sold

49574

Total Orders

21350

Avg Pizzas

\$2

3239

3538

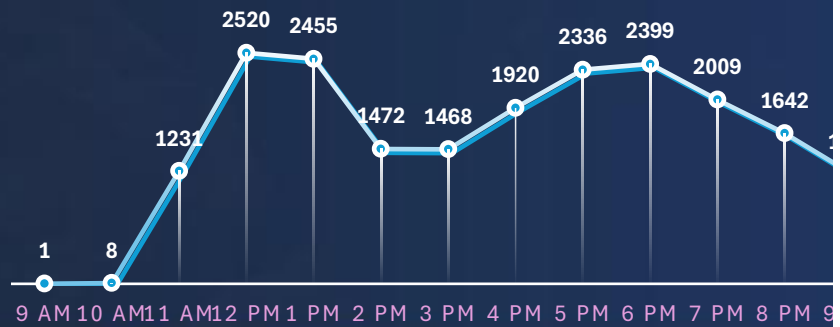
3158

Thursday

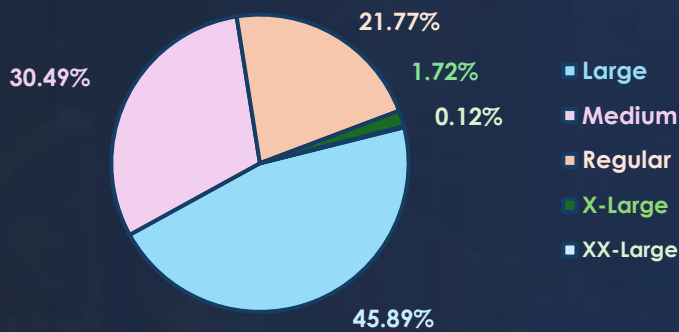
Friday

Saturday

Hourly Trend for Total Orders



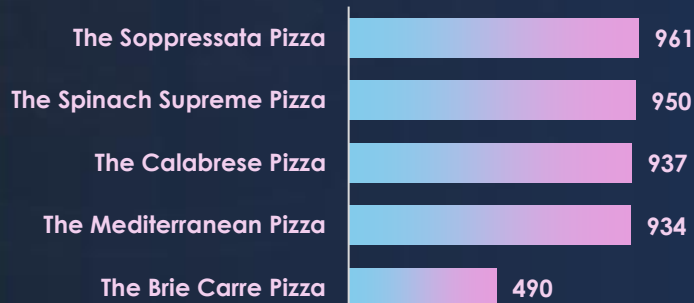
% of Sales by Pizza Size



Total Pizzas Sold by Pizza Category



Bottom 5 Worst Sellers by Total Pizzas Sold



order_date

All Periods

2015

JAN

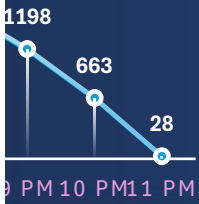
FEB

MAR

APR

s Per Order

.32



ry



MONTHS ▾

MAY



