



# EXECUTIVE DASHBOARD

Select Year  
2016 2017 2018

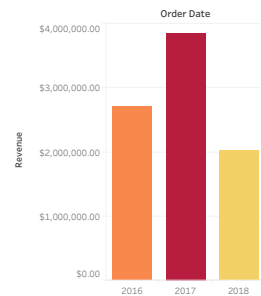
## Summary for All

\$8,578,988.88	\$7,078.00	\$1,615.00	\$1,444.00
Revenue	Total Units	Distinct count of Order Id	Distinct count of Customers

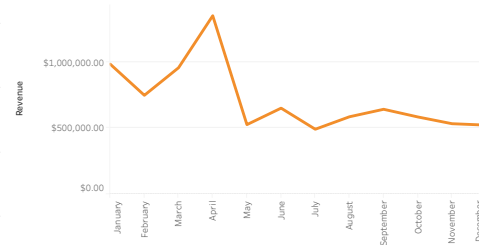
## Profitability at a glance for All Region

State  
All

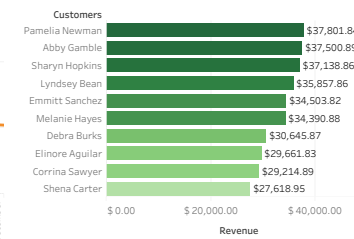
### Revenue / Year



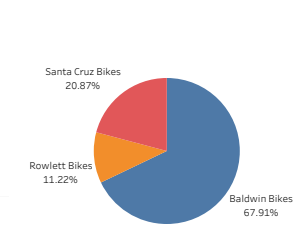
### Revenue / Month



### Top 10 Customers



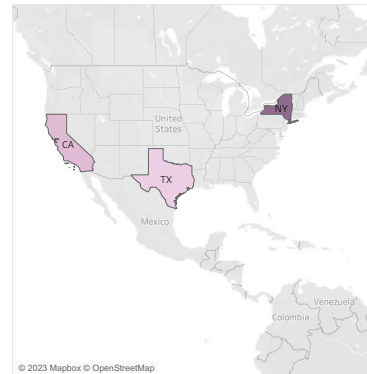
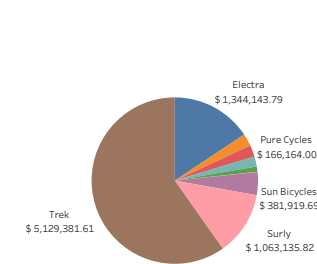
### Revenue / Store



### Revenue / Category



### Revenue / Brand



### Revenue Per Sales Rep

