

HR ANALYTICS DASHBOARD

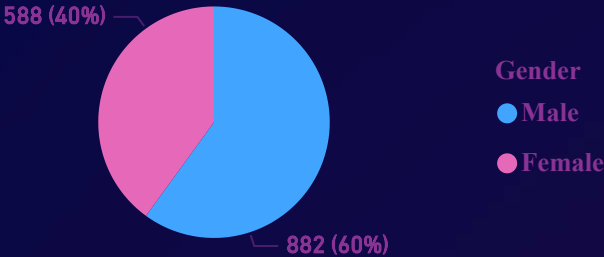
TOTAL
EMPLOYEES
1470

ATTRITION
237.00

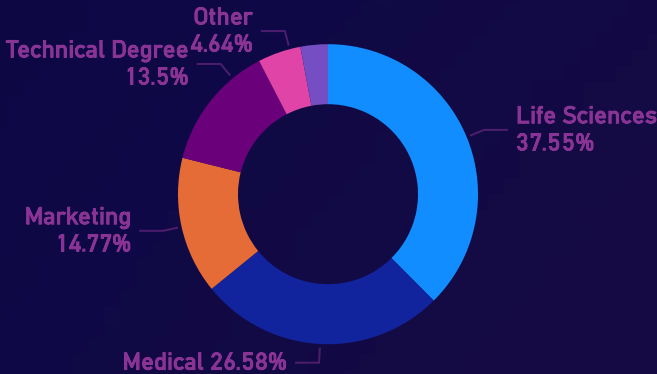
ATTRITION RATE
16.12%

- DEPARTEMENT
- ☐ Human Resources
- ☐ Research & Development
- ☐ Sales

EMPLOYEES



ATTRITION BY EDUCATION

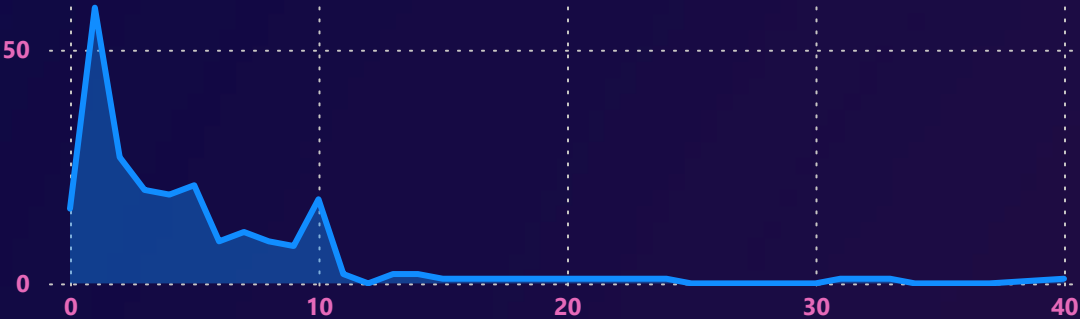


JobRole	1	2	3	4	Total
Sales Representative	7.00	10.00	9.00	7.00	33.00
Sales Executive	16.00	9.00	18.00	14.00	57.00
Research Scientist	13.00	10.00	15.00	9.00	47.00
Research Director	0.00	1.00	1.00	0.00	2.00
Manufacturing Director	2.00	2.00	4.00	2.00	10.00
Manager	1.00	2.00	1.00	1.00	5.00
Laboratory Technician	20.00	8.00	21.00	13.00	62.00
Human Resources	5.00	2.00	3.00	2.00	12.00
Healthcare Representative	2.00	2.00	1.00	4.00	9.00
Total	66.00	46.00	73.00	52.00	237.00

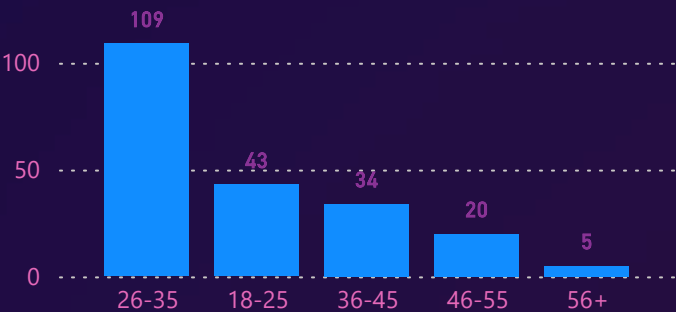
ATTRITION BY JOB ROLE



ATTRITION BY YEARS



ATTRITION BY AGE



ATTRITION BY SALARY

