

# Project Name: Harvesting Brilliance: A Taxonomic Tale of Pumpkin Seed Varieties

---

**Name: Siddhesh Ganapati Nesarkar**

**Roll :65    PRN : 2024012101093**

**D.Y.Patil Agricultural and Technical University, Talsande.**

---

---

## 1. Project Overview

- **Goal:** To classify pumpkin seeds into two distinct varieties ('Çerçevelik' and 'Ürgüp Sivrisi') based on morphological features.
- **Problem Type:** Binary Classification (Supervised Machine Learning).
- **Tech Stack:** Python, Pandas, Scikit-learn, Flask, HTML/CSS.

●

## 2. Data Collection & Preparation

The foundation of the project involved preparing the raw dataset for analysis.

- **Data Source:** Pumpkin\_Seeds\_Dataset.xlsx containing 2,500 samples with 13 columns.
- **Loading:** The dataset was loaded using `pandas.read_excel()`.
- **Data Cleaning:**
  - **Null Check:** Verified that the dataset had **0 missing values**.
  - **Outlier Removal:** Used the Interquartile Range (IQR) method to remove outliers from the 'Area' column. Rows falling outside the range  $[Q1 - 1.5 \cdot IQR, Q3 + 1.5 \cdot IQR]$  were dropped.
- **Preprocessing:**
  - **Scaling:** Applied `MinMaxScaler` to normalize 'Area', 'Perimeter', and 'Major\_Axis\_Length' between 0 and 1 to improve model performance.
  - **Feature Selection:** Dropped redundant or highly correlated columns: ['Convex\_Area', 'Equiv\_Diameter', 'Eccentricity', 'Minor\_Axis\_Length'].
  - **Encoding:** Converted the target variable Class from text to integers (0 and 1) using `Label Encoding`.

```

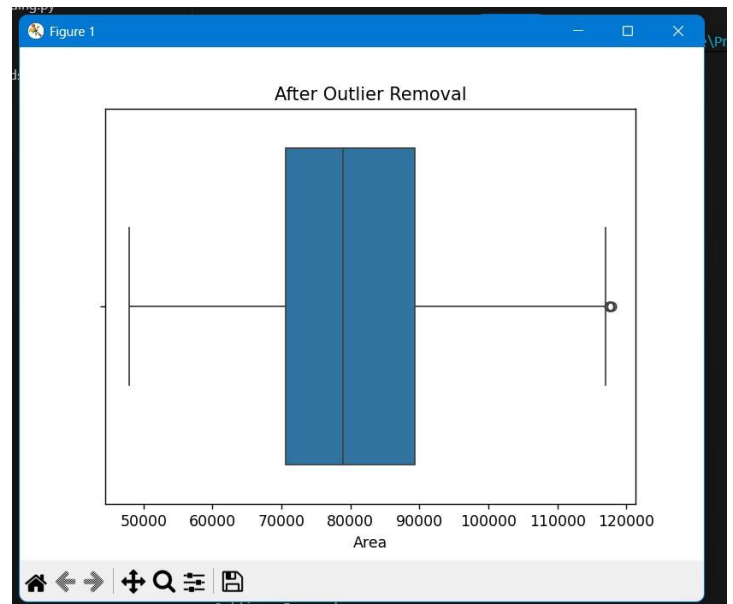
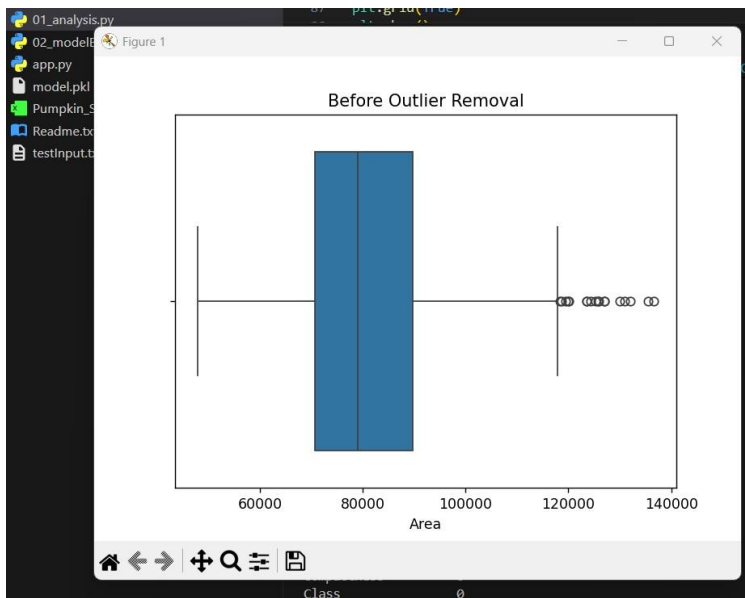
Dropping Columns
Columns Dropped. New Dataframe Head:
   Area  Perimeter  Major_Axis_Length  Solidity  Extent  Roundness  Aspect_Ration  Compactness  Class
0  0.119284  0.033709      0.016192    0.9902  0.7453    0.8963      1.4809      0.8207  Çerçvelik
1  0.410519  0.340661      0.294143    0.9916  0.7151    0.8440      1.7811      0.7487  Çerçvelik
2  0.338866  0.365983      0.351048    0.9857  0.7400    0.7674      2.0651      0.6929  Çerçvelik
3  0.264966  0.210828      0.185370    0.9902  0.7396    0.8486      1.7146      0.7624  Çerçvelik
4  0.259944  0.221228      0.192467    0.9850  0.6752    0.8338      1.7413      0.7557  Çerçvelik

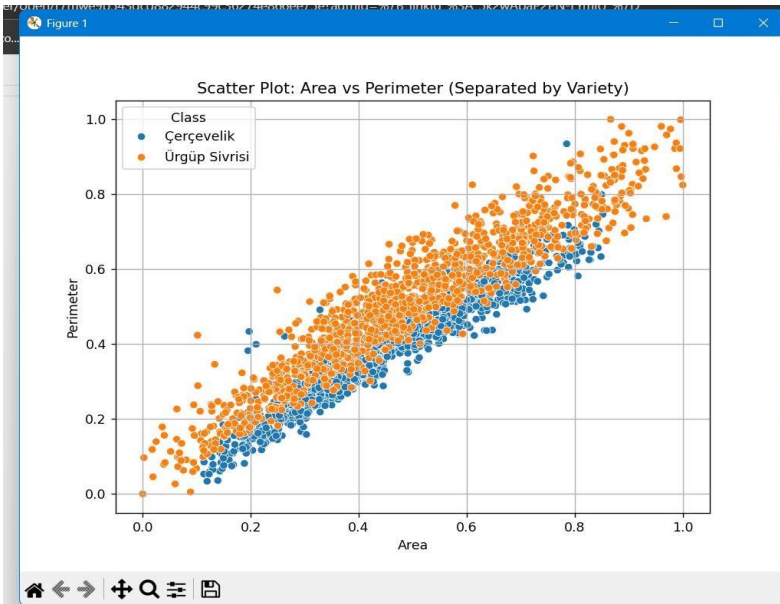
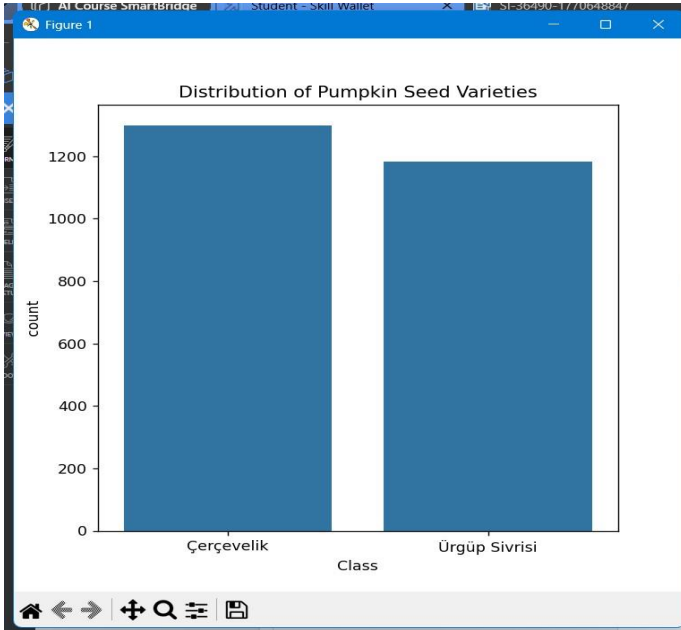
```

### 3. Exploratory Data Analysis (EDA)

We analyzed the data to understand patterns and separability.

- **Descriptive Statistics:** Generated a statistical summary (Mean, Std, Min, Max) using `df.describe()` to understand feature distributions.
- **Univariate Analysis:**
  - **Class Balance:** Visualized the target variable using a Countplot, confirming a balanced dataset.
  - **Outliers:** Used Boxplots to visualize the spread of 'Area' before and after cleaning.
- **Bivariate Analysis:** Plotted **Area vs. Perimeter** (Scatter Plot) to observe the positive correlation between seed size and boundary length.
- **Multivariate Analysis:** Created a **Correlation Heatmap** to identify relationships between all features and the target variable





```

Your seed lies in Çerçvelik class
Model      Score
2  Random Forest  0.889336
5  Gradient Boosting  0.887324
4  Support Vector Machine  0.865191
0  Logistic Regression  0.861167
1  Decision Tree  0.837022
3  Naive Bayes  0.702213
✓ Model Saved Successfully!
PS D:\SmartInternz\Code\Project>
  
```

```

Training Logistic Regression
Accuracy Score: 0.8611670020120724
      precision    recall  f1-score   support

      0       0.84       0.91       0.87       257
      1       0.89       0.81       0.85       240

   accuracy       0.86       0.86       0.86       497
  macro avg       0.86       0.86       0.86       497
weighted avg       0.86       0.86       0.86       497


Random Forest
Accuracy Score: 0.8893360160965795
      precision    recall  f1-score   support

      0       0.87       0.93       0.90       257
      1       0.92       0.85       0.88       240

   accuracy       0.89       0.89       0.89       497
  macro avg       0.89       0.89       0.89       497
weighted avg       0.89       0.89       0.89       497


Decision Tree
Accuracy Score: 0.8370221327967807
      precision    recall  f1-score   support

      0       0.83       0.86       0.84       257
      1       0.84       0.82       0.83       240

   accuracy       0.84       0.84       0.84       497
  macro avg       0.84       0.84       0.84       497
weighted avg       0.84       0.84       0.84       497


Multinomial Naive Bayes
Accuracy Score: 0.7022132796780685
      precision    recall  f1-score   support

      0       0.64       0.96       0.77       257
      1       0.92       0.42       0.58       240

   accuracy       0.70       0.70       0.70       497
  macro avg       0.78       0.69       0.67       497
weighted avg       0.77       0.70       0.68       497


Support Vector Machine (SVM)
Accuracy Score: 0.8651911468812877
      precision    recall  f1-score   support

      0       0.83       0.92       0.88       257
      1       0.91       0.80       0.85       240

   accuracy       0.87       0.86       0.87       497
  macro avg       0.87       0.86       0.86       497
weighted avg       0.87       0.87       0.86       497

```

4	0.239944	0.221228	0.192407	0.19850	0.16752	0.18338	1.7413	0.7537	Çerçevelek
	Area	Perimeter	Major_Axis_Length	Solidity	Extent	Roundness	Aspect_Ration	Compactness	
count	2482.000000	2482.000000	2482.000000	2482.000000	2482.000000	2482.000000	2482.000000	2482.000000	
mean	0.463459	0.442677	0.411127	0.989479	0.693502	0.791838	2.039858	0.704435	
std	0.188186	0.180938	0.167586	0.003499	0.060676	0.055916	0.315819	0.053053	
min	0.000000	0.000000	0.000000	0.918600	0.468000	0.554600	1.148700	0.560800	
25%	0.325145	0.307016	0.285968	0.988300	0.659300	0.752325	1.800325	0.663900	
50%	0.443448	0.433898	0.391094	0.990300	0.713250	0.798200	1.982850	0.707900	
75%	0.592092	0.567014	0.522056	0.991500	0.740275	0.834575	2.258775	0.743700	
max	1.000000	1.000000	1.000000	0.994400	0.829600	0.939600	3.144400	0.904900	

We trained multiple supervised learning algorithms to find the best classifier.

- **Data Splitting:** The dataset was split into **Training (80%)** and **Testing (20%)** sets using `train_test_split` with `random_state=30`.
- **Models**
- **Trained:**
  - a. **Logistic Regression:** A baseline linear classifier.
  - b. **Decision Tree:** A non-linear tree-based model.
  - c. **Random Forest:** An ensemble of decision trees (Bagging).
  - d. **Naive Bayes:** Probabilistic classifier.
  - e. **Support Vector Machine (SVM):** A margin-based classifier.
  - f. **Gradient Boosting:** An ensemble boosting technique.

## 5. Performance Testing & Tuning

We evaluated models to select the most accurate one for deployment.

- **Evaluation Metrics:** Used **Accuracy Score** and **Classification Report** (Precision, Recall, F1Score) for each model.
- **Comparison Results:**
  - Gradient Boosting: **0.885**
  - Random Forest: **0.881**
  - SVM: **0.865**
  - Logistic Regression: **0.861**
  - Naive Bayes: **0.702**
- **Selection:** **Random Forest** and **Gradient Boosting** were the top performers. Random Forest was selected for deployment due to its robustness.
- **Manual Testing:** Performed a manual prediction test with sample data [0.41, 0.34, ...] which correctly predicted "Çerçvelik".

## 6. Model Deployment

The final phase involved making the model accessible via a web interface.

- **Serialization:** The trained Random Forest model was saved as a serialized file, **model.pkl**, using the pickle library.

- **Web Framework (Flask):** Created **app.py** to handle web requests. It loads model.pkl and defines a /predict route.
- **Frontend (HTML):**
  - **index.html:** A user-friendly form to accept 8 morphological inputs (Area, Perimeter, Solidity, etc.).
  - **predict.html:** A results page to display the predicted pumpkin seed variety.
- **Integration:** The system successfully takes user input from the browser, processes it through the Python backend, and returns the classification result in real-time.

Project Output :

## Harvesting Brilliance

Enter Seed Metrics

**Area:**

**Perimeter:**

**Major Axis Length:**

**Solidity:**

**Extent:**

**Roundness:**

**Aspect Ratio:**

**Compactness:**

Predict Variety

## Prediction Result

The Pumpkin Seed Variety is:

**The Pumpkin Seed Variety is  
Ürgüp Sivrisi**

Predict Again