

HR Analysis Dashboard

Associates Degree

Bachelor's Degree

Doctoral Degree

High School

Master's Degree

Overall Employees

1470

Attrition

237

Attrition%

16%

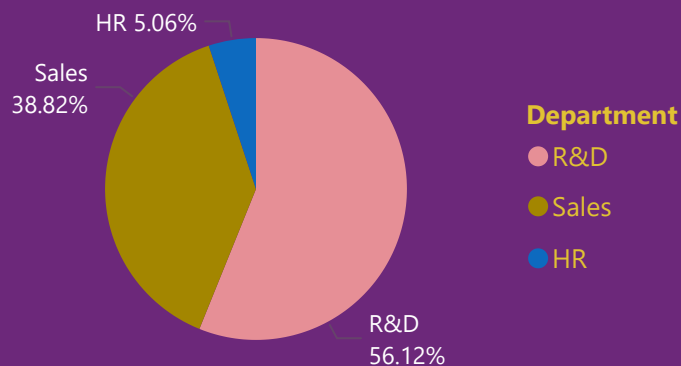
Active Employees

1233

Average Age

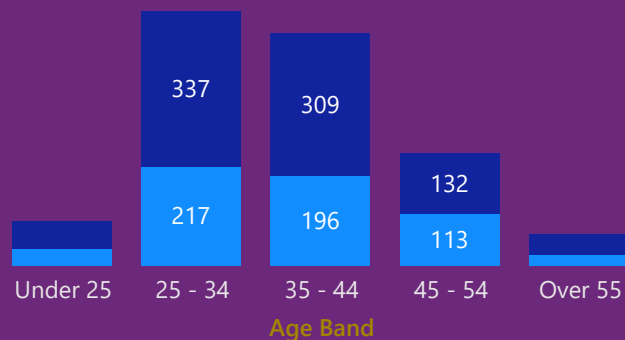
37

Department wise Attrition



No Of Employee By Age Group

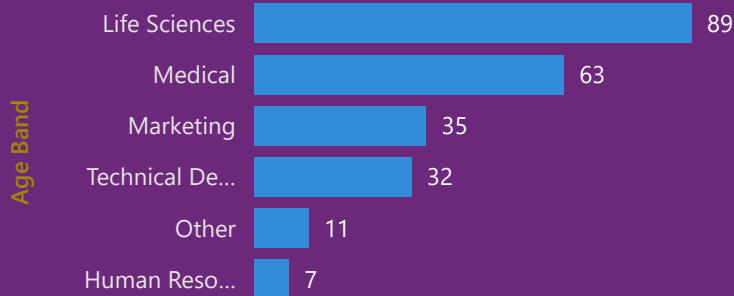
Gender ● Female ● Male



Job Satisfaction Rating

Job Role	1	2	3	4
Healthcare Representative	26	19	43	43
Human Resources	10	16	13	13
Laboratory Technician	56	48	75	80
Manager	21	21	27	33
Manufacturing Director	26	32	49	38
Research Director	15	16	27	22
Research Scientist	54	53	90	95
Sales Executive	69	54	91	112
Sales Representative	12	21	27	23

Education wise Attrition



Attrition rate by Gender for different Age Groups

