

Segment Report

CITY LEVEL SALES REPORT

Country	Region	Market	City	Sum of Sales
Algeria	Africa	Africa	Ain Oussera	238.08
Algeria	Africa	Africa	Algiers	9,270.06
Algeria	Africa	Africa	Annaba	2,921.43
Algeria	Africa	Africa	Baraki	677.70
Algeria	Africa	Africa	Barika	239.46
Algeria	Africa	Africa	Batna	1,733.31
Algeria	Africa	Africa	Bechar	150.06
Algeria	Africa	Africa	Bejaia	631.98
Total				1,26,42,501.91

STATE LEVEL SALES REPORT

Country	Region	Market	State	Sum of Sales
Algeria	Africa	Africa	Alger	9,270.06
Algeria	Africa	Africa	Annaba	2,921.43
Algeria	Africa	Africa	Batna	1,972.77
Algeria	Africa	Africa	Bechar	150.06
Algeria	Africa	Africa	Bejaia	631.98
Algeria	Africa	Africa	Constantine	1,573.65
Algeria	Africa	Africa	Djelfa	1,518.78
Algeria	Africa	Africa	Guelma	3,664.71
Algeria	Africa	Africa	Lebanon	700.00
Total				1,26,42,501.91

MARKET LEVEL SALES REPORT

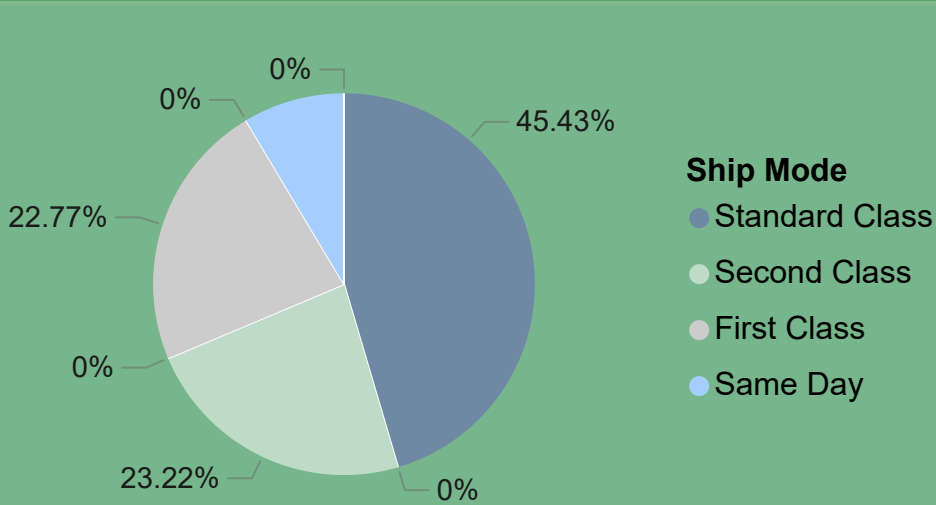
Country	Market	Sum of Sales
United States	US	22,97,200.86
Australia	APAC	9,25,235.85
France	EU	8,58,931.08
China	APAC	7,00,562.03
Germany	EU	6,28,840.03
Mexico	LATAM	6,22,590.62
India	APAC	5,89,650.11
United Kingdom	EU	5,28,576.30
Total		1,26,42,501.91

REGION LEVEL SALES REPORT

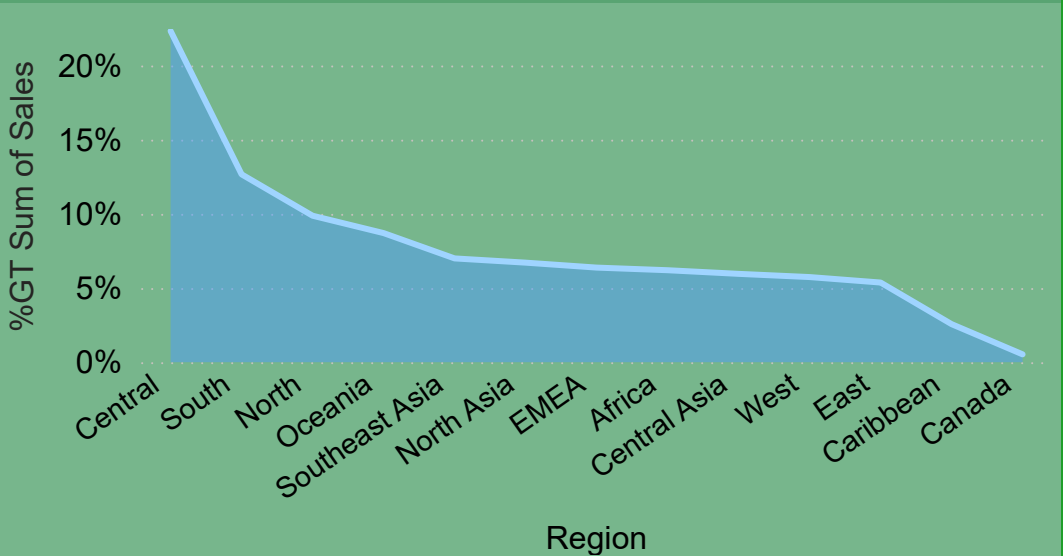
Country	Region	Sum of Sales
Australia	Oceania	9,25,235.85
France	Central	8,58,931.08
United States	West	7,25,457.82
China	North Asia	7,00,562.03
United States	East	6,78,781.24
Germany	Central	6,28,840.03
Mexico	North	6,22,590.62
India	Central Asia	5,89,650.11
Total		1,26,42,501.91

Segment Visuals

PERCENTAGE OF SHIPING BASED ON SHIP MODE



REGION WISE SALES REPORT



12.64M

Sum of Sales

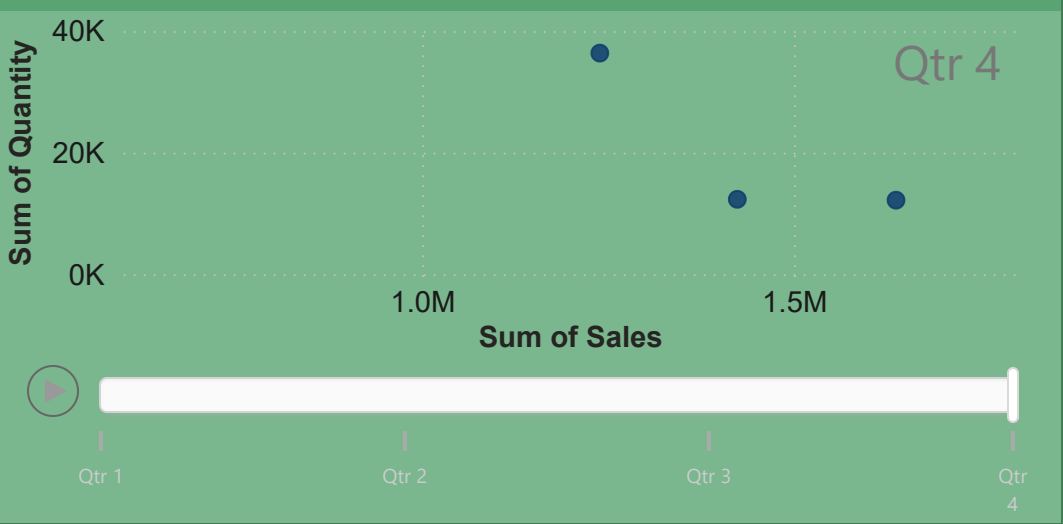
1.47M

Sum of Profit

PERCENTAGE OF SHIPING BASED ON SHIP MODE

Ship Mode	%GT Count of Shipping Cost
First Class	29.39%
Same Day	12.86%
Second Class	34.31%
Standard Class	66.05%
Total	100.00%

SUM OF SALES & SUM OF QUANTITY BY CATEGORY AND QUARTER



CATEGORY

Furniture

Office Supplies

Technology

# Map Visualization

