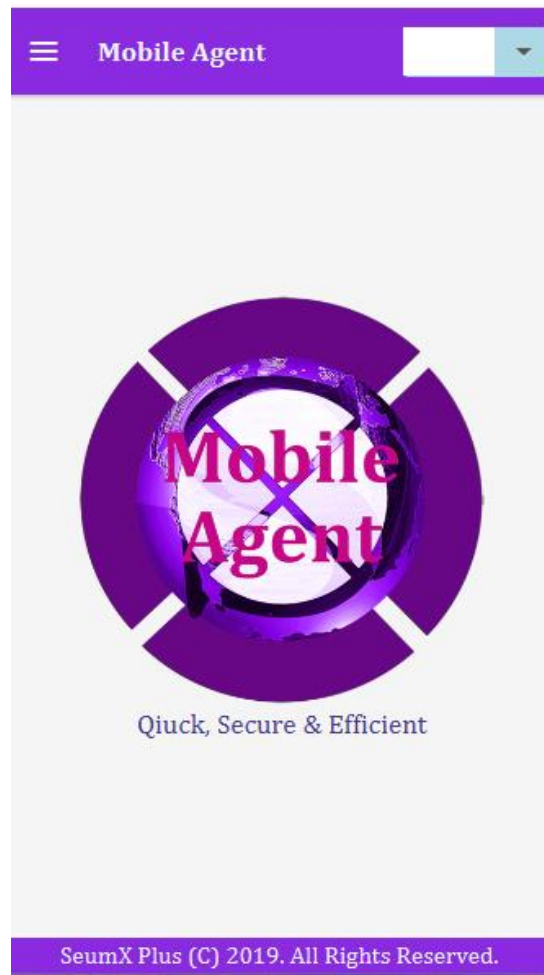


SEUMX MOBILE AGENT MANUAL

This manual will help you learn the basics of using this application the android platform. After launching the applications on your device, you will get the home display as shown in fig.1 below.



PERFORMING TRANSACTIONS

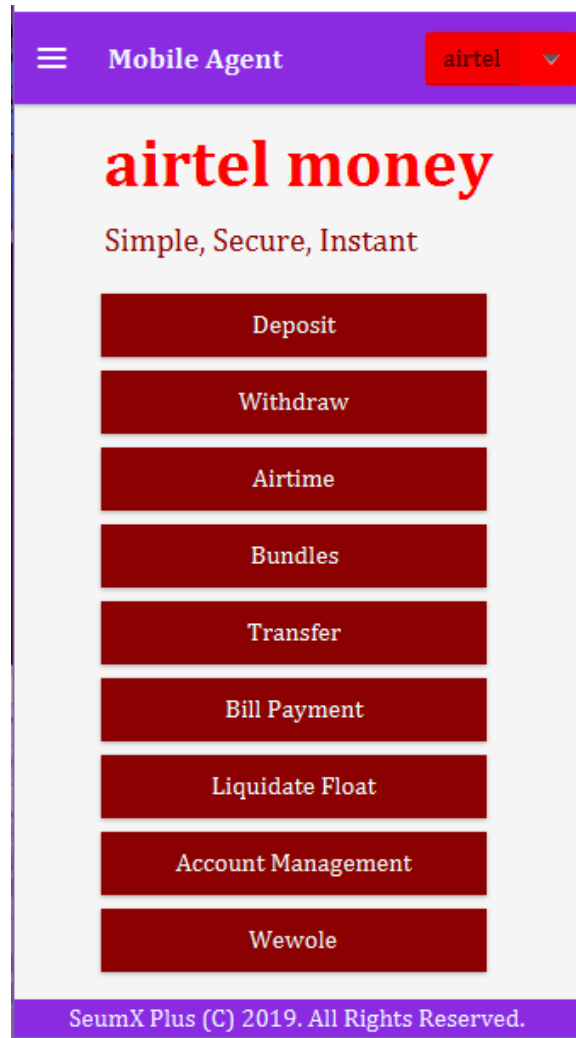
I) AIRTEL MONEY

On the upper right corner of the home screen, there is a combo selection as shown in the fig.2 below.



Tap on the combo above to change networks of transaction

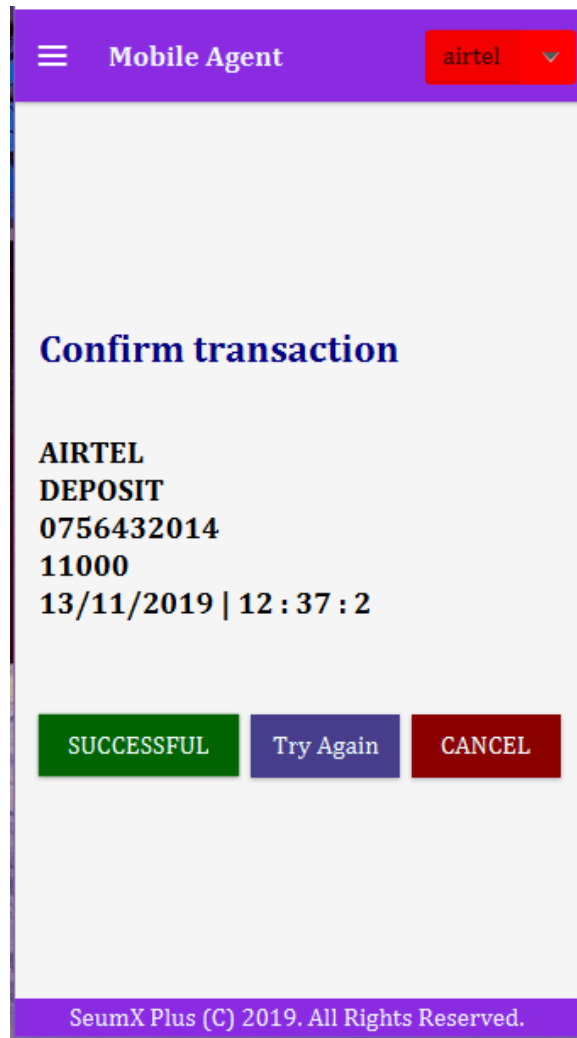
Select airtel and the display will change as follows.



Airtel money transactions are displayed as above, you can now perform them by submitting them in.

NB: Select sim (airtel) if asked by system.

You will be prompted to confirm the transaction with pin if the values are entered correctly. After the screen below will be displayed.



If your transaction was successful, click on SUCCESSFUL button. If there was disturbance and you wish to try perform that very transaction, click on TRY AGIN button. If the transaction is unsuccessful then click on cancel to return.

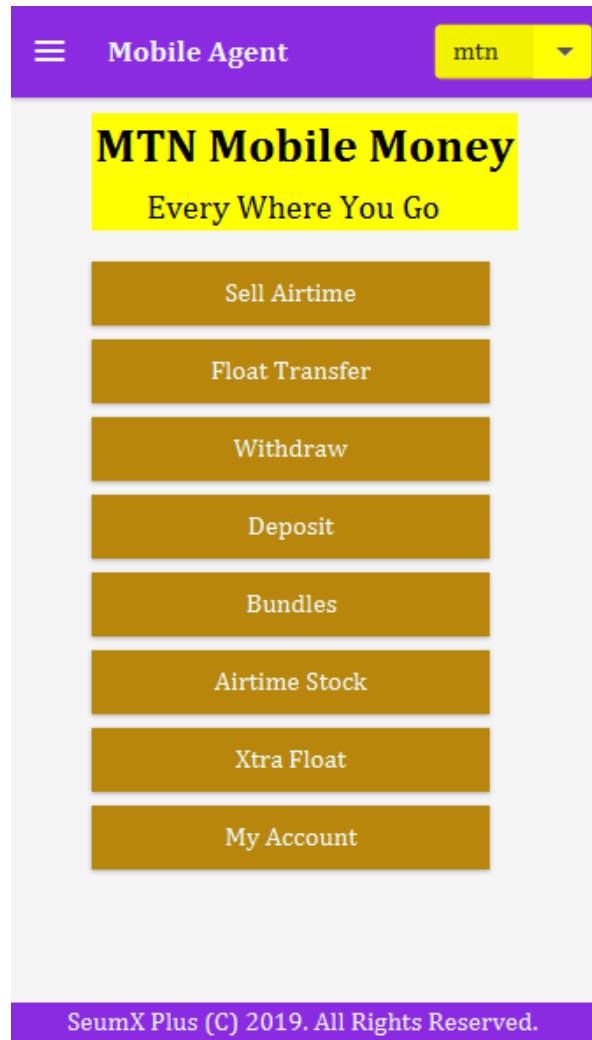
All your transactions will be saved in the inbuilt app database.

II) MTN MOBILE MONEY



Tap on the combo above to change networks of transaction

Select mtn and the display will change as follows.



These are mtn transactions you can perform with this app.

Transactions are completed the same way as it works with airtel money.


NOTE: All airtel and mtn transactions will only performed if an agent line is inserted into the device.

MAIN MENU

At the right upper corner of the scene the is the button below.



Click button and the screen will be as below.



- a) Select theme combo to change the theme color.
- b) Select transactions to view all transactions as below.



Sort transactions by date, number, tr type, network etc.

c) Select Reports to make reports and save them by date as below.

← Mobile Agent

REPORTS

13/11/2019

RequestReport

Save

SEUMX MOBILE AGENT
REPORT : 13/11/2019

AIRTEL MONEY

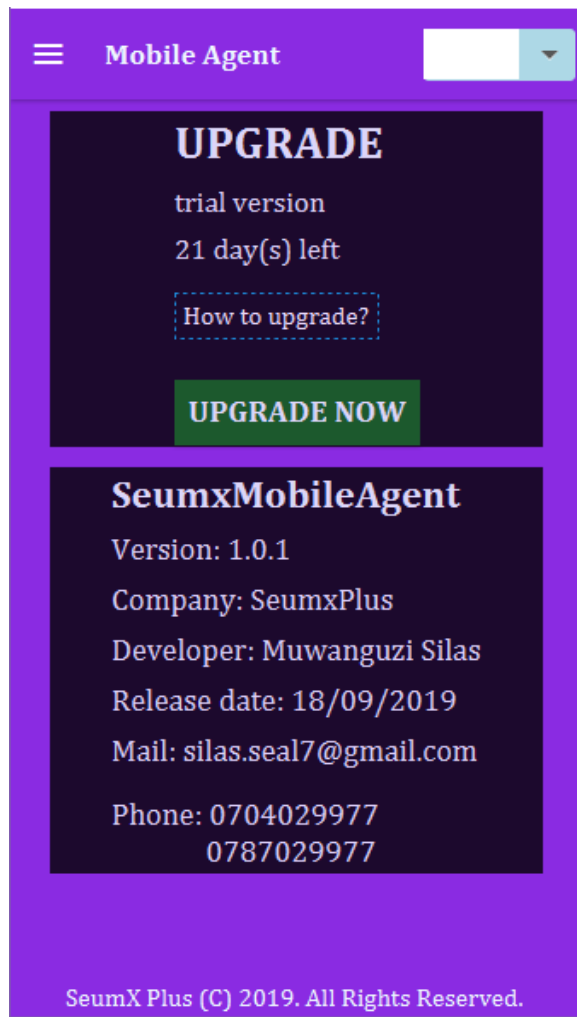
Total_Deposit : 11000
Total_Airtime : 1500
Total_Transfer : 200000

MTN MOBILE MONEY

Total_Deposit : 0
Total_Airtime : 0
Total_Transfer : 500000

SeumX Plus (C) 2019. All Rights Reserved.

d) Select Upgrade to view your app version and upgrades as below.



e) Select about to read about file of the application

SEUMX MOBILE AGENT

This application was developed by SeumX Plus to make mobile money transactions easier and faster for Mobile Money Agents. The app comes with both Airtel Money and MTN Mobile Money tools to perform transactions on either networks.

Application key features include:-

- Collecting data and sending USSD requests from User.
- Saving all transactions performed to database.
- Retrieving saved data from database.
- Generating reports.
- Sharing reports.

SeumX Mobile Agent application is still an ongoing project and we are working to bring you a better version of this application. So keep checking for updates.

NOTE: Always look out for updates and