

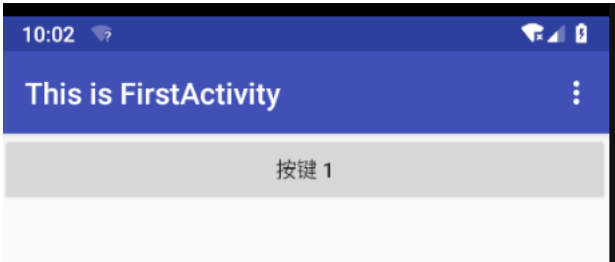
# 韩山师范学院实验报告

姓名：陈淑美      专业： 软件工程      班级：20181181      学号：2018118105  
科目： Android 应用开发      实验日期：2020.10  
实验题目： 实验四 Intent 应用，特别是系统内置隐含 Intent 和自定义的 Intent 的使用

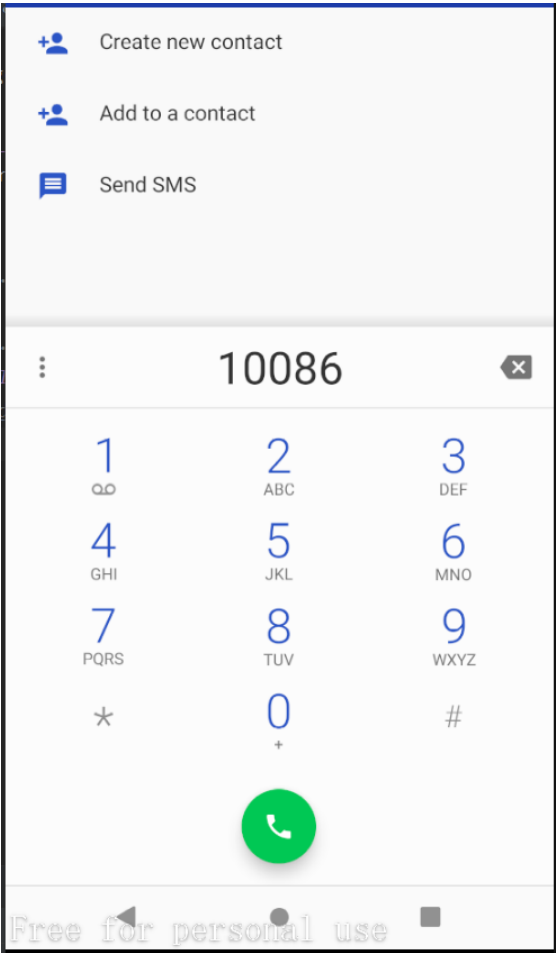
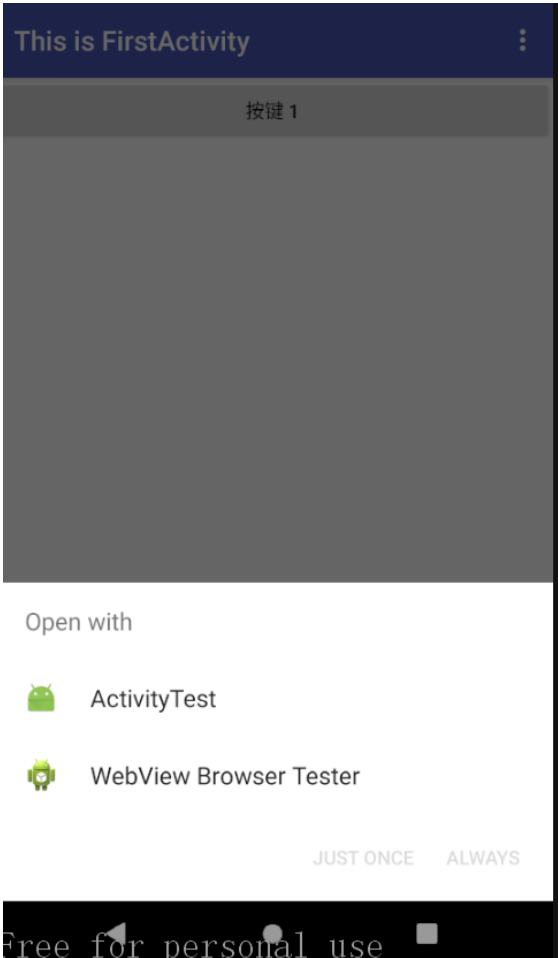
【实验结果】

启动-->

```
com.example.activitytest D/BaseActivity: FirstActivity
com.example.activitytest D/FirstActivity: Task id is 2
```



按键 1-->



或

启动-->

```
/com.example.activitytest D/BaseActivity: FirstActivity
/com.example.activitytest D/FirstActivity: Task id is 7
```



按键 1-->

```
/com.example.activitytest D/BaseActivity: SecondActivity  
/com.example.activitytest D/SecondActivity: Task id is 7  
/com.example.activitytest D/FirstActivity: hello FirstActivity.  
/com.example.activitytest D/FirstActivity: onRestart  
/com.example.activitytest D/SecondActivity: onDestroy
```



按键 2-->返回

```
/com.example.activitytest D/BaseActivity: SecondActivity  
/com.example.activitytest D/SecondActivity: Task id is 7  
/com.example.activitytest D/FirstActivity: Hello FirstActivity  
/com.example.activitytest D/FirstActivity: onRestart  
/com.example.activitytest D/SecondActivity: onDestroy
```

或

启动-->



```
/com.example.activitytest D/BaseActivity: FirstActivity  
/com.example.activitytest D/FirstActivity: Task id is 8
```

按键 1-->

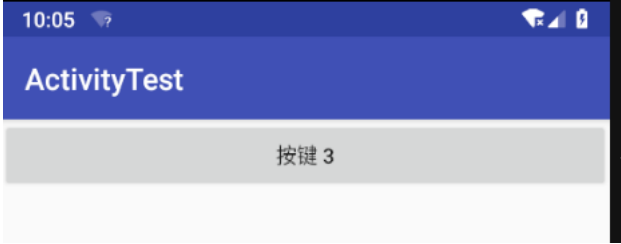
```
/com.example.activitytest D/BaseActivity: SecondActivity  
/com.example.activitytest D/SecondActivity: Task id is 9
```



韩山师范学院实验报告

按键 2-->

```
/com.example.activitytest D/BaseActivity: ThirdActivity  
/com.example.activitytest D/ThirdActivity: Task id is 8
```



按键 3-->退回主页

【教师评语和成绩】

成绩:

指导教师:

日期: