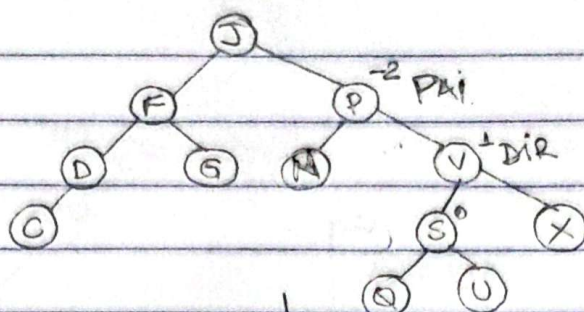


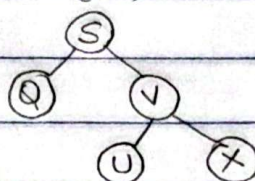
Q1A

-L



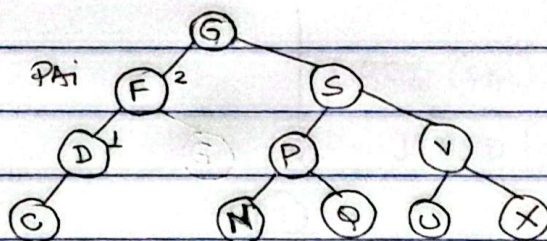
↓ RDE (PM)

1° RSD (DIR)

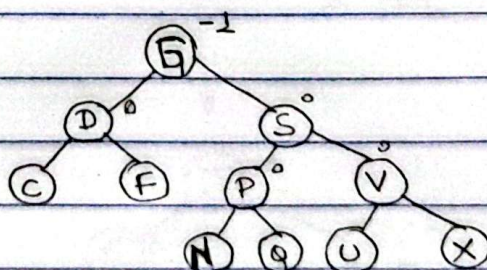


2° RSE (PM)

-J

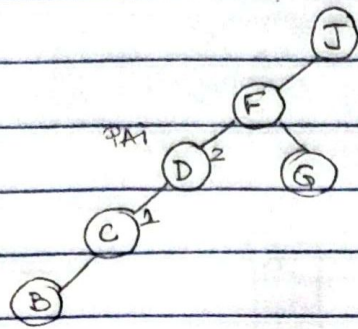


↓ RSD (PM)

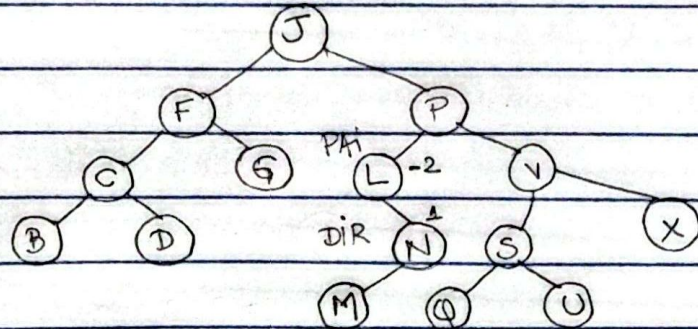


Q1B

+B

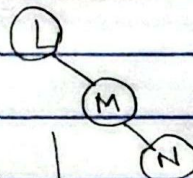


RSD (PAI)

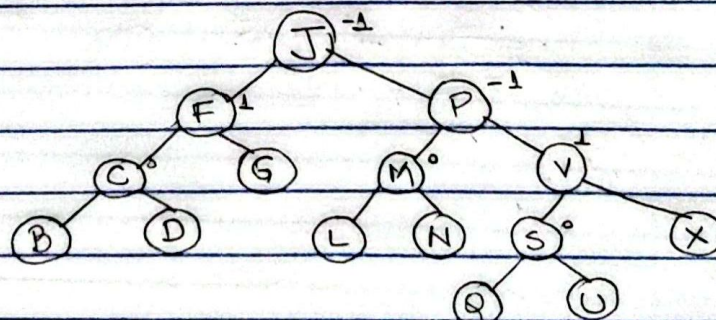


RDE (PAI):

J° RSD (DIR)



2° RSE (PAI)



Q2

MP

55	30	67	10	40
33	74	81	47	93
	44	63	57	35
			71	
			86	
			45	

P1: 10, 30, 40, 47, 55, 57,
67, 71, 74, 81, 86, 93 = 12 elems

MP

33	14	63	45	85
54	15	90	7	76
21	44	50		2
	28			

P2: 14, 15, 33, 35, 44, 45, 54,
63, 76, 90 = 10 elems

MP

21	23	50	7	2
			3	
			5	
			1	

P3: 2, 3, 5, 7, 21, 23, 50 = 7 elems

MP

0	0	0	0	1
---	---	---	---	---

P4: 1