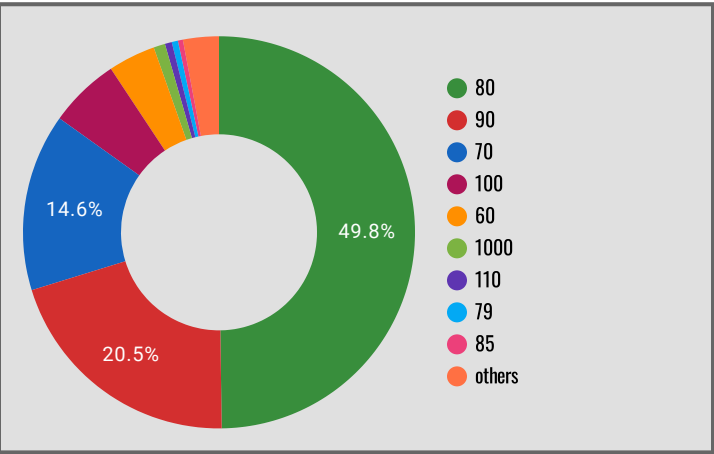


SMOKING		COUNT ▾
0		91.19%
1		8.81%

ACTIVITY		COUNT ▲
0		19.63%
1		80.37%

ALCOHOL		COUNT ▾
0		94.62%
1		5.38%

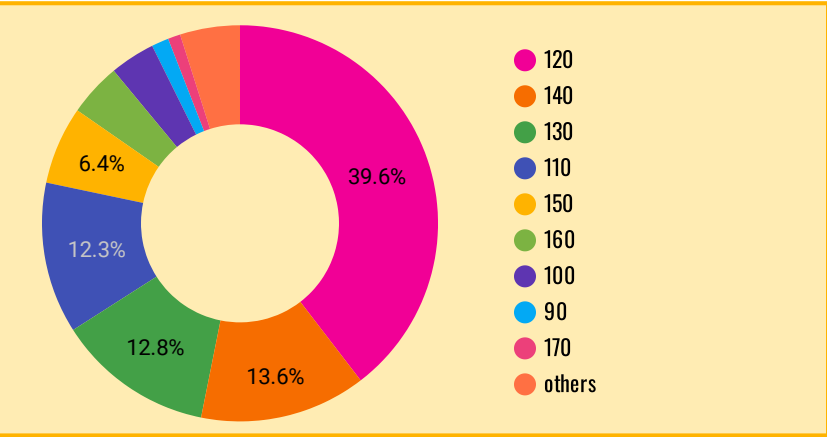
## DIASTOLIC BLOOD PRESSURE



# CARDIOVASCULAR DISEASE PREDICTION AND ANALYSIS



## SYSTOLIC BLOOD PRESSURE



GLUCOSE		COUNT ▾
1		84.97%
3		7.62%
2		7.41%

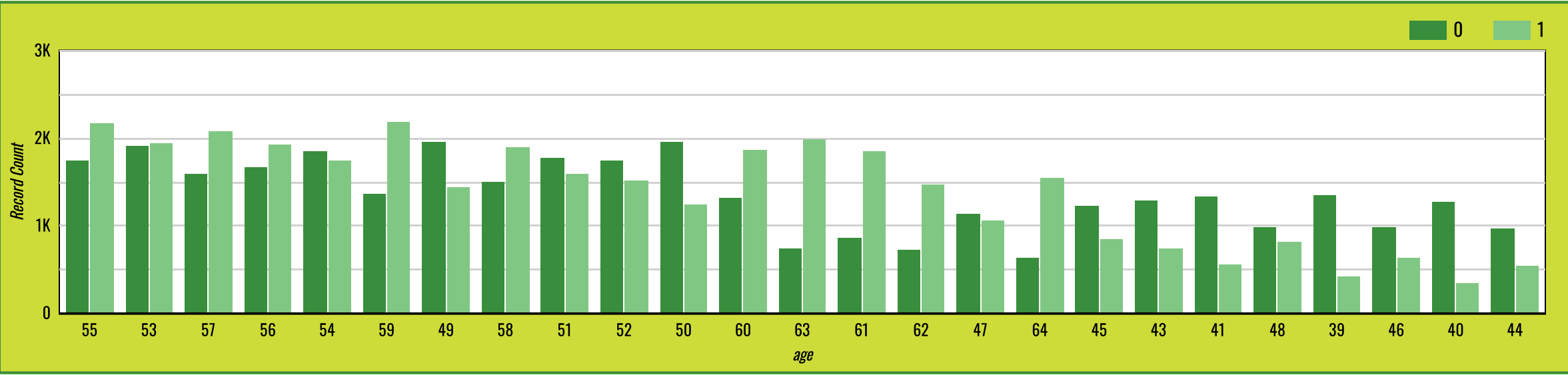
CHOLESTEROL		COUNT ▾
1		74.84%
2		13.64%
3		11.52%

Data Points  
**70,000**

## PIVOT TABLE

cardio / Record Count		
GENDER	1	0
1	22,616	22,914
2	12,363	12,107

## BAR CHART



## BOXPLOT FOR HEIGHT AND WEIGHT

