

JEOPARDY!

- **New Game**

- **Load Game**

- **Game
Templates**

- **Import/
Export**



The Jeopardy! logo is displayed on a screen. The word "JEOPARDY!" is in a large, bold, yellow, three-dimensional font. The background of the screen shows a sunset or sunrise over a body of water with a starry sky above.

Nach Play Button:

Games Settings

Team 1

Team 2

Add Team (not sure if
more then 2 teams)

**Chose Game
Template**

*(Opens Popup with
selection)*

Done

The next picture is how the main ingame view looks. The game works with one Gamemaster who will confirm or reject given answers. Thus telling the game what team will get the points.

Team 2s turn

Settings

JEOPARDY!

JEOPARDY!

JEOPARDY!

JEOPARDY!

JEOPARDY!

JEOPARDY!

\$400

\$400

\$400

\$400

\$400

\$400

\$800

\$800

\$800

\$800

\$800

\$800

\$1200

\$1200

\$1200

\$1200

\$1200

\$1200

\$1600

\$1600

\$1600

\$1600

\$1600

\$1600

\$2000

\$2000

\$2000

\$2000

\$2000

\$2000


Team 1

21200€

Team 2

11000€

42



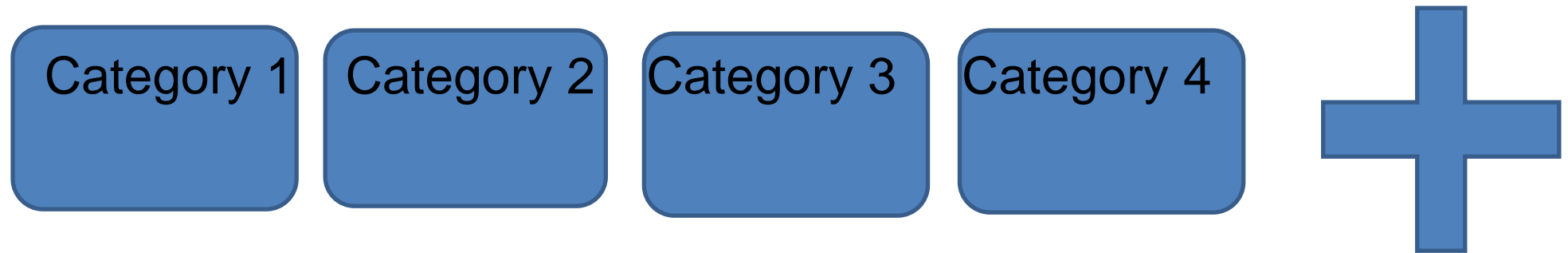
Gamemaster will now press a button
deciding if answer is right or wrong (Green
flash if correct, Red flash if false)

Einstellungen

- Save Game**
- Load Game**
- Mute Sound**
- Exit Game**
- Exit Settings**

When Creating or Editing Template: (Editing fields will be preset)

Choose Category



JEOPARDY!

JEOPARDY!

JEOPARDY!

JEOPARDY!

JEOPARDY!

JEOPARDY!

\$400

\$400

\$400

\$400

\$400

\$400

\$800

\$800

\$800

\$800

\$800

\$800

\$1200

\$1200

\$1200

\$1200

\$1200

\$1200

\$1600

\$1600

\$1600

\$1600

\$1600

\$1600

\$2000

\$2000

\$2000

\$2000


\$2000

\$2000

Clicking on a field will open this:

Statement:

Answer:



The next couple of points are possibilities that are not sure if we do

Import/Export

We want possibility to Import/Export into from/file
(Choose Directory).

Load/Save Game

Loading and Saving Game.