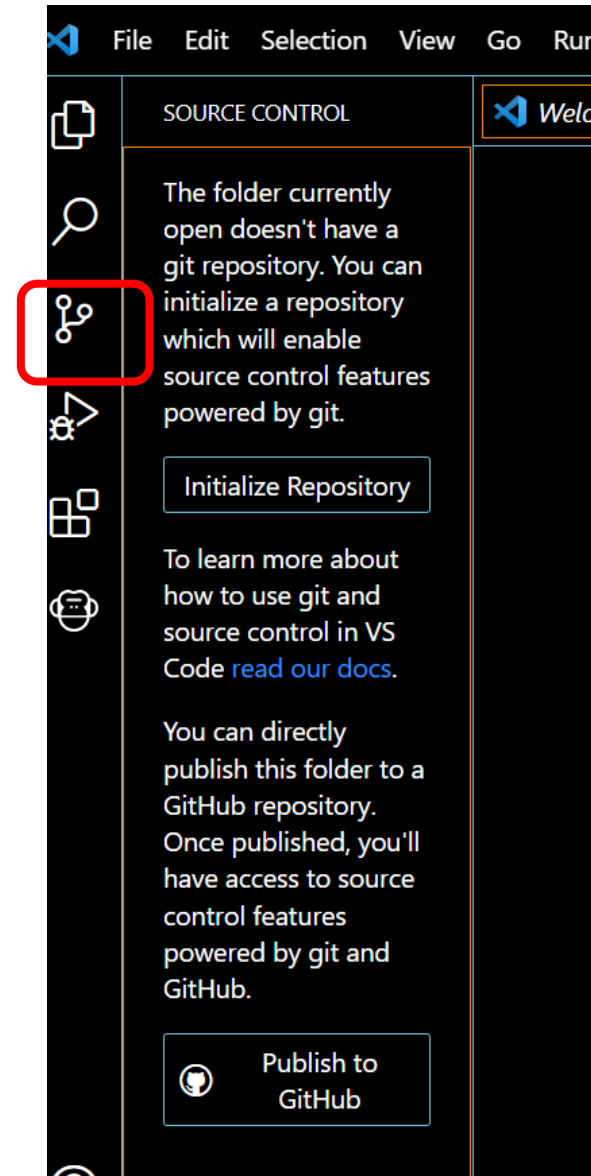




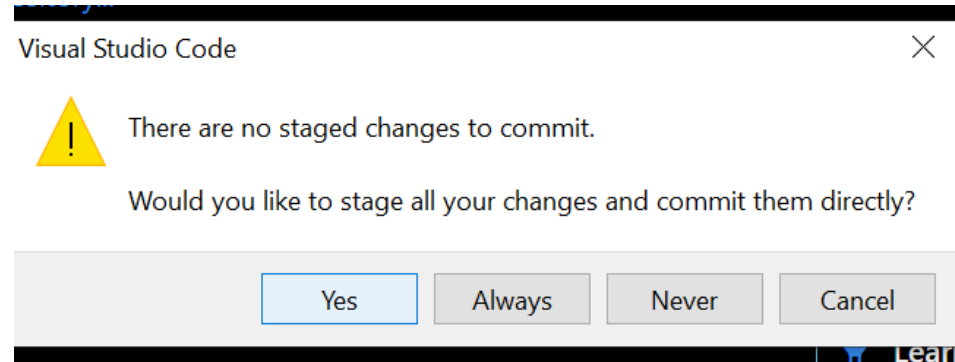
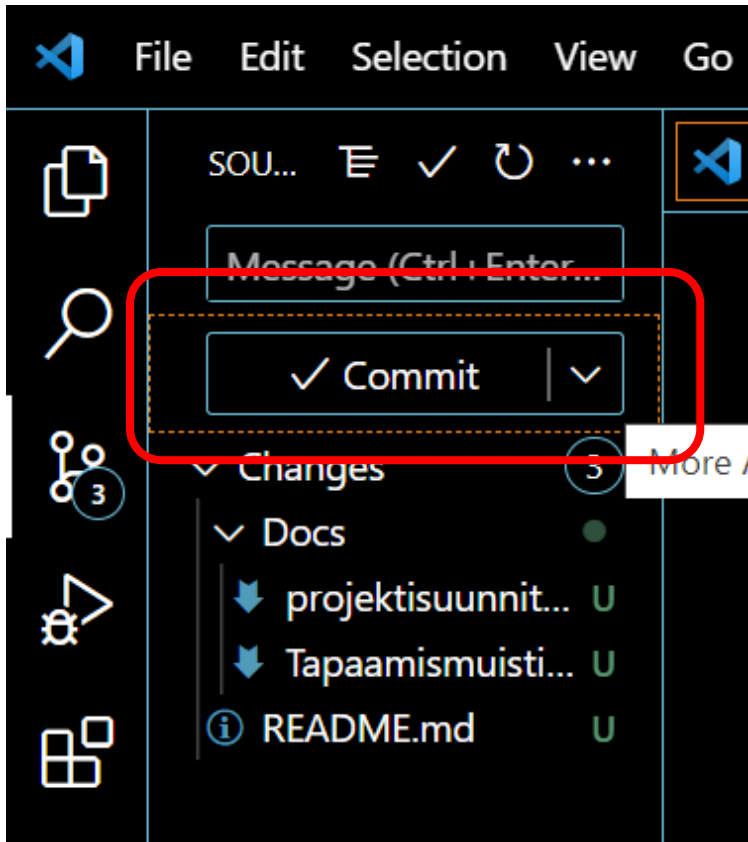
# Gitin käyttö projektissa

# Resurssin hallinnassa olevan kansion vieminen Githubiin

- Avaa VS code
- Avaa kansio, jossa projekti on
- Lataa Git, jos sitä ei ole asennettuna koneelle  
<https://git-scm.com/download/win>
- Alusta Repo > Initialize Repository
- 

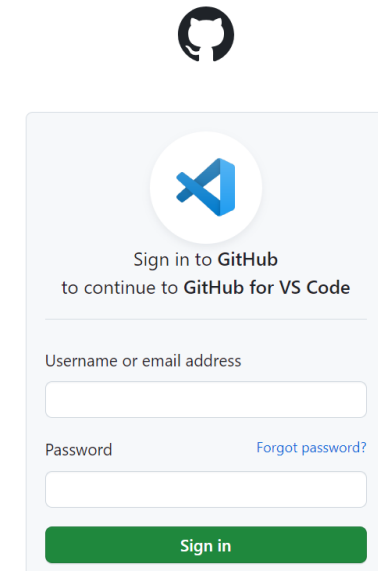
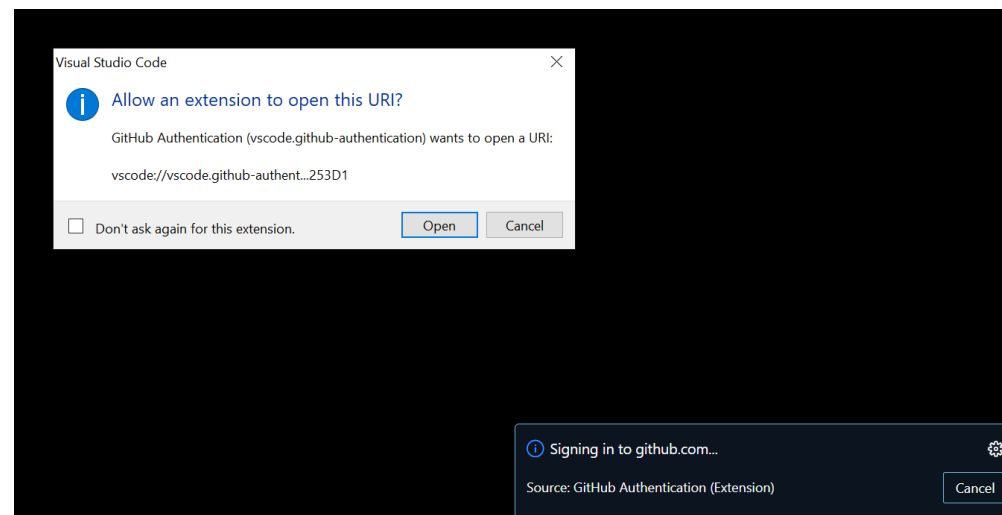
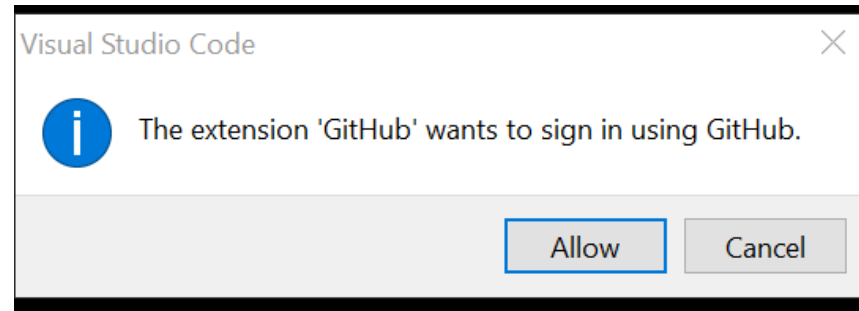
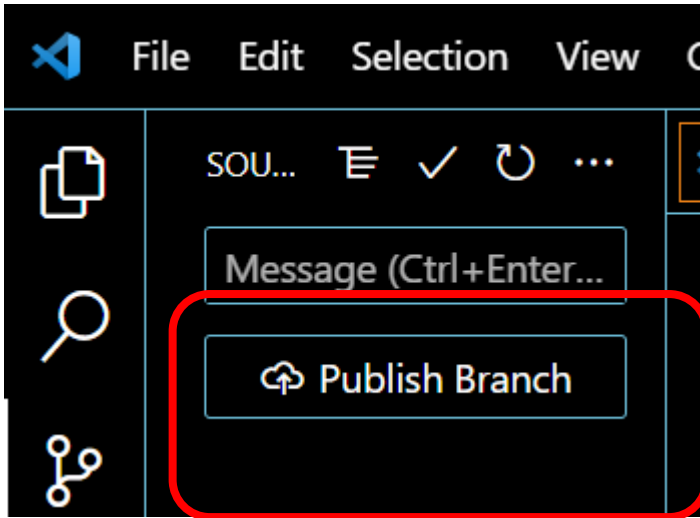


# Kommitoi muutokset

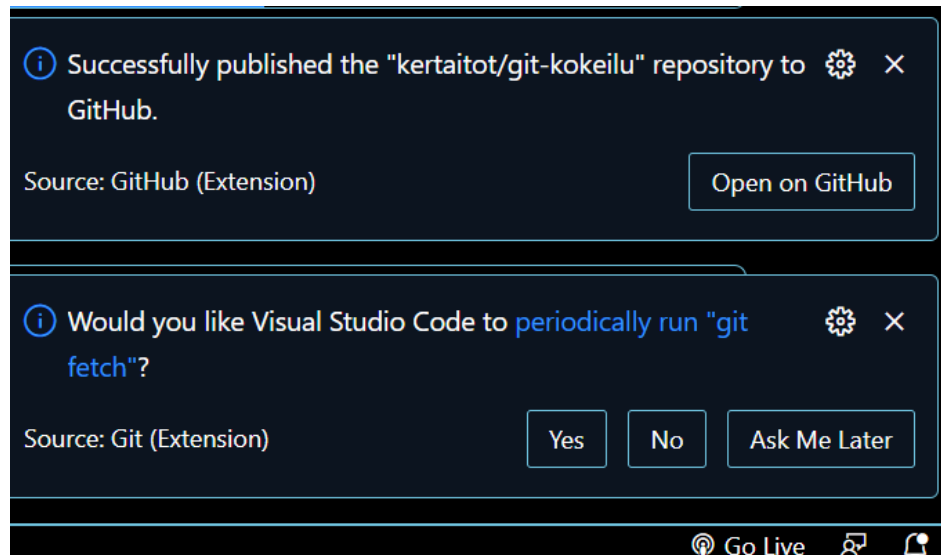
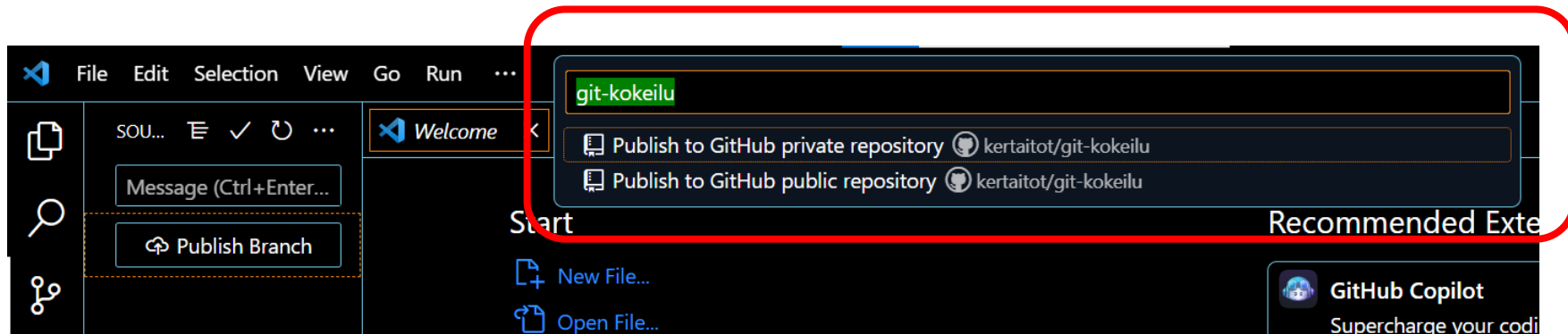


```
Visual Studio Code
Welcome
COMMIT_EDITMSG
.git > COMMIT_EDITMSG
1 first commit
2 # Please enter the commit message for your
3 # with '#' will be ignored, and an empty mes
4 #
5 # On branch main
6 #
7 # Initial commit
8 #
9 # Changes to be committed:
10 #   new file:   Docs/Tapaamismuistiot.md
11 #   new file:   Docs/projektisuunnitelma.md
12 #   new file:   README.md
13 #
14
```

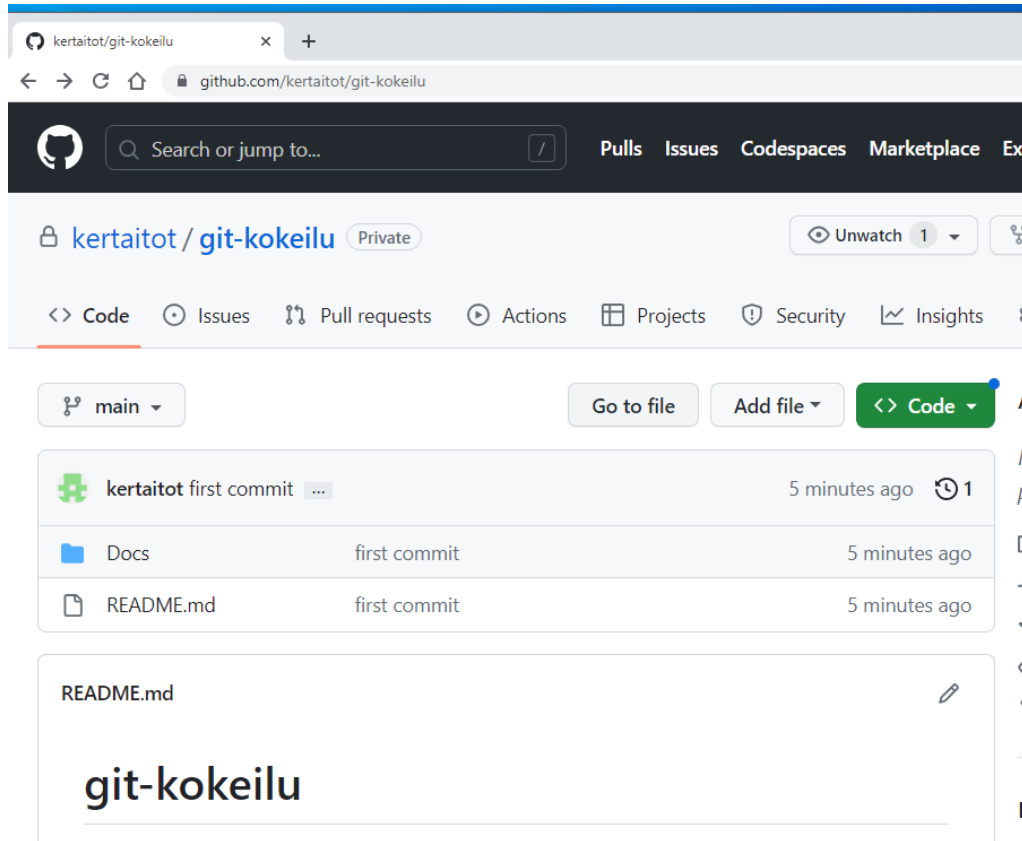
# Julkaise



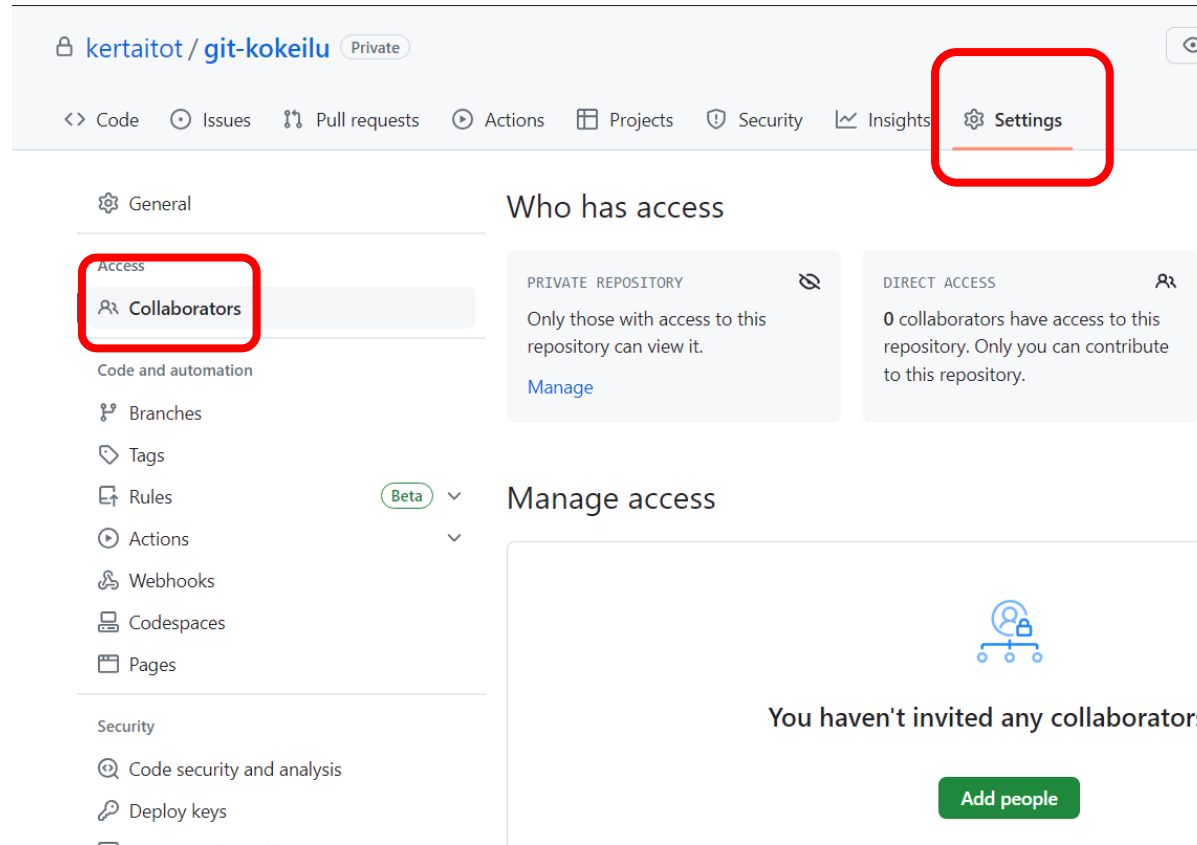
# Valitse julkinen tai yksityinen



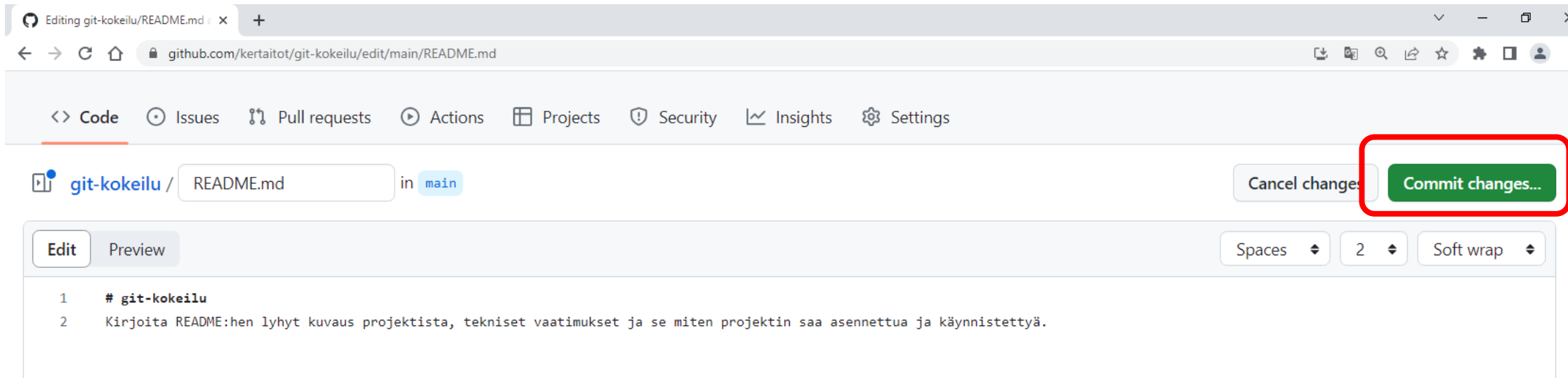
# Avaa Github-sivu



# Lisää tiimin jäsenet s-postilla tai github-käyttäjänimellä



# Muutoksen tekeminen GitHubissa





# Muutoksen tekeminen GitHubissa

- Viedäänkö muutokset suoraan vai
- Luodaanko uusi haara (branch) ja
- Pyydetäänkö vahvistusta (pull request) muutokselle
- Muista nimi kommitille
- Lopuksi: Commit Changes

Commit changes

Commit message

Update README.md

Extended description

Add an optional extended description..

☒ Commit directly to the `main` branch

☐ Create a **new branch** for this commit and start a pull request

[Learn more about pull requests](#)


Cancel

Commit changes

# Pyydä vahvistusta

## Open a pull request

The change you just made was written to a new branch named `uusi`. Create a pull request below to propose these changes.



base: main ← compare: uusi ✓ **Able to merge.** These branches can be automatically merged.

Update README.md

Write

Preview

H B I ≡ <> 🔗 ≡ ≡ ≡ @ ↻ ↺

Leave a comment

On hyvä tapa kommentoida muutosta

Attach files by dragging & dropping, selecting or pasting them.

Create pull request ▾

# Tuo muutokset main-haaraan

## Update README.md #1

Open kertaitot wants to merge 1 commit into `main` from `uus1`

Conversation 0 Commits 1 Checks 0 Files changed 1

kertaitot commented now

No description provided.

Update README.md Verified ffd7f08

Add more commits by pushing to the `uus1` branch on `kertaitot/git-kokeilu`.

**Require approval from specific reviewers before merging**  
[Branch protection rules](#) ensure specific people approve pull requests before they're merged. Add rule ×

**Continuous integration has not been set up**  
[Set up CI](#) to automatically build and test your code.

**This branch has no conflicts with the base branch**  
Merging can be performed automatically.

Merge pull request You can also [open this in GitHub Desktop](#) or view [command line instructions](#).

Open kertaitot wants to merge 1 commit into `main` from `uus1`

Conversation 0 Commits 1 Checks 0 Files changed 1

kertaitot commented 1 minute ago

No description provided.

Update README.md Verified ffd7f08

Add more commits by pushing to the `uus1` branch on `kertaitot/git-kokeilu`.

Merge pull request #1 from kertaitot/uus1

Update README.md

This commit will be authored by 114562554+kertaitot@users.noreply.github.com

Confirm merge Cancel

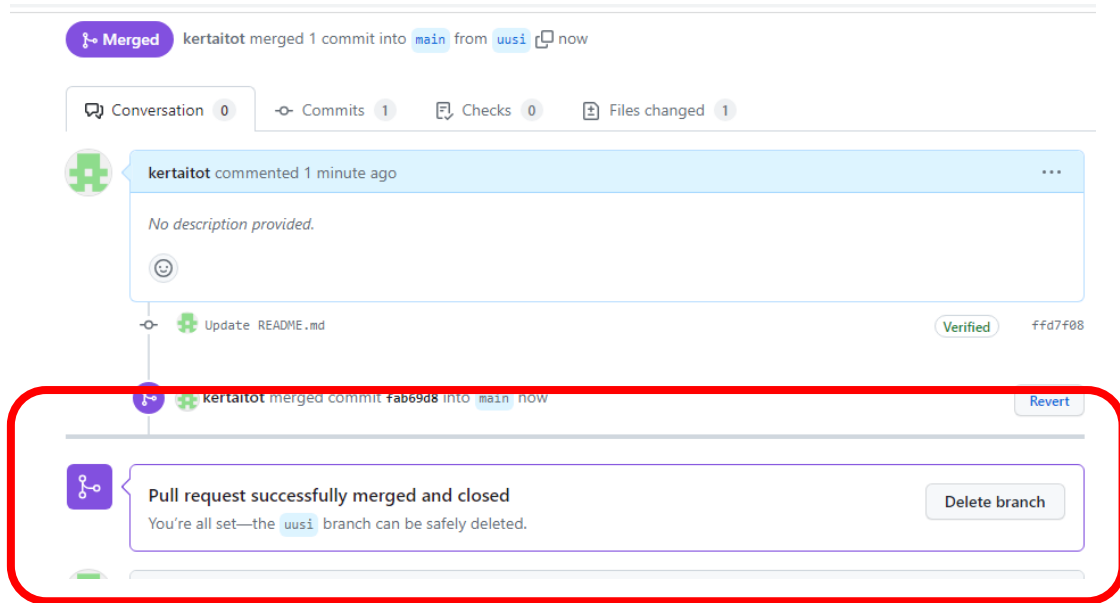
Write Preview

Leave a comment

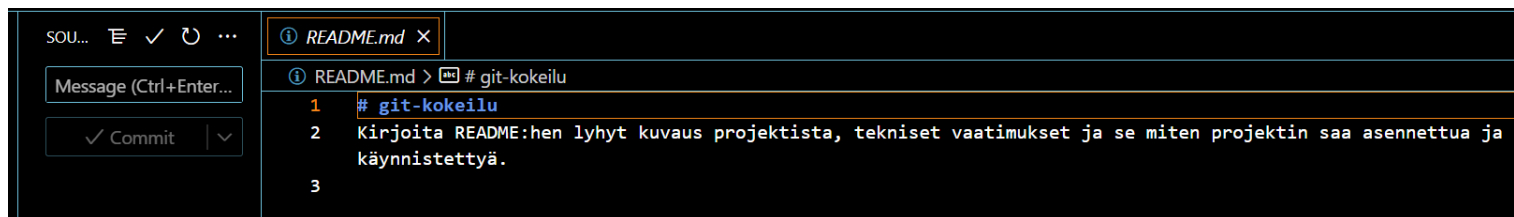
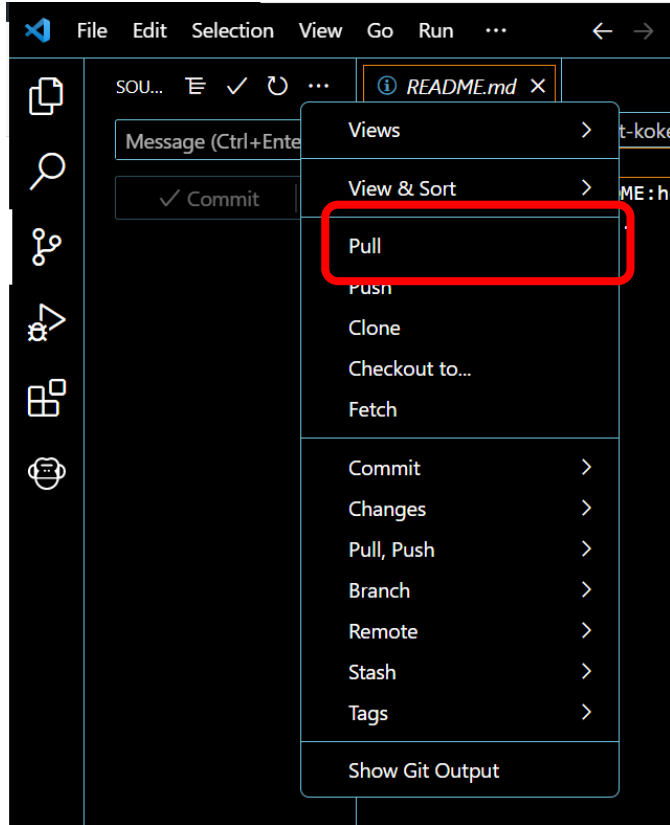
Attach files by dragging & dropping, selecting or pasting them.

Close pull request Comment

# Poista halutessasi luomasi haara (branch)



# Tuo muutokset



# Tarkista status

- Git status

```
MINGW64:/c/Users/kerttuli.ratilainen/OneDrive - Taitotalo/Documents/git-kokeilu
kerttuli.ratilainen@K13925 MINGW64 ~/OneDrive - Taitotalo/Documents/git-kokeilu
(main)
$ git status
On branch main
Your branch is up to date with 'origin/main'.

nothing to commit, working tree clean
kerttuli.ratilainen@K13925 MINGW64 ~/OneDrive - Taitotalo/Documents/git-kokeilu
(main)
$
```

# Poista git repo

- `rm -fr .git`  
> fatal: not a git repository (or any of the parent directories): .git

```
MINGW64:/c/Users/kerttuli.ratilainen/OneDrive - Taitotalo/Documents/git-kokeilu

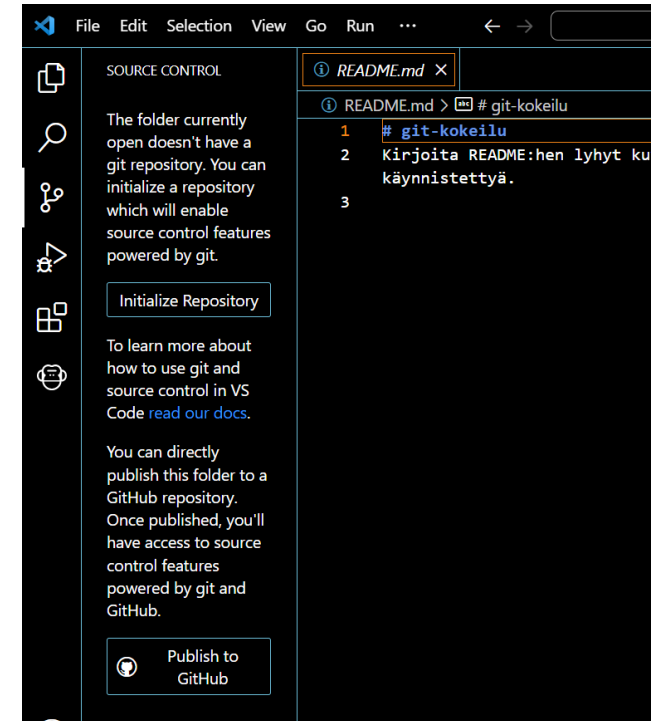
kerttuli.ratilainen@K13925 MINGW64 ~/OneDrive - Taitotalo/Documents/git-kokeilu
(main)
$ git status
On branch main
Your branch is up to date with 'origin/main'.

nothing to commit, working tree clean

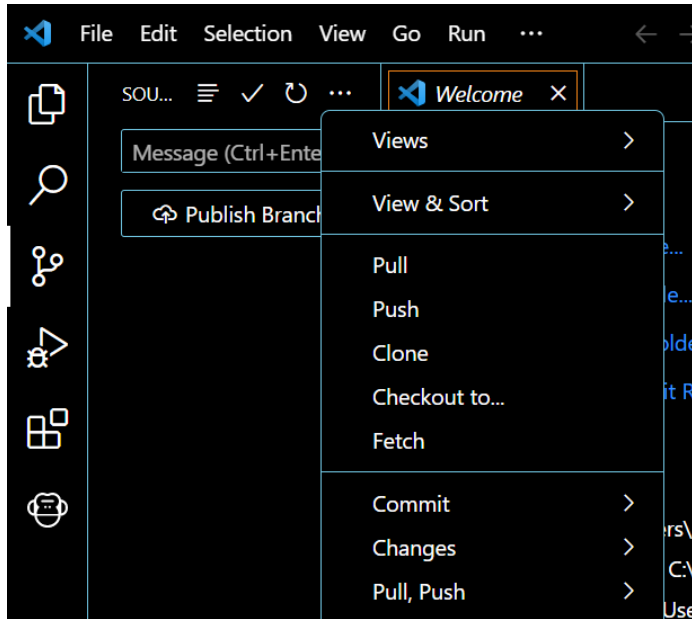
kerttuli.ratilainen@K13925 MINGW64 ~/OneDrive - Taitotalo/Documents/git-kokeilu
(main)
$ rm -fr .git

kerttuli.ratilainen@K13925 MINGW64 ~/OneDrive - Taitotalo/Documents/git-kokeilu
$ git status
fatal: not a git repository (or any of the parent directories): .git
```

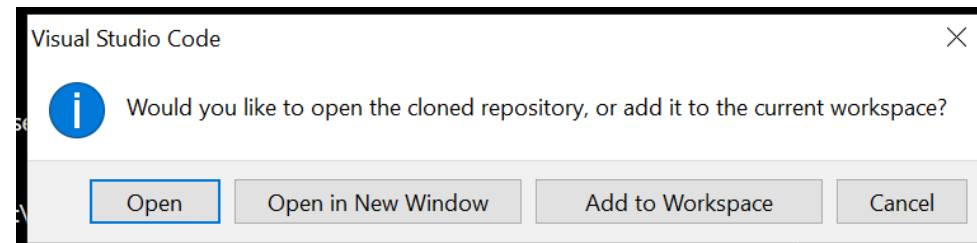
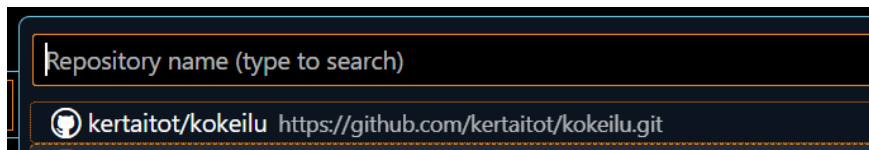
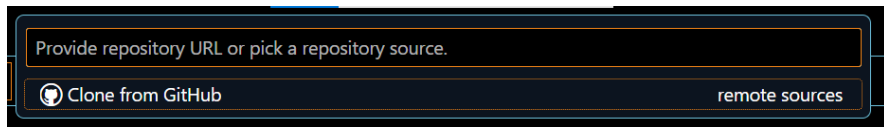
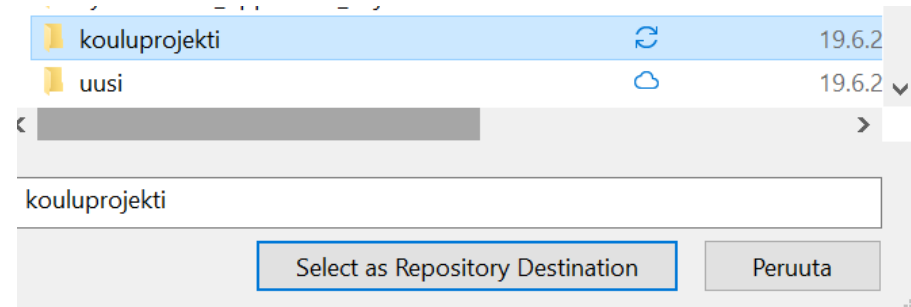
Git-repon voi alustaa uudelleen



# Githubissa olevan repon tuonti tyhjään kansioon resurssin hallinnassa

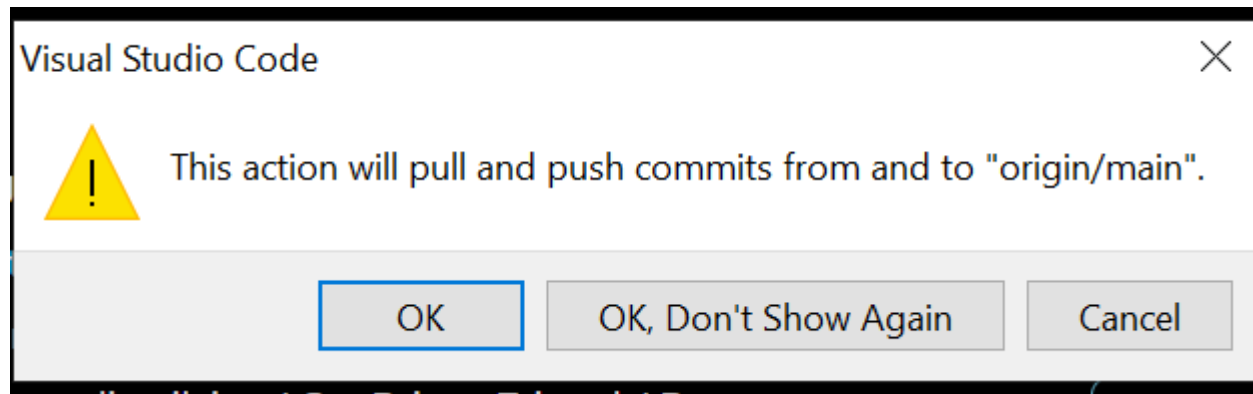
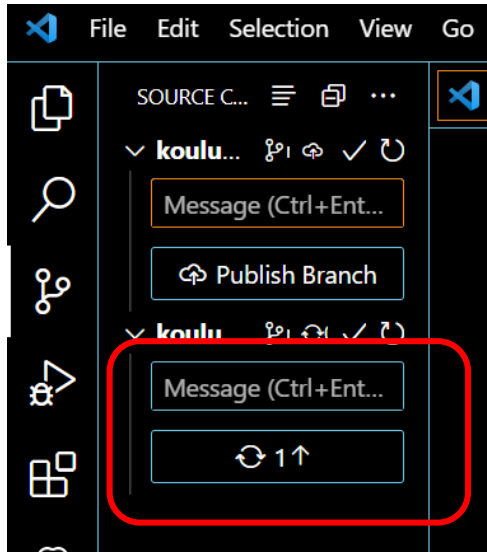


- Valitse resurssinhallinnasta kansio, johon haluat kloonata





# Tee muutoksia repoon VS codessa ja vie muutokset Githubiin

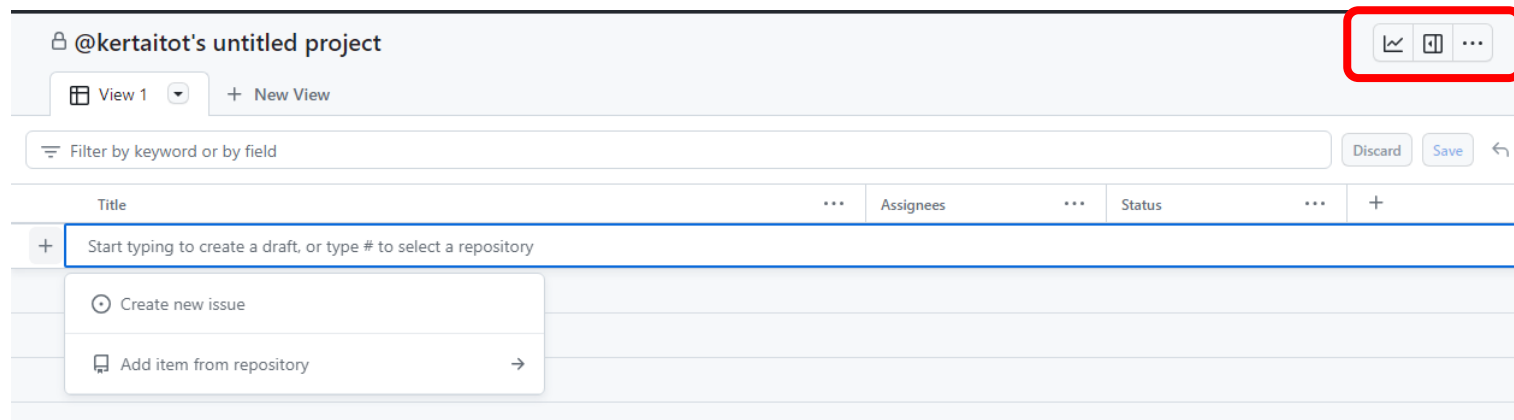
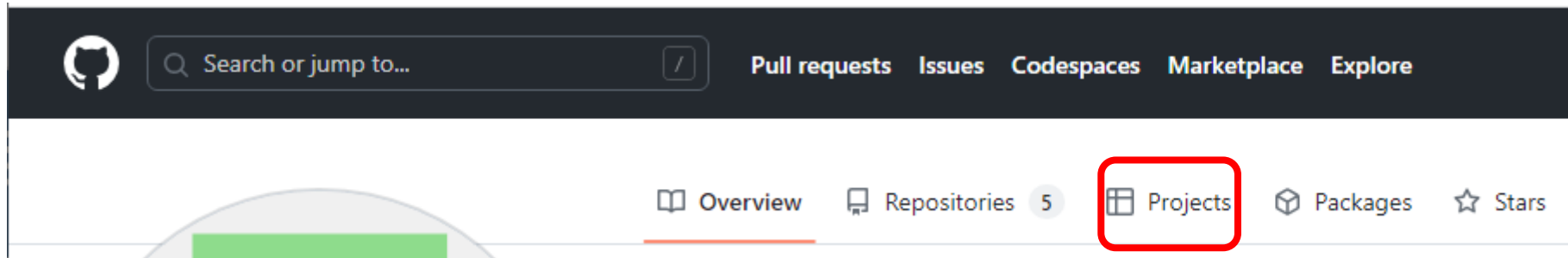




# Projects

# Projects-projektin hallinta

- Projektin hallintatyökalu, jossa mahdollista luoda ja ylläpitää tehtävälustausta, kanbantaulua ja tiekarttaa



# Listaus (Table)

- Listaukseen (table) voi tuoda Reposta issues ja pull requestejä
- Listauksessa tehtävän statusta voi muokata

@kertaitot's kouluprojektin projekti

Listaus Kanban Tiekartta + New View

Filter by keyword or by field Discard Save

	Title	Assignees	Status	Labels
1	toinen tehtävä #4	kertaitot	In Progress	
2	testaus #1	kertaitot	In Progress	
3	neljäs tehtävä #3		In Progress	
4	tapaamismuistio 19.6.2023		Done	
5	<a href="https://github.com/kertaitot/kouluprojekti/blob/main/suunnitelma.md">https://github.com/kertaitot/kouluprojekti/blob/main/suunnitelma.md</a> #5	kertaitot	Done	
6	kolmas tehtävä #2	kertaitot	Done	

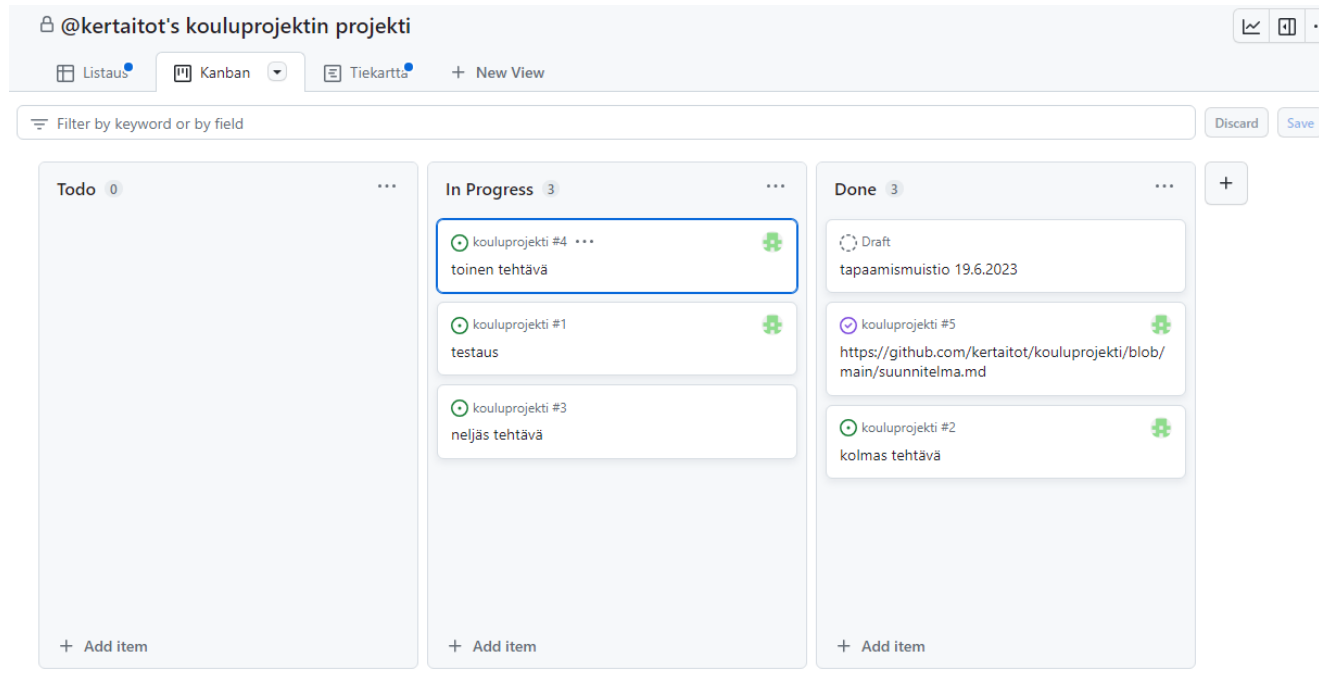
+ You can use Control + Space to add an item

Context menu options:

- + New field
- Visible fields
  - ☒ Title
  - ☒ Assignees
  - ☒ Status
  - ☒ Labels
- Hidden fields
  - ☐ Linked pull requests
  - ☐ Reviewers
  - ☐ Repository
  - ☐ Milestone
  - ☐ testtaus

# Kanban-taulu (Board)

- Kanbaniin (board) voi lisätä linkin muistakin repoista
- Kanban-taulussa voi lisätä ja poistaa sarakkeita, liikuttaa tehtäviä sarakkeista toiseen, nimetä vastuuhenkilön



# Tiekartta (Roadmap)

- Eri tehtävät sijoittuvat aikajajalle

