



# Indian Premier League

[Home](#)[IPL Overview](#)[Team Profile](#)[Player Profile](#)

The Indian Premier League (IPL) is a professional Twenty20 cricket league in India, widely regarded as one of the most popular and financially successful cricket leagues globally. Here is an overview about IPL:

**History:** The Indian Premier League (IPL) was established in 2008 by the Board of Control for Cricket in India (BCCI), inspired by successful sports leagues like the English Premier League and NBA. Its inception marked a significant shift in cricket's commercial and entertainment aspects, quickly becoming a major event in the cricket calendar.

**Format:** The IPL follows a Twenty20 format, where each team plays a 20-over match. The league is franchise-based, with teams privately owned and representing major Indian cities or regions. The tournament consists of a league stage in a round-robin format, followed by playoffs including Qualifiers, an Eliminator, and a Final to determine the champion.

**Players:** The league features a mix of top international players and emerging domestic talent, all acquired through an annual auction system. Iconic players like Virat Kohli, MS Dhoni, and Rohit Sharma have been central figures, while the IPL also serves as a platform for young players to showcase their skills on a global stage.

**Season:** Held annually between March and May, the IPL has become a highly anticipated event, attracting millions of viewers worldwide. Teams like the Mumbai Indians have enjoyed significant success, winning multiple titles. The league's influence extends beyond entertainment, impacting cricketing trends and shaping the careers of many players.



Total Seasons

17

# IPL Overview

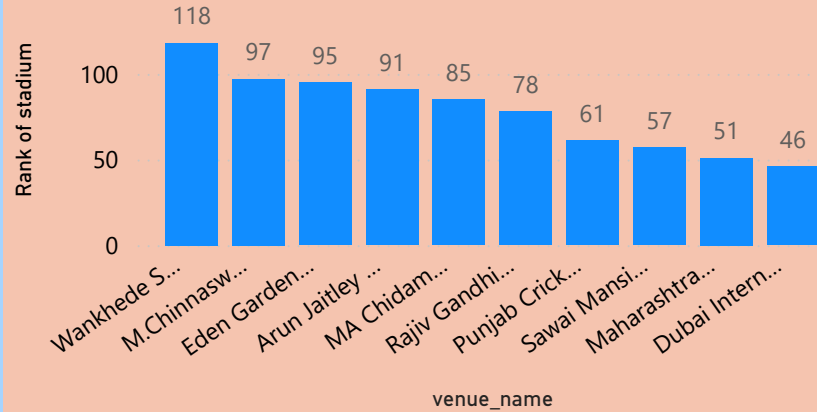
Total Teams Participated

16

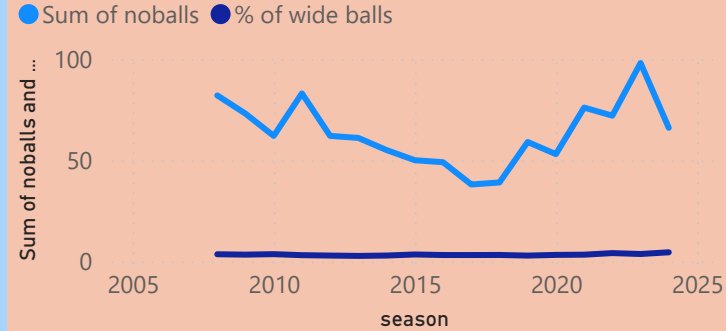
Total Matches Played

1.106K

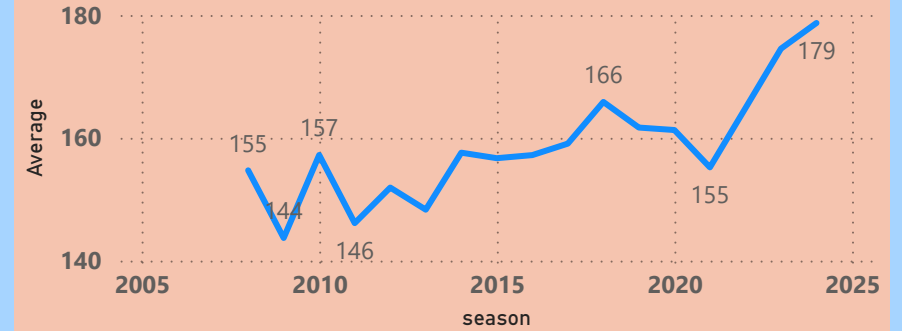
## Top 10 most used stadiums



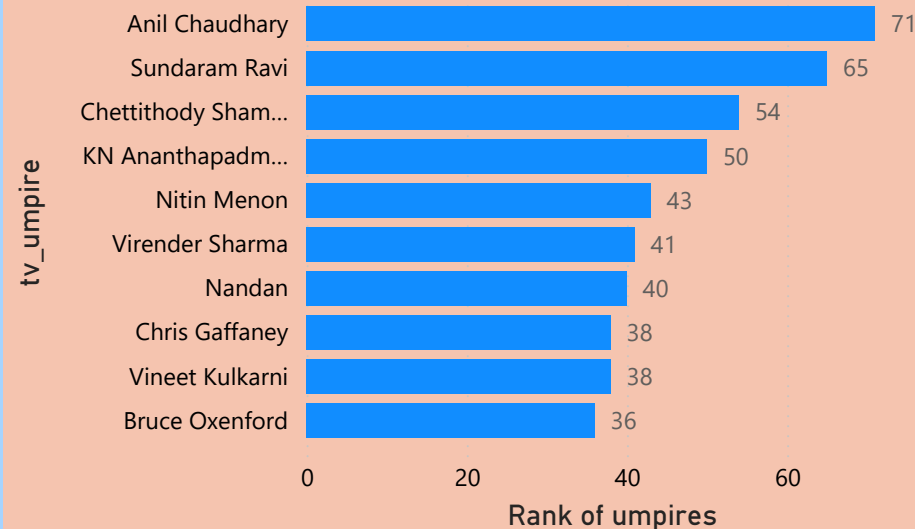
## Sum of noballs and % of wide balls by season



## Average Runs Per Match Season Wise



## Rank of umpires by tv\_umpire



season	Qualyfung Team 1	Qualyfung Team 2	Qualyfung Team 3	Qualyfung Team 4
2008	Rajasthan Royals	Kings XI Punjab	Chennai Super Kings	Delhi Capitals
2009	Delhi Capitals	Chennai Super Kings	Royal Challengers Bangalore	Deccan Chargers
2010	Mumbai Indians	Deccan Chargers	Chennai Super Kings	Royal Challengers Bangalore
2011	Royal Challengers Bangalore	Chennai Super Kings	Mumbai Indians	Kolkata Knight Riders
2012	Delhi Capitals	Kolkata Knight Riders	Mumbai Indians	Chennai Super Kings
2013	Chennai Super Kings	Mumbai Indians	Rajasthan Royals	Sunrisers Hyderabad
2014	Kings XI Punjab	Kolkata Knight Riders	Chennai Super Kings	Mumbai Indians
2015	Chennai Super Kings	Mumbai Indians	Royal Challengers Bangalore	Rajasthan Royals
2016	Gujarat Lions	Royal Challengers Bangalore	Sunrisers Hyderabad	Kolkata Knight Riders
2017	Mumbai Indians	Rising Pune Supergiant	Sunrisers Hyderabad	Kolkata Knight Riders
2018	Sunrisers Hyderabad	Chennai Super Kings	Kolkata Knight Riders	Rajasthan Royals
2019	Mumbai Indians	Chennai Super Kings	Delhi Capitals	Sunrisers Hyderabad
2020	Mumbai Indians	Delhi Capitals	Sunrisers Hyderabad	Royal Challengers Bangalore
2021	Delhi Capitals	Chennai Super Kings	Royal Challengers Bangalore	Kolkata Knight Riders
2022	Gujarat Titans	Rajasthan Royals	Lucknow Super Giants	Royal Challengers Bangalore
2023	Gujarat Titans	Chennai Super Kings	Lucknow Super Giants	Mumbai Indians

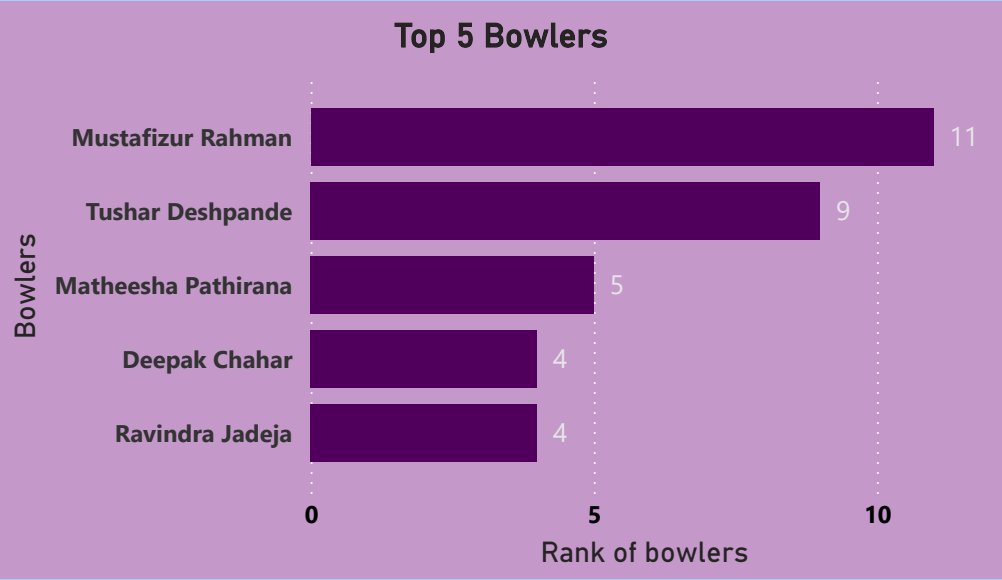
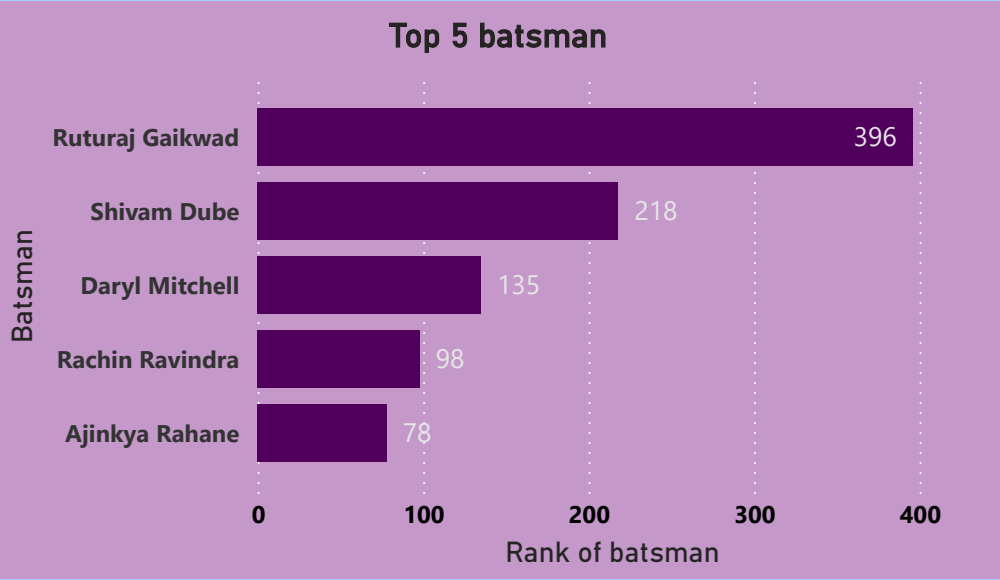


# Team Profile

- CSK
- DC
- GL
- GT
- KKR
- Kochi
- KXIP
- LSG
- MI
- PWI
- RCB
- RPS
- RR
- SRH

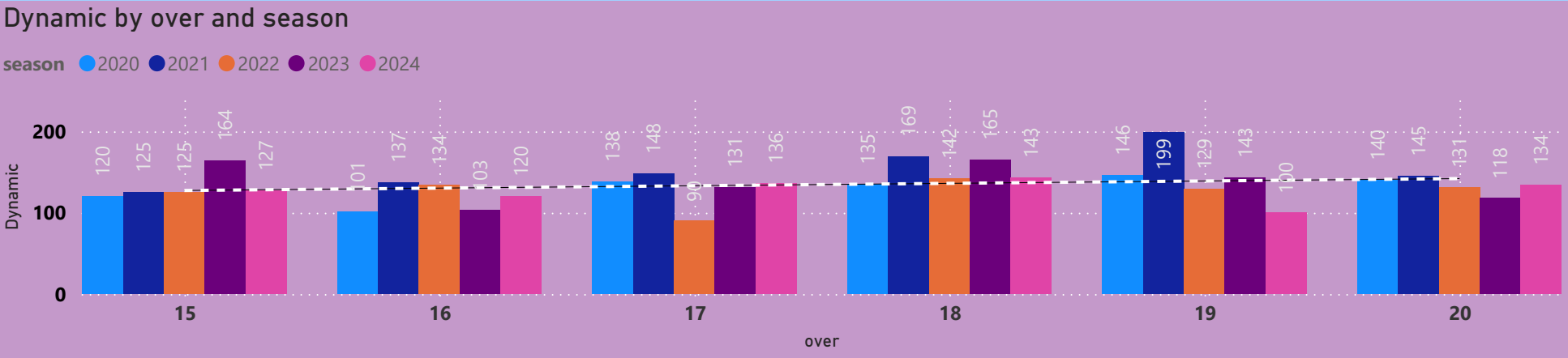
venue_name	Venue Count	Winning Ground	Winning %
MA Chidambaram Stadium, Chepauk, Chennai	70	50	71.43
Maharashtra Cricket Association Stadium, Pune	6	5	83.33
Wankhede Stadium, Mumbai	11	5	45.45
Dubai International Cricket Stadium	8	4	50.00
JSCA International Stadium Complex, Ranchi	5	3	60.00
Sheikh Zayed Stadium, Abu Dhabi	5	3	60.00
Total	131	84	64.12

Seasons	Team Name	Matches Played	Matches Won	Matches Lost	Final Result	Net Run Rate
2008	Chennai Super Kings	14	8	6	0	-0.19
2009	Chennai Super Kings	14	8	5	1	0.95
2010	Chennai Super Kings	14	7	7	0	0.27
2011	Chennai Super Kings	14	9	5	0	0.44
2012	Chennai Super Kings	16	8	7	1	0.10
2013	Chennai Super Kings	16	11	5	0	0.53
2014	Chennai Super Kings	14	9	5	0	0.39



Years

2024



Wicket

Boundaries

Runs

over

15

20

Season

2020

2024



# Player Profile

Bowler's Name

Ankit Rajpoot

Batsman's Name

AB de Villiers


Season

2016

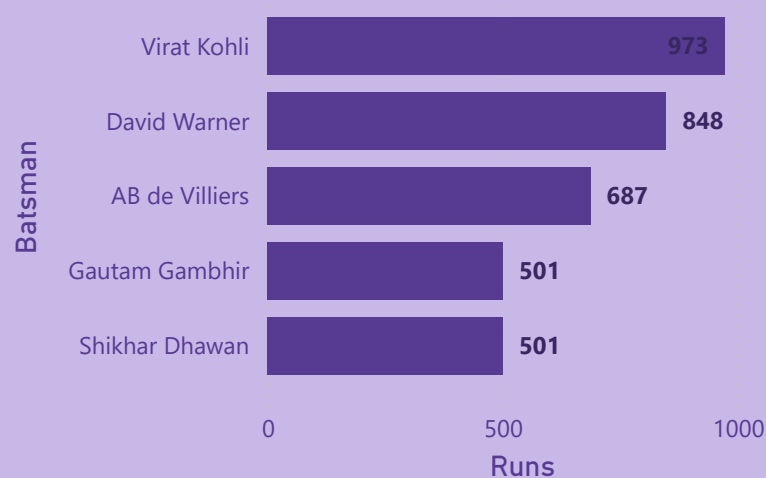
## Batsman v/s Bowler Face-Off

Season	Batsman	Bowler	Total Balls	Total Runs	Total Wickets Taken	Total Boundaries Hit	Strike Rate	Economy
2016	AB de Villiers	Ankit Rajpoot	8	17	0	3	212.50	12.75

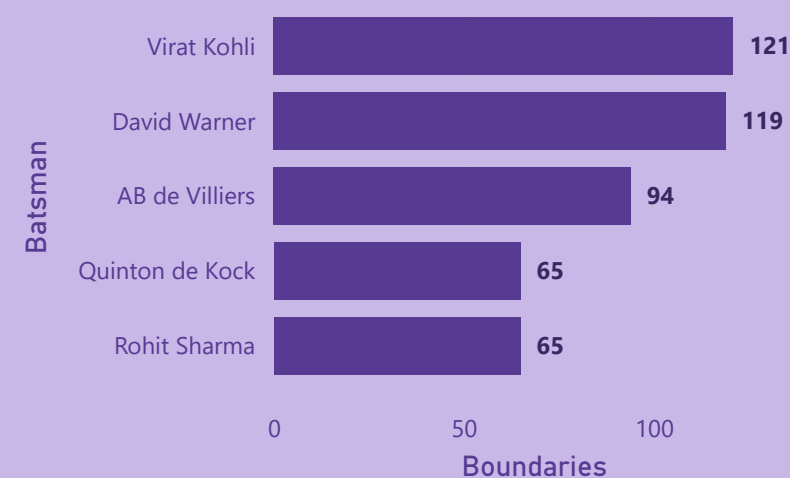
## Top 5 Bowlers



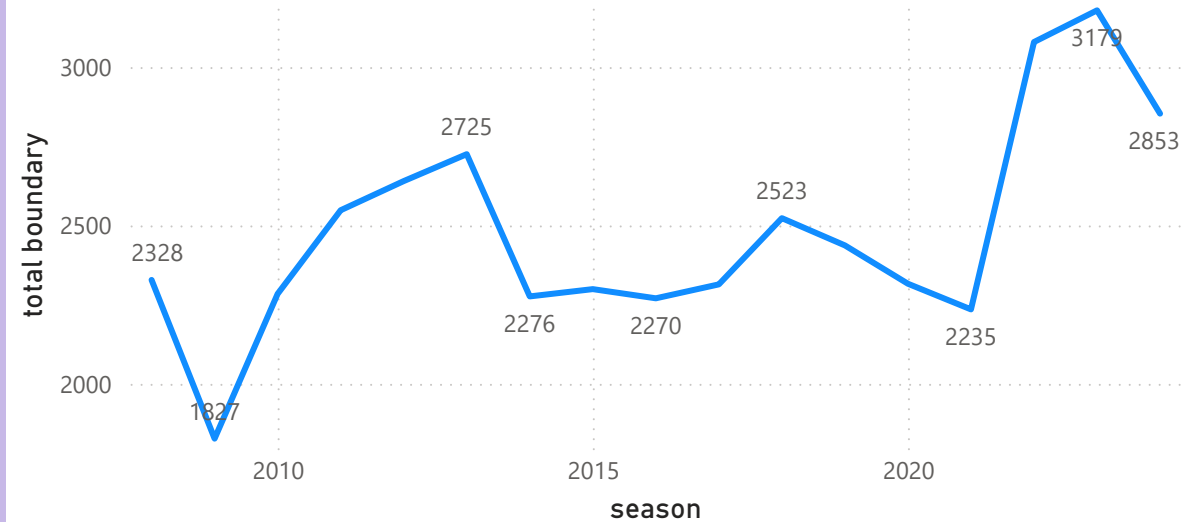
## Top 5 Batsman



## Top 5 Hitters



total boundary by season



Count of runs by runs

