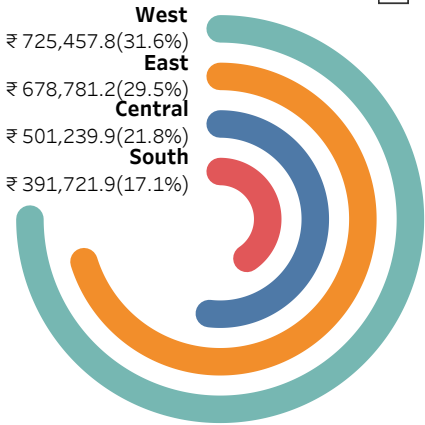
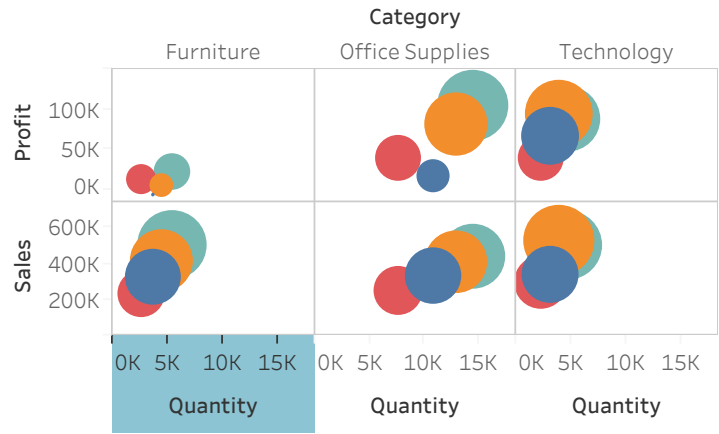


Total Sales in each region



- ✓ Central
- ✓ East
- ✓ South
- ✓ West

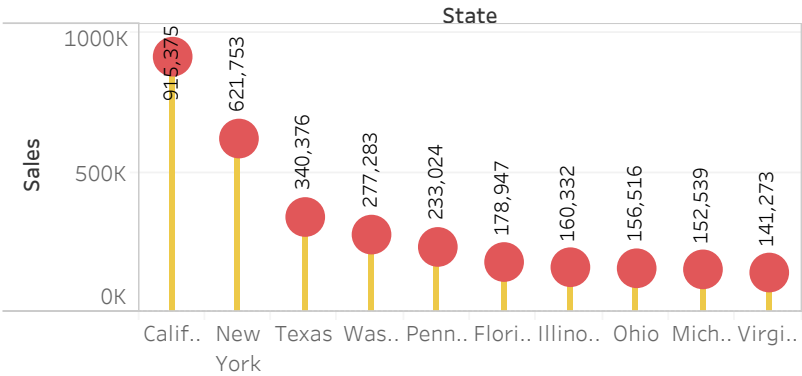
Region wise understanding of sales,profit and quantity for different categories



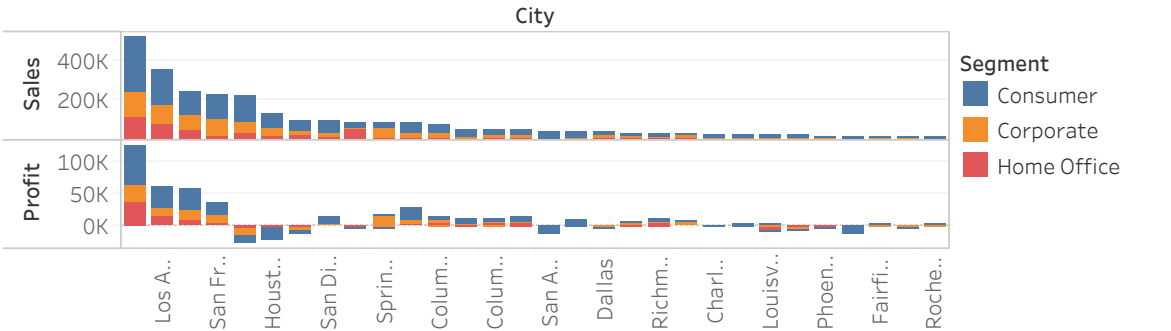
Understandig which product is profitable and non-profitable across different regions

		Region			
Category	Sub-Catego..	Central	East	South	West
Furniture	Bookcases	✗	✗	✓	✗
	Chairs	✓	✓	✓	✓
	Furnishings	✗	✗	✓	✓
	Tables	✗	✗	✗	✓
Office Supplies	Appliances	✗	✓	✓	✓
	Art	✓	✓	✓	✓
	Binders	✗	✓	✓	✓
	Envelopes	✓	✓	✓	✓
	Fasteners	✓	✓	✓	✓
	Labels	✓	✓	✓	✓
	Paper	✓	✓	✓	✓
	Storage Supplies	✓	✓	✓	✓
	Supplies	✗	✗	✓	✓
	Accessories	✓	✓	✓	✓
Technology	Copiers	✓	✓	✓	✓
	Machines	✗	✓	✗	✗
	Phones	✓	✓	✓	✓

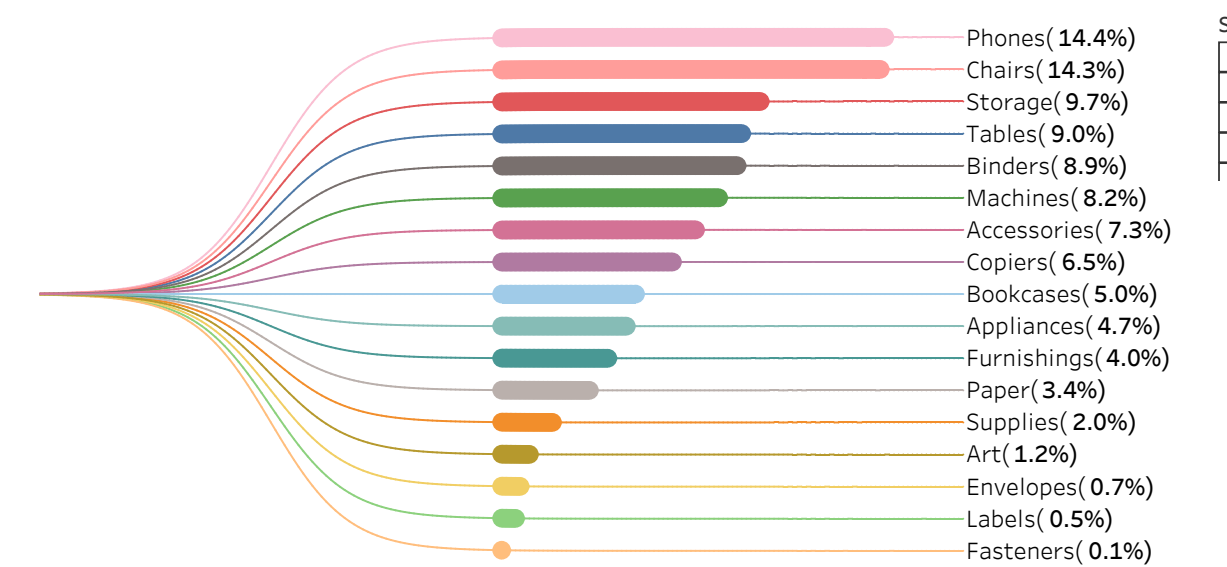
Top 10 states with the maximum sales in US



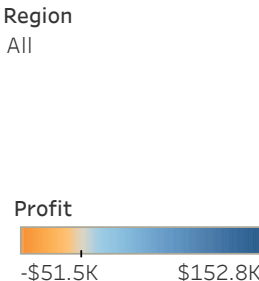
Segment wise distinction between profit and sales across top 30 cities



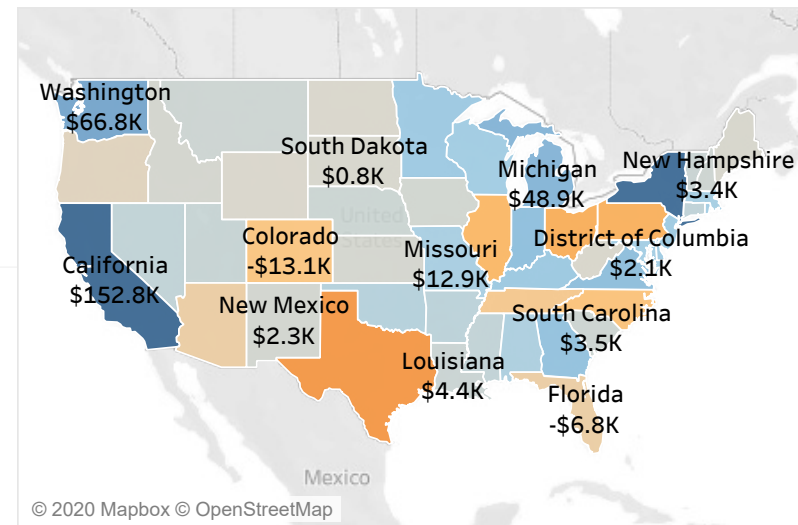
Total sales and %age distribution of all sub categories across all the states of US



- Sub-Category
- ✓ Accessories
 - ✓ Appliances
 - ✓ Art
 - ✓ Binders
 - ✓ Bookcases



Profit distribution across different states of US



Sales and profit comparison across different sub-categories

