

Credit Card Transaction Report

Q4

Q3

Q2

Q1

Week Start Date

All

F

M

Gold

Silver

Blue

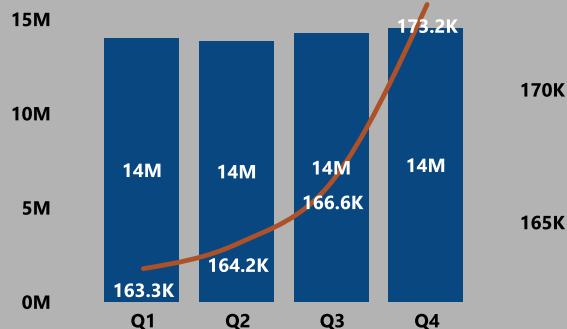
Platinum

Medium

High

Low

Revenue VS Transaction count by QTR



Total Revenue

56.5M

Total Interest

8.0M

Transaction Amount

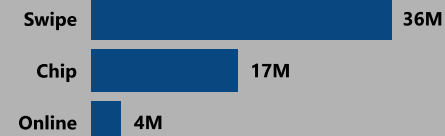
45.5M

Transaction count

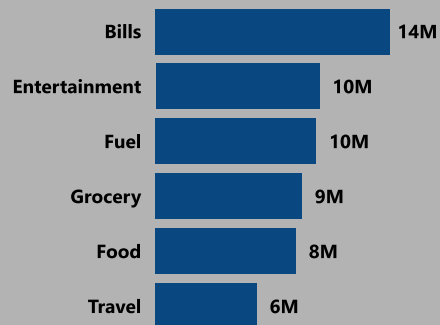
667K

Card_Category	Sum of Revenue	Sum of Total_Trans_Amt	Sum of Interest_Earned
Blue	47188612	37840749	66,14,172.62
Silver	5659109	4647596	8,21,922.98
Gold	2533682	2091362	3,84,755.16
Platinum	1135608	953314	1,61,629.05
Total	56517011	45533021	79,82,479.81

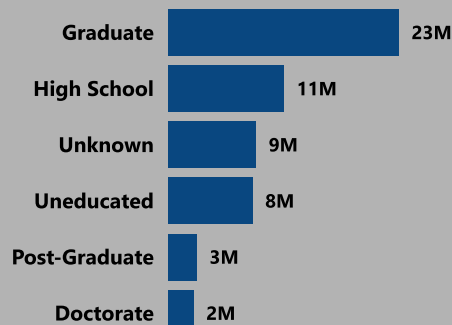
Revenue by Use Chip



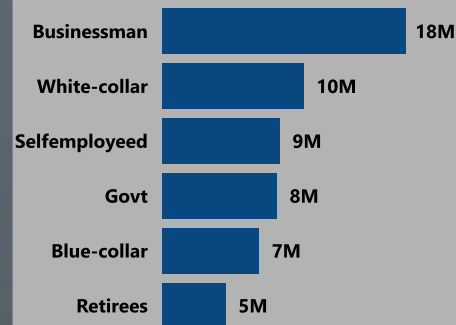
Revenue by Expenditure Type



Revenue by Education



Revenue by Customer Job



Revenue by Use Chip

