

BANK LOAN REPORT | SUMMARY



SUMMARY

OVERVIEW

DETAILS

Purpose

All

Grade

All

Verification Status

All

Total Loan Applications

38.6K

MTD

4.3K

MoM

6.9%

Total Funded Amount

\$435.8M

MTD

\$54.0M

MoM

13.0%

Total Amount Received

\$473.1M

MTD

\$58.1M

MoM

15.8%

Avg. Interest Rate

12.0%

MTD

12.4%

MoM

3.5%

Avg. DTI

13.3%

MTD

13.7%

MoM

2.7%

Good Loan Issued



Good Loan Applications

33.2K

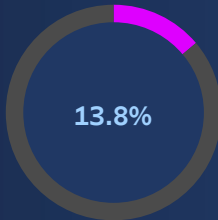
Good Loan Amount Received

₹ 435.8M

Good Loan Funded Amount

\$370.2M

Bad Loan Issued



Bad Loan Applications

5.3K

Bad Loan Amount Received

\$37.3M

Bad Loan Funded Amount

\$65.5M

Loan Status

Loan Status	Total_Loan_Applications	Total Amount Received	Total Funded Amount	MTD Total Funded Amo..	MTD Total Amount Rece..	Avg Int Rate	Avg. Dti
Charged Off	5,333	\$37.3M	\$65.5M	\$8.7M	\$5.3M	13.88%	14.0%
Current	1,098	\$24.2M	\$18.9M	\$3.9M	\$4.9M	15.10%	14.7%
Fully Paid	32,145	\$411.6M	\$351.4M	\$41.3M	\$47.8M	11.64%	13.2%
Grand Total	38,576	\$473.1M	\$435.8M	\$54.0M	\$58.1M	12.05%	13.3%

BANK LOAN REPORT | OVERVIEW



Total Loan Applications

38.6K

MTD

4.3K

MoM

6.9%

Total Funded Amount

\$435.8M

MTD

\$54.0M

MoM

13.0%

Total Amount Received

\$473.1M

MTD

\$58.1M

MoM

15.8%

Avg. Interest Rate

12.0%

MTD

12.4%

MoM

3.5%

Avg. DTI

13.3%

MTD

13.7%

MoM

2.7%

SUMMARY

OVERVIEW

DETAILS

Select Measure

Total Amount Received

Purpose

All


Grade

All

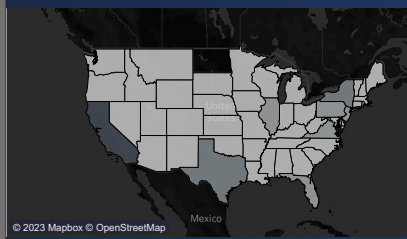
Verification Status

All

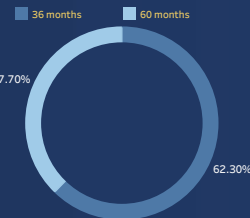
Total Amount Received by Month



Total Amount Received by State



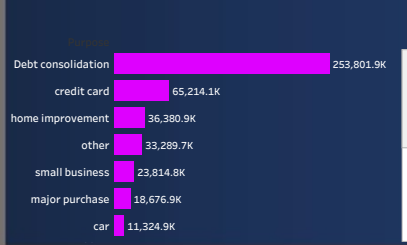
Total Amount Received by Term



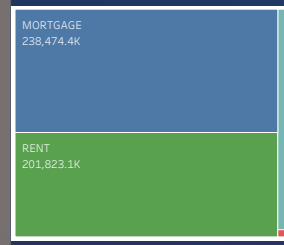
Total Amount Received by Emp Length



Total Amount Received by Purpose



Total Amount Received by Ownership



BANK LOAN REPORT | OVERVIEW



Total Loan Applications

38.6K

MTD

4.3K

MoM

6.9%

Total Funded Amount

\$435.8M

MTD

\$54.0M

MoM

13.0%

Total Amount Received

\$473.1M

MTD

\$58.1M

MoM

15.8%

Avg. Interest Rate

12.0%

MTD

12.4%

MoM

3.5%

Avg. DTI

13.3%

MTD

13.7%

MoM

2.7%

SUMMARY

OVERVIEW

DETAILS

Select Measure

Total Amount Received

Purpose

All

Grade

All

Verification Status

All

Id	Purpose	Home Owner..	Grade	Sub Grade	Issue Date	Loan Amount	Int Rate	Installment	Total Payment
54734	Debt consolidation	RENT	B	B4	8/9/2021	25,000	0	829	29,330
55742	credit card	RENT	B	B5	5/8/2021	7,000	0	228	8,216
57245	Debt consolidation	OWN	C	C2	3/10/2021	1,200	0	41	1,458
57416	Debt consolidation	RENT	C	C3	11/9/2021	10,800	0	367	13,208
58915	Debt consolidation	RENT	B	B3	4/8/2021	7,500	0	162	5,844
59006	credit card	MORTGAGE	C	C5	9/9/2021	3,000	0	103	3,705
61390	credit card	MORTGAGE	A	A5	2/10/2021	4,000	0	125	4,452
61419	Debt consolidation	RENT	D	D2	2/10/2021	5,600	0	194	6,475
62102	Debt consolidation	RENT	B	B1	4/10/2021	3,200	0	103	3,414
65426	car	MORTGAGE	B	B1	8/9/2021	4,000	0	131	2,755
65640	home improvement	MORTGAGE	C	C2	5/8/2021	5,000	0	87	3,154
66431	Debt consolidation	RENT	B	B5	2/9/2021	2,525	0	84	3,028
66749	Debt consolidation	MORTGAGE	C	C4	12/8/2021	10,625	0	360	12,975
66943	Debt consolidation	RENT	B	B4	8/10/2021	2,800	0	62	3,144
66964	Debt consolidation	MORTGAGE	D	D3	6/8/2021	7,500	0	254	9,129
67503	Debt consolidation	MORTGAGE	A	A4	10/9/2021	10,000	0	316	11,280
68163	small business	MORTGAGE	A	A3	2/10/2021	3,000	0	93	3,342
68381	Debt consolidation	RENT	A	A5	3/8/2021	6,625	0	210	7,542
68817	major purchase	MORTGAGE	C	C1	3/8/2021	10,000	0	328	11,709